

Contents lists available at ScienceDirect

Physics Letters B

www.elsevier.com/locate/physletb



Observation of a multiplicity dependence in the p_T -differential charm baryon-to-meson ratios in proton-proton collisions at $\sqrt{s} = 13$ TeV



ALICE Collaboration *

ARTICLE INFO

Article history:
Received 16 December 2021
Received in revised form 21 February 2022
Accepted 17 March 2022
Available online 4 April 2022
Editor: M. Doser

ABSTRACT

The production of prompt D^0 , D_s^+ , and Λ_c^+ hadrons, and their ratios, D_s^+/D^0 and Λ_c^+/D^0 , are measured in proton–proton collisions at $\sqrt{s}=13$ TeV at midrapidity (|y|<0.5) with the ALICE detector at the LHC. The measurements are performed as a function of the charm-hadron transverse momentum (p_T) in intervals of charged-particle multiplicity, measured with two multiplicity estimators covering different pseudorapidity regions. While the strange to non-strange D_s^+/D^0 ratio indicates no significant multiplicity dependence, the baryon-to-meson p_T -differential Λ_c^+/D^0 ratio shows a multiplicity-dependent enhancement, with a significance of 5.3σ for $1 < p_T < 12$ GeV/c, comparing the highest multiplicity interval with respect to the lowest one. The measurements are compared with a theoretical model that explains the multiplicity dependence by a canonical treatment of quantum charges in the statistical hadronisation approach, and with predictions from event generators that implement colour reconnection mechanisms beyond the leading colour approximation to model the hadronisation process. The Λ_c^+/D^0 ratios as a function of p_T present a similar shape and magnitude as the Λ/K_0^S ratios in comparable multiplicity intervals, suggesting a potential common mechanism for light- and charmhadron formation, with analogous multiplicity dependence. The p_T -integrated ratios, extrapolated down to $p_T = 0$, do not show a significant dependence on multiplicity within the uncertainties.

© 2022 European Organization for Nuclear Research. Published by Elsevier B.V. This is an open access article under the CC BY license (http://creativecommons.org/licenses/by/4.0/). Funded by SCOAP³.

1. Introduction

Heavy-flavour hadrons are produced in high-energy particle collisions through the hadronisation of the corresponding heavyflavour quarks, which in turn typically originate from early hard scattering processes. The most common theoretical approach to describe this production is based on the quantum chromodynamics (QCD) factorisation theorem [1]. In this framework, the production of hadrons containing charm or beauty quarks is calculated as a convolution of three independent terms: the parton distribution functions of the incoming protons, the cross sections of the partonic scatterings producing the heavy quarks, and the fragmentation functions that parametrise the non-perturbative evolution of a heavy quark into a given species of heavy-flavour hadron. Calculations based on the factorisation approach rely on the assumption that fragmentation functions, which are typically measured in electron-positron (e⁺e⁻) or electron-proton (e⁻p) collisions [2], are universal across all collision systems and energies. Systematic measurements of the relative production of heavy-flavour hadrons performed in different collision systems provide an excellent experimental benchmark to test this assumption.

Perturbative calculations at next-to-leading order, with next-toleading-log resummation [3-6], can successfully describe the production cross section of strange and non-strange charm mesons and their ratios, as a function of transverse momentum (p_T) and rapidity in proton-proton (pp) collisions, over a wide range of centre-of-mass energies [7-11]. In contrast, these calculations, which are based on collinear factorisation and fragmentation functions tuned on e⁺e⁻ and e⁻p collision measurements, provide a poor description of heavy-flavour baryon production in hadronic collisions. Measurements of the Λ_c^+ production cross section in pp collisions at centre-of-mass energies of $\sqrt{s} = 7$, 5.02, and 13 TeV [12–15] have shown a larger p_T -differential cross section in the measured p_T range, compared to QCD calculations [3,4,16] as well as higher values for the Λ_c^+/D^0 ratio with respect to $e^+e^$ collision data from LEP [17]. Similarly, a Λ_c^+/D^0 ratio larger than expectations from e⁺e⁻ collisions was measured in p-Pb collisions at the LHC, both at midrapidity by ALICE [12,13] and at forward rapidity by the LHCb experiment [18].

In particular, the measurements in pp collisions at $\sqrt{s} = 5.02$ and 13 TeV provided the statistical precision to discriminate among different theoretical approaches. The measurements show, with good accuracy, a decrease of the Λ_c^+/D^0 ratio from about 0.6 in the interval $1 < p_T < 2$ GeV/c to about 0.3 for $8 < p_T < 12$ GeV/c. Calculations based on PYTHIA 8 [19] with Monash tune [20] and

^{*} E-mail address: alice-publications@cern.ch.

HERWIG 7 [21], in which the charm fragmentation is tuned to e+e- and e-p measurements, cannot describe the experimental results since they predict a $p_{\rm T}$ -independent $\Lambda_{\rm c}^+/{\rm D}^0$ ratio of about 0.1. The Monash tune is based on the Lund string fragmentation model [22,23], where quarks and gluons, connected by colour strings, fragment into hadrons, and colour reconnection allows for partons created in the collision to interact via colour strings. A much better agreement is achieved by PYTHIA 8 calculations that include colour reconnection mechanisms beyond the leading-colour approximation [24] (CR-BLC in the following). These hadronisation mechanisms are implemented in addition to those included in the standard Monash tune. The CR-BLC calculations introduce new colour-reconnection topologies enhancing the contribution of "junctions" that fragment into baryons, thus providing an augmented baryon production. Calculations based on the statistical hadronisation model [25] or calculations that include mechanisms of charm-hadron formation through coalescence of constituent quarks in the presence of a colour-deconfined state of matter [26], also provide a satisfactory description of the Λ_c^+/D^0 ratio in pp collisions. This suggests the presence of modified or additional hadronisation mechanisms in small hadronic collision systems with respect to fragmentation in vacuum. Similar conclusions are drawn from recent measurements of higher-mass charmbaryon states, $\Xi_c^{0,+}$ and $\Sigma_c^{0,++}$, in pp collisions at $\sqrt{s}=5.02$, 7, and 13 TeV [15,27-29]. The fragmentation fractions, i.e. the probabilities for a charm quark to hadronise into a specific charm hadron, computed for the first time from hadronic collision measurements at the LHC including the charm baryon states, are found to be different than those measured in e⁺e⁻ and e⁻p collisions. This observation confirms that the hadronisation of charm quarks into charm hadrons is not a universal process among different collision systems [30].

The measurements of the Λ_c^+/D^0 and D_s^+/D^0 ratios also play an important role in the study of heavy-ion collisions, where a hot and dense quark-gluon plasma, characterised by the presence of free colour charges, is formed [31]. In heavy-ion collisions, measurements of baryon-to-meson ratios and of strange to non-strange hadron production ratios [14,32-39] are sensitive to the mechanisms of hadronisation from the quark-gluon plasma [40]. A first measurement of the Λ_c^+/D^0 ratio in Pb-Pb collisions, in the 80% most central collisions, was performed at $\sqrt{s_{NN}} = 5.02$ TeV [34] by ALICE. The measurement is consistent with the hypothesis of an enhancement of the Λ_c^+/D^0 ratio with respect to pp collisions in the intermediate $p_{\rm T}$ region $6 < p_{\rm T} < 12$ GeV/c, although the limited statistical precision does not yet allow for a firm conclusion to be drawn. The Λ_c^+/D^0 ratio in heavy-ion collisions was also measured by CMS, in Pb-Pb collisions at $\sqrt{s_{\rm NN}}=5.02~{\rm TeV}$ for $10 < p_T < 20$ GeV/c [14], and by STAR, in Au–Au collisions at $\sqrt{s_{\text{NN}}} = 200 \text{ GeV for } 2.5 < p_{\text{T}} < 8 \text{ GeV/}c$ [35]. While the STAR result is significantly higher than PYTHIA 8 calculations with different tunes [20,24], the CMS ratio at higher p_T is consistent with the pp result. A hint of enhancement of the D_s^+/D^0 ratio in central Pb-Pb collisions with respect to pp collisions was also observed at $\sqrt{s_{\rm NN}} = 5.02$ TeV in the intermediate $p_{\rm T}$ region $4 < p_{\rm T} < 8$ GeV/c, as expected in the presence of a sizeable contribution of coalescence processes and increased strangeness production in the medium [37,38]. A similar conclusion is drawn by STAR from the measured D_s^+/D^0 ratio in the 10% most central Au-Au collisions at $\sqrt{s_{\rm NN}} = 200$ GeV relative to PYTHIA simulation of pp collisions [39]. A measurement performed in high-multiplicity pp collisions could shed light on the possible presence of similar effects also in smaller collision systems with large particle densities.

In this Letter, we present the first measurement of the production yields of prompt D^0 , D_s^+ and Λ_c^+ (i.e. produced in the hadronization of charm quarks or from the decay of excited open charm and charmonium states) as well as corresponding ratios,

 D_s^+/D^0 and Λ_c^+/D^0 , in pp collisions at $\sqrt{s}=13$ TeV, as a function of the charged-particle pseudorapidity density $\langle dN_{ch}/d\eta \rangle$. The aim of this study is to characterise the evolution of the aforementioned ratios from very low to moderate charged-particle density and provide new experimental constraints on the nature of these modifications in pp collisions. The study was performed considering events selected according to the charged-particle density at mid- and forward rapidities, in order to investigate the effects of possible biases originating from the determination of the multiplicity in the same pseudorapidity region in which charm hadrons are reconstructed. Comparisons with theoretical calculations and Monte Carlo simulations are also provided. In addition, the Λ_c^+/D^0 results are compared to Λ/K_S^0 measurements in similar multiplicity intervals [41]. The p_T -integrated Λ_c^+/D^0 yield ratios, extrapolated down to $p_T=0$, are also presented.

2. Experimental apparatus and data samples

The ALICE experiment and its performance are presented in detail in Refs. [42,43]. The main detectors considered for the measurements discussed in this paper are the Inner Tracking System (ITS) for tracking, vertex reconstruction, event multiplicity estimation, and trigger purposes; the Time Projection Chamber (TPC) for tracking and particle identification; the Time-Of-Flight (TOF) for particle identification; and the V0 detector for event multiplicity estimation as well as for trigger purposes.

The event multiplicity selection was based on two estimators. At midrapidity ($|\eta| < 1$) the multiplicity was estimated via the number of tracklets (N_{trkl}) defined as track segments built by associating pairs of hits in the two Silicon Pixel Detector (SPD) layers, which are the two innermost layers of the ITS. The acceptance of the SPD in pseudorapidity changes with the longitudinal position of the vertex z_{vtx} and, in addition, the acceptance-times-efficiency changes with time due to variations of the inactive channels. Therefore, a data-driven correction procedure was applied on an event-by-event basis to N_{trkl} , depending on the z_{vtx} position and the data taking period, as further described in Ref. [44]. The event multiplicity in the forward rapidity region was estimated from the percentile distribution p_{VOM} of the VOM amplitude, which is the sum of signal amplitudes in the VOA and VOC scintillators. They are the two detecting components of the V0 detector on opposite sides of the interaction point along the beam axis, covering the pseudorapidity regions of $2.8 < \eta < 5.1$ and $-3.7 < \eta < -1.7$, respectively. The p_{VOM} values towards 0 correspond to the highest multiplicity events, while the lowest are assigned a value towards 100%.

The data from pp collisions at $\sqrt{s}=13$ TeV used for this analysis were collected in the years 2016, 2017, and 2018. Three trigger setups were employed. The minimum-bias (MB) trigger required signals in both V0A and V0C in coincidence with the proton bunch arrival time. To enrich the data sample in the highest multiplicity regions, high-multiplicity triggers based on a minimum selection of the number of hits in the SPD (HMSPD) or of V0 amplitudes (HMV0) were used, which were fully efficient for $N_{\rm trkl} > 65$ and $p_{\rm V0M} < 0.1\%$, respectively.

Offline selection criteria were applied in order to remove background events from beam–gas collisions and other machine-induced background as described in Ref. [45]. To reduce the contamination from events with superposition of more than one collision within the colliding bunches (pile-up), events with multiple reconstructed primary vertices were rejected. The impact of potentially remaining pile-up events is on the percent level and does not influence the final results of the present analysis. Only events with a vertex position of $|z_{\rm vtx}| < 10$ cm around the nominal interaction point were considered to ensure a uniform acceptance. In addition, events were required to have at least one reconstructed tracklet

Table 1 Summary of the multiplicity event classes at midrapidity $(N_{\rm trkl})$ and forward rapidity $(p_{\rm VOM}$ [%]), the latter corresponding to the visible VOM cross section. The average charged-particle densities $\langle dN_{\rm ch}/d\eta \rangle_{|\eta| < 0.5}$ at midrapidity are shown, together with the value corresponding to the INEL > 0 event class. The trigger efficiency $\varepsilon^{\rm INEL}$ is also reported for each multiplicity interval, as estimated in Ref. [45].

Mult. estimator	Mult. interval	$\langle \mathrm{d}N_{\mathrm{ch}}/\mathrm{d}\eta \rangle_{ \eta <0.5}$	$arepsilon^{INEL}$
$N_{ m trkl}$	[1, 9]	$\boldsymbol{3.10 \pm 0.02}$	$\boldsymbol{0.862 \pm 0.015}$
	[10, 29]	10.54 ± 0.01	0.997 ± 0.002
	[30, 59]	22.56 ± 0.07	1 (negl. unc.)
	[60, 99]	37.83 ± 0.06	1 (negl. unc.)
p _{VOM} [%]	[30, 100]	4.41 ± 0.05	$\boldsymbol{0.897 \pm 0.013}$
	[0.1, 30]	13.81 ± 0.14	0.997 ± 0.001
	[0, 0.1]	31.53 ± 0.38	1 (negl. unc.)
INEL > 0		6.93 ± 0.09	0.920 ± 0.003

within the pseudorapidity region $|\eta| < 1$ (INEL > 0 event class). This class of events minimises diffractive corrections and has a high trigger efficiency. It corresponds to about 75% of the total inelastic cross section [45,46]. After the aforementioned selections, the integrated luminosity of the data sample is about 32 nb⁻¹ for the MB triggered events. Only the data periods granting an uniform efficiency of the HMV0 and HMSPD triggers, inside the range covered by the multiplicity intervals considered in the analysis, were used, resulting in an integrated luminosity of about 7.7 pb⁻¹ with HMV0 and 0.8 pb⁻¹ for the HMSPD trigger sample.

The events were assigned to multiplicity intervals based on the corresponding observables $N_{\rm trkl}$ and $p_{\rm VOM}$, as presented in Table 1. The last $N_{\rm trkl}$ and $p_{\rm VOM}$ intervals contain data collected with the HMSPD and HMV0 triggers, respectively. To account for a possible trigger inefficiency for HMSPD triggered events in the range $60 < N_{\rm trkl} < 65$, a correction was applied with a data-driven reweighting procedure, as described in Ref. [44].

The mean multiplicity density $((dN_{\rm ch}/d\eta)_{|\eta|<0.5})$ of charged primary particles, whose definition is given in Ref. [47], was obtained by converting the measured event multiplicities as described in Ref. [45]. For the $p_{\rm VOM}$ percentiles the values reported in Ref. [45] were used. The conversion of the specific $N_{\rm trkl}$ intervals used in this analysis was performed by means of a PYTHIA [19] Monte Carlo (MC) simulation, with particle transport based on the GEANT3 package [48], and by selecting the charged primary particles measured at midrapidity in the events corresponding to the given $N_{\rm trkl}$ intervals. Throughout the analysis reported in this paper, PYTHIA 8.243 with Monash tune [20] was used; the version will not be reported later for the sake of simplicity.

A summary of the above information is given in Table 1 together with the trigger correction $\varepsilon^{\text{INEL}}$ to account for those events which fulfil the INEL > 0 requirement but were not selected by the trigger, as specified in Ref. [45].

3. Data analysis

The D⁰, D_s⁺, and Λ_c^+ hadrons and their charge conjugates were reconstructed via the hadronic decay channels D⁰ \rightarrow K⁻ π^+ (branching ratio BR = (3.950 \pm 0.031)%), D_s⁺ \rightarrow $\phi\pi^+$ \rightarrow K⁺K⁻ π^+ (BR = (2.24 \pm 0.08)%), Λ_c^+ \rightarrow pK⁻ π^+ (BR = (6.28 \pm 0.32)%), and Λ_c^+ \rightarrow pK⁰_S \rightarrow p $\pi^+\pi^-$ (BR = (1.10 \pm 0.06)%) [49]. The analysis was performed for the different multiplicity intervals, as defined in Table 1. Transverse-momentum intervals between 1 and 24 GeV/c were chosen to guarantee a large statistical significance in all multiplicity event classes. In order to minimise systematic effects, which could have a different impact in the different multiplicity intervals considered in the analysis, the same event and candidate selection criteria were used in all the multiplicity classes. The charm-hadron decay tracks were excluded from the $N_{\rm trkl}$ es-

timation at midrapidity, in order to reduce the effects of auto-correlation that could arise from the measurement of the charged-particle distribution in the same pseudorapidity region as the charm hadrons. A possible remaining bias could be induced by the charged particles produced in the fragmentation of the charm quarks or by decays of excited charm states that are not subtracted from the $N_{\rm trkl}$ count.

Candidates of $D^0 \to K^-\pi^+$, $D_s^+ \to \phi \pi^+ \to K^+K^-\pi^+$, and $\Lambda_s^+ \to$ $pK^-\pi^+$ were defined by combining pairs or triplets of tracks with the proper charge signs, while the reconstruction of the $\Lambda_c^+ \to p K_s^0$ candidates relied on reconstructing the V-shaped decay of the K_c⁰ meson into two pions, which was then combined with a protoncandidate track. Track-quality selections were applied to the candidate daughters as explained in Ref. [13]. As a consequence of these track-selection criteria, the detector acceptance for D mesons and Λ_c^+ baryons varies as a function of rapidity, falling steeply to zero for |y| > 0.5 at low p_T and for |y| > 0.8 at $p_T > 5$ GeV/c. For this reason, a fiducial acceptance selection was applied on the rapidity of the candidates, $|y| < y_{fid}(p_T)$, where the factor $y_{fid}(p_T)$ was defined as a second-order polynomial function, increasing from 0.5 to 0.8 in the transverse-momentum range $0 < p_T < 5 \text{ GeV}/c$, and as a constant term, $y_{fid} = 0.8$, for $p_T > 5$ GeV/c. The correction factors for the acceptance were computed accordingly. Further selections on the charm-hadron decay topology and on the particle identification (PID) of their decay products were exploited to reduce the combinatorial background. The same selection criteria described in Refs. [11,13] were used for D^0 and $\Lambda_c^+\to pK^-\pi^+$, while for the D_s^+ and $\Lambda_c^+\to pK_S^0$ analyses, a machine-learning approach with Boosted Decision Trees (BDTs), using the toolkit from XGBoost [50], was employed. Binary BDT classifiers were used and the training sample was assembled considering the background from the sidebands of the candidate invariant-mass distribution in data, and the prompt signal candidates from MC simulations based on the PYTHIA Monash event generator. Independent BDTs were trained for each p_T interval in the multiplicity-integrated sample. The most prominent variables that were used in the training for the Λ_c^+ analysis are related to the PID of the proton decay track, the reconstructed invariant mass and $c\tau$ of the K_s^0 candidate, the cosine of the pointing angle between the line of flight of the K_s⁰ meson (the vector connecting the primary and secondary vertices) and its reconstructed momentum vector, and the distance between the K_S^0 -meson decay vertex and the primary vertex. For the D_S^+ analysis, the variables provided to the BDTs are the same as reported in Ref. [51]. The selections on the BDT outputs were tuned to provide a large statistical significance for the signal.

The signal extraction was performed via binned maximumlikelihood fits to the invariant-mass distributions of candidates in each p_T and multiplicity interval. For all analyses, a Gaussian function was used to describe the signal peak. To model the background, an exponential function was used for the D⁰ mesons and for D_s^+ mesons with a transverse momentum higher than 4 GeV/c, while a second-order polynomial function was used for both Λ_c^+ decay channels as well for the lowest two p_T intervals of the D_s^+ meson analysis. Due to the limited number of candidates in some multiplicity classes and the large combinatorial background, it was not possible to extract the raw yield in the full p_T range for all the multiplicity intervals: the range $1 < p_T < 2 \text{ GeV/}c$ in the low and high multiplicity classes and $12 < p_T < 24 \text{ GeV/}c$ in the low multiplicity class are missing, respectively, for the D_s^+ and Λ_c^+ analyses. Examples of the invariant-mass distributions for D^0 , D_s^+ , $\Lambda_c^+ \to p K^- \pi^+$, and $\Lambda_c^+ \to p K_S^0$ candidates for the different p_T and multiplicity intervals are reported in Ref. [52].

The corrected per-event yields were computed for each p_T and multiplicity interval as

$$\frac{1}{N_{\text{mult}}^{\text{ev}}} \frac{d^{2}N_{\text{mult}}^{\text{hadron}}}{dydp_{T}}$$

$$= \frac{\varepsilon_{\text{mult}}^{\text{INEL}}}{N_{\text{mult}}^{\text{ev}}} \frac{1}{c_{\Delta y}(p_{T}) \times \Delta p_{T}} \frac{1}{\text{BR}}$$

$$\times \frac{f_{\text{prompt}}(p_{T}) \times \frac{1}{2} \times N_{\text{mult}}^{\text{hadron,raw}}(p_{T})\Big|_{|y| < y_{\text{fid}}(p_{T})}}{(\text{Acc} \times \varepsilon)_{\text{prompt,mult}}(p_{T})}, \qquad (1)$$

where $N_{\mathrm{mult}}^{\mathrm{hadron,raw}}$ is the raw yield (sum of particles and antiparticles) extracted in a given p_{T} and multiplicity interval. It is multiplied by the prompt fraction f_{prompt} in order to correct for the corresponding beauty-hadron decay contribution, and divided by the multiplicity-dependent prompt acceptance-times-efficiency, $(\mathrm{Acc} \times \varepsilon)_{\mathrm{prompt,mult}}$. It is further divided by a factor of two to obtain the charge-averaged yield, by the BR of the decay channel, the p_{T} -interval width (Δp_{T}) , and the correction factor for the rapidity coverage $c_{\Delta y}$, computed as the ratio between the generated heavy-flavour hadron yield in $\Delta y = 2y_{\mathrm{fid}}$ and that in |y| < 0.5. The factor $N_{\mathrm{mult}}^{\mathrm{ev}}$ denotes the number of recorded events in each multiplicity class, which is then corrected for the fraction of INEL > 0 events that were not selected by the trigger, $\varepsilon_{\mathrm{mult}}^{\mathrm{INEL}}$, whose values are reported in Table 1.

The geometrical acceptance of the detector times the reconstruction efficiency ($Acc \times \varepsilon$) includes the tracking, the PID, and the topological selection efficiencies, and it was obtained separately for prompt and feed-down hadrons. It was determined from pp collisions simulated with PYTHIA with Monash tune, with particle transport based on the GEANT3 package [48]. To account for the multiplicity dependence of the efficiency, which is driven by the primary-vertex resolution improving with increasing multiplicity, the generated events were weighted based on the number of tracklets in order to match the distribution observed in data. The generated Λ_c^+ p_T spectrum used to calculate the efficiencies was weighted to reproduce the shape obtained from the PYTHIA CR-BLC tune, which describes the measured spectra better than the Monash tune as observed in Ref. [13].

The estimated $(Acc \times \varepsilon)_{prompt,mult}$ varies between 0.5% and 60% depending on p_T and species, and increases with multiplicity [52]. The largest difference with respect to the efficiency computed in the INEL > 0 class is observed in $1 < p_T < 2$ GeV/c, where it reaches 30% for D_s^+ , while it steeply decreases to few percents with increasing p_T .

The $f_{\rm prompt}$ fraction was estimated as reported in Refs. [13,51], using (i) the beauty-quark production cross section from FONLL calculations [5,6], (ii) the (Acc \times ε) for feed-down charm hadrons, (iii) beauty-quark fragmentation fractions determined from LHCb data [53] for b \to $\Lambda_{\rm b}^{\rm 0}$ and from e⁺e⁻ measurements [17] for b \to B, and (iv) modelling the decay kinematics with PYTHIA simulations. The $f_{\rm prompt}$ fraction was assumed to be independent of the event multiplicity and therefore computed for the minimumbias event class. This assumption is justified by the expected weak dependence of the feed-down fraction with multiplicity [44], predicted also by PYTHIA, and the small variations of the efficiency for the feed-down component of charm hadrons observed in the simulation for the different multiplicity intervals. The values of $f_{\rm prompt}$ range from 0.81 to 0.97 depending on $p_{\rm T}$ and particle species.

4. Systematic uncertainty evaluation

Sources of systematic uncertainty on the measured corrected yields were studied following procedures similar to those described in detail in Refs. [11,13] for the minimum-bias Λ_c^+ and D-meson analyses. The multiplicity-independent sources, i.e. those related to the tracking efficiency, the PID selection and the simulated charm-hadron p_T spectra, are discussed first, and then those

related to the multiplicity dependence of the analyses are addressed.

The systematic uncertainties on the track-reconstruction efficiency depend on the candidate p_T and number of decay tracks of the candidate, and range from 3% to 5% for the D $_s^0$, and from 4% to 8% for the D $_s^+$ and Λ_c^+ . The contribution due to the PID was investigated by varying the selection criteria. For the D $_s^0$ and the $\Lambda_c^+ \to pK^-\pi^+$ analyses, the studies were performed as described in Refs. [11] and [13], respectively, resulting in a negligible uncertainty for the D $_s^0$, and a 5% uncertainty for the $\Lambda_c^+ \to pK^-\pi^+$. In the D $_s^+$ and $\Lambda_c^+ \to pK_s^0$ analyses, where topological and PID selection variables are used simultaneously in the BDT, the uncertainties coming from the two sources are treated in a combined procedure as described further below.

The possible differences between the real and simulated charm-hadron $p_{\rm T}$ spectra result in a further source of systematic uncertainty. It was evaluated by reweighting the $p_{\rm T}$ shape from PYTHIA Monash for the D⁰ and D_s⁺ analyses and from PYTHIA CR-BLC for the Λ_c^+ analyses to match the one from D-meson FONLL calculations [5,6]. This contribution ranges from 1% to 6% for $p_{\rm T} < 4$ GeV/c, while it is negligible at higher $p_{\rm T}$.

The selection efficiencies of the various hadron candidates rely on the description of the detector resolution and alignment in the simulation. Systematic effects arising from imperfections in the simulation are studied by repeating the D⁰ and $\Lambda_c^+ \to p K^- \pi^+$ analyses using different selection criteria on the displaced decay topology. In the D_s^+ and $\Lambda_c^+\to pK_S^0$ analyses, the selections on the BDT outputs were varied instead, covering both the PID and the decay-topology selection efficiency. For both approaches, the variations are performed separately for the different multiplicity and p_T intervals. The assigned systematic uncertainties are larger at low $p_{\rm T}$ where the selection criteria are strict, reaching 5% for the D⁰ meson and 10% for the D_s^+ and Λ_c^+ analyses. The uncertainty due to the multiplicity dependence of the selection efficiency was evaluated as well, by changing the weight functions used to reproduce the measured charged-particle multiplicity in the simulation [54]. A maximum deviation of about 4% is observed at low p_T and low multiplicity.

The systematic uncertainty on the raw-yield extraction was evaluated in each combination of the studied $p_{\rm T}$ and multiplicity intervals by repeating the fit to the invariant-mass distributions varying the fit range and the background fit function as done in Ref. [11]. In order to test the sensitivity to the functional form of the fit function of the signal, the same strategy was performed using a bin-counting method, in which the signal yield was obtained from integrating the background-subtracted invariant-mass distribution. This systematic uncertainty ranges between 2% and 14% depending on the hadron species, the $p_{\rm T}$, and the multiplicity interval

As described above, a data-driven event reweighting procedure was applied for the HMSPD triggered data sample to account for the trigger inefficiency. Three strategies were explored to ensure normalised weights as outlined in Ref. [44]. The different normalisation procedures were propagated to the raw yield calculation resulting in a relative systematic difference of 1% to 4% compared to the central values depending on the particle species, independent of their $p_{\rm T}$.

Possible differences between the primary-vertex position distributions along the beam axis, $z_{\rm vtx}$, in simulations and in data were investigated, since a slight dependence of the efficiencies with $z_{\rm vtx}$ is observed. Hence, a further data-driven reweighting procedure was performed, taking this effect into account. A $p_{\rm T}$ -dependent systematic uncertainty was estimated, resulting in a contribution of about 0.5% for $p_{\rm T} < 4$ GeV/c, and negligible elsewhere. This systematic source is considered particle dependent because the weights are defined by selecting events with a charm-hadron can

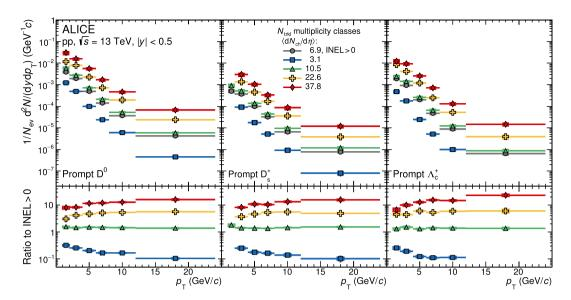


Fig. 1. Transverse-momentum spectra of D_0^0 , D_s^+ , and Λ_c^+ hadrons measured in pp collisions at $\sqrt{s} = 13$ TeV for different multiplicity classes selected with the $N_{\rm trkl}$ estimator at midrapidity. The corresponding ratios to INEL > 0 are shown in the bottom panels.

didate in a given invariant-mass range, for each hadron independently.

Systematic effects due to the dependence of the efficiency on the $N_{\rm trkl}$ interval limits were also studied. These effects were a consequence of removing the reconstructed candidate's decay tracks from the multiplicity in data but not in MC, which was done as the efficiencies have little dependence on multiplicity. The systematic uncertainty was evaluated by comparing the efficiency computed in a $N_{\rm trkl}$ interval shifted by one or two units (for two-or three-body decays, respectively) with the one in the default intervals. It was observed to range from 2% to 8%, especially affecting the lowest $p_{\rm T}$ and multiplicity interval.

Two systematic uncertainties were assigned to the prompt fraction calculations, coming from the FONLL calculations of the bquark production [5,6] and the assumed multiplicity independence of the f_{prompt} factor. The FONLL parameters (b-quark mass, factorisation, and renormalisation scales) were varied as prescribed in Ref. [6]. The assigned uncertainty values for the D mesons range from 3% to 12%. In the Λ_c^+ analyses, the additional contribution from the $f_{\mathrm{b} o \Lambda_{\mathrm{b}}^{0}}$ fragmentation fraction is considered, as discussed in detail in Ref. [13]. It leads to more asymmetrical values of the uncertainty, ranging from $^{+2}_{-4}\%$ at low $p_{\rm T}$ to $^{+6}_{-8}\%$ at high $p_{\rm T}$. As mentioned above, Eq. (1) describes the corrected prompt yields under the assumption that f_{prompt} does not vary with multiplicity. To estimate the uncertainty related to this assumption, PYTHIA simulations where employed, with Monash and CR-BLC tunes. The feed-down contribution from beauty-hadron decays, $f_{\text{feed-down}} =$ $1-f_{\mathrm{prompt}}$, was varied in each multiplicity interval based on the observed $f_{
m feed-down}^{
m mult}/\langle f_{
m feed-down}
angle$ trends in simulations. The feeddown contributions were found to be compatible for the D and Λ_c^+ hadrons and show a global increasing trend from 0.7 to 1.5 from the lowest to the highest multiplicity event class. The resulting systematic uncertainties depend on the charm-hadron species, the $p_{\rm T}$ interval, and the multiplicity classes considered in the analyses. For the part related to the f_{prompt} multiplicity-dependence assumption, typical values for the uncertainty for intermediate $p_{\rm T}$ are $^{+8}_{-0}\%$ at low multiplicity and $^{+0}_{-15}\%$ at high multiplicity. The statistical uncertainty on the selection efficiency is assigned

The statistical uncertainty on the selection efficiency is assigned as systematic uncertainty. It strongly depends on the p_T and multiplicity intervals, especially affecting the $p_T < 4$ GeV/c and highest multiplicity intervals, where it reaches 1% for the D^0 , 4% for the D^+_S and $\Lambda^+_C \to pK^-_T\pi^+$, and 5% for the $\Lambda^+_C \to pK^0_S$ analysis. Fi-

nally, an overall normalisation systematic uncertainty induced by the branching ratios [49] was considered.

The sources of systematic uncertainty described above are assumed to be uncorrelated among each other and the total systematic uncertainty in each $p_{\rm T}$ and multiplicity interval is calculated as the quadratic sum of the estimated values. Depending on the $p_{\rm T}$ and multiplicity intervals, the resulting values range from 7% to 13% for the D $_{\rm c}^0$, from 10% to 17% for the D $_{\rm c}^+$, from 7% to 24% for the $\Lambda_{\rm c}^+ \to {\rm pK}_{\rm c}^-$ analyses.

5. Results

The p_T -differential corrected yield of the Λ_c^+ baryon was obtained in the different event-multiplicity classes, averaging the results from the two decay channels $\Lambda_c^+ \to p K^- \pi^+$ and $\Lambda_c^+ \to p K^0_S$ to obtain a more precise measurement, for which the inverse of the quadratic sum of the relative statistical and uncorrelated systematic uncertainties were used as weights. In the propagation of the uncertainties, the correlation between the statistical and systematic uncertainties was taken into account, with the strategy explained in Ref. [13]. In addition, the multiplicity-dependent systematic sources were considered as correlated between the two decay channels. In the rest of this section, Λ_c^+ will refer to the weighted average of the $\Lambda_c^+ \to p K^- \pi^+$ and $\Lambda_c^+ \to p K^0_S$ decay channels.

The p_T -differential spectra of D^0 , D_s^+ , and Λ_c^+ hadrons, measured in |y| < 0.5, are shown in Fig. 1 for the INEL > 0 class and the four multiplicity classes selected using the N_{trkl} estimator at midrapidity. The statistical and total systematic uncertainties are shown by vertical error bars and boxes, respectively, as for all the figures in this section. The p_T spectra of the individual decay channels $\Lambda_c^+ \to p K^- \pi^+$ and $\Lambda_c^+ \to p K_S^0$, as well as the D⁰, D_s⁺, and Λ_c^+ yields in the multiplicity classes selected using the p_{VOM} estimator at forward rapidity, are reported in Ref. [52]. The bottom panels of Fig. 1 present the ratios to the INEL > 0 class, for which the multiplicity-dependent systematic sources were considered as uncorrelated among different multiplicity classes and the contributions of the tracking and PID efficiency, the shape of MC p_T spectra and z_{vtx} distribution, the beauty feed-down, and the branching ratio as correlated. The statistical uncertainties and the systematic uncertainties related to the selection efficiency and to the rawyield extraction were considered partially correlated with respect to the measurement performed in the INEL > 0 class.

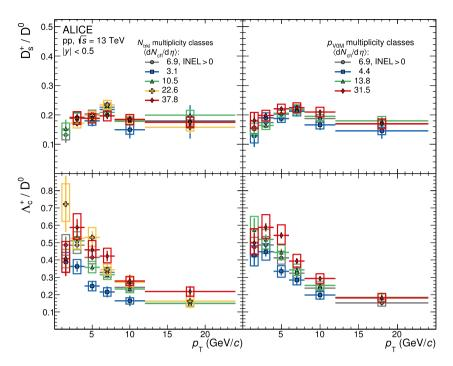


Fig. 2. The D_s^+/D^0 (top) and Λ_s^+/D^0 (bottom) ratios measured in pp collisions at $\sqrt{s} = 13$ TeV for different multiplicity classes at mid- (left) and forward (right) rapidity.

The measured $p_{\rm T}$ -differential yields increase from the lowest to the highest multiplicity class for the three hadron species. Their ratios to INEL > 0 increase (decrease) with increasing $p_{\rm T}$ for the highest (lowest) multiplicity class, suggesting a plateau towards $p_{\rm T} > 10$ GeV/c, as recently observed for the light-flavour hadrons in Refs. [41,55,56], where it was explained as a hardening of the measured $p_{\rm T}$ spectra with increasing $\langle {\rm d}N_{\rm ch}/{\rm d}\eta \rangle$. Different MPI models were able to describe such effects [57], and it was shown to be more pronounced for protons than for kaons and pions, while similar for strange baryons and mesons.

In order to investigate potential differences in the $\langle dN_{ch}/d\eta \rangle$ dependence of the D⁰-meson production with respect to the D⁺_s meson and Λ_c^+ baryon, the D⁺_s/D⁰ and Λ_c^+/D^0 yield ratios are compared in different multiplicity event classes in Fig. 2, considering both forward and midrapidity multiplicity estimators. The sources of uncertainty assumed to be uncorrelated between different charm-hadron species included the raw-yield extraction, the selection efficiency, the shape of the MC p_T spectra, the z_{vtx} distribution, and the branching ratio. The systematic uncertainty deriving from the variation of the multiplicity-interval limits was propagated as partially correlated, while the other systematic uncertainties were assumed to be fully correlated.

Within the current experimental uncertainties, the D_s^+/D^0 ratios are independent of p_T in the measured p_T range. They are compatible with measurements performed in pp collisions at $\sqrt{s}=5.02$ and 7 TeV [11], and also with the average of the p_T -integrated results from experiments at e^+e^- and e^-p colliders, 0.17 ± 0.03 [17,58]. A dependence of these ratios with multiplicity, as seen for the ratio of (multi-)strange hadrons to π^\pm [41,59], is not observed within the uncertainties.

The $p_{\rm T}$ -differential $\Lambda_{\rm c}^+/{\rm D}^0$ ratios show an evident dependence on multiplicity, and a hierarchy is observed going from the lowest to the highest multiplicity intervals, for both the $N_{\rm trkl}$ and $p_{\rm VOM}$ estimators, for all but the first $p_{\rm T}$ bin. The increasing trend with $\langle dN_{\rm ch}/d\eta \rangle$ for the $\Lambda_{\rm c}^+/{\rm D}^0$ ratio is consistent among the measurements done with the two multiplicity estimators, indicating that the enhancement between low and high multiplicity intervals is not a consequence of a possible bias arising from the coinciding rapidity regions between the multiplicity estimator and the

measurement of interest at midrapidity. It is worth noticing that the measured Λ_c^+/D^0 ratio in the lowest multiplicity class is still higher, in the measured p_T range, than the average of corresponding ratios measured in e^+e^- collisions at LEP, which was found to be $0.113 \pm 0.013 (\text{stat}) \pm 0.006 (\text{syst})$ [13,17].

In order to estimate a significance level for the difference observed in the two extreme multiplicity classes at midrapidity, the highest multiplicity (HM) over the lowest multiplicity (LM) Λ_c^+/D^0 ratio was computed. The probability of the measured double-ratio $DR = (\Lambda_c^+/D^0)_{HM}/(\Lambda_c^+/D^0)_{LM} > 1$, corresponds to a significance of 5.3σ in the $1 < p_{\rm T} < 12$ GeV/c interval, considering as null hypothesis DR = 1. This estimate was performed taking into account statistical and systematic uncertainties, for which the raw-yield extraction, the selection efficiency, the shape of the MC p_T spectra, and the z_{vtx} distribution sources were considered as uncorrelated, the multiplicity-interval limits as partially correlated, while the other sources cancelled out in the double ratio. With the aim of investigating the least favourable case, the measured values in all p_T intervals were shifted down by one standard deviation, by considering the sources of systematic uncertainties correlated with p_T that do not cancel out in the double ratio, i.e. those arising from the selection efficiency and the generated p_T spectra.

The measured charm-hadron ratios for the lowest and highest multiplicity class for the N_{trkl} multiplicity estimator are compared to model predictions from MC generators and a statistical hadronisation model in Fig. 3. The simulations with the PYTHIA event generator were performed with the Monash and the CR-BLC tunes. For the latter, three modes are suggested by the authors, applying different constraints on the allowed reconnections among colour sources, in particular concerning the causality connection among strings involved in a reconnection, and time dilation caused by relative boosts of the strings [24]. The simulations are shown in intervals of primary particle multiplicities selected at midrapidity, evaluated by studying the correlation between N_{trkl} intervals and N_{ch} values. The estimated intervals are $1 \le N_{ch} \le 12$ and $N_{ch} > 75$ for the lowest and highest multiplicity event classes, respectively. The measured D_c^+/D^0 ratios at low and high multiplicity are compatible with PYTHIA with Monash and CR-BLC tunes. The Monash tune, however, does not reproduce the Λ_c^+/D^0 ratio, and further-

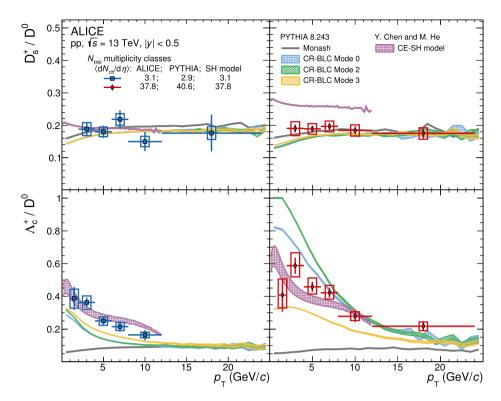


Fig. 3. The D_s^+/D^0 (top) and Λ_c^+/D^0 (bottom) ratios measured in pp collisions at $\sqrt{s} = 13$ TeV for the lowest (left) and highest (right) multiplicity classes at midrapidity. The measurements are compared to PYTHIA predictions with the Monash [20] and the CR-BLC tunes [24], and the CE-SH model [60], estimated in similar multiplicity classes. The uncertainty bands for the PYTHIA predictions are the statistical uncertainties on the simulations, while for the CE-SH model they refer to the variation of the branching ratios of the additional charm-baryon states from RQM [61].

more it does not show a multiplicity dependence. By contrast, the CR-BLC tunes describe the Λ_c^+/D^0 decreasing trend with p_T , and are closer to the overall magnitude, as also observed for minimumbias pp collisions at $\sqrt{s}=5.02$ and 13 TeV [13,15]. The CR-BLC tunes show a clear dependence with multiplicity, qualitatively reproducing the trend observed in data.

The measurements in Fig. 3 are also compared with the predictions of a canonical-ensemble statistical hadronisation (CE-SH) model [60], where the authors generalise the grand-canonical statistical hadronisation model (SHM) [25] of charm-hadron production to the case of canonical SHM, and explore the multiplicity dependence of charm-hadron particle ratios. The version of the SHM model based on the measured charm-baryon spectrum reported by the PDG [49] was observed to strongly underestimate the Λ_c^+/D^0 measurements in minimum-bias pp collisions [13]. For this reason, for the Λ_c^+/D^0 case, the underlying charm-baryon spectrum in the calculations is augmented to include additional excited baryon states predicted by the Relativistic Quark Model (RQM) [61]. For the D_s^+/D^0 predictions, only the PDG case is shown, since the RQM does not modify the D-meson yields with respect to the PDG set. The model calculations describe the Λ_c^+/D^0 ratios, reproducing the multiplicity dependence. The D_s^+/D^0 prediction is compatible with the measurement for the low multiplicity class, while it overestimates the data in the highest multiplicity interval. The CE-SH model explains the multiplicity dependence as deriving from the reduced volume size of the formalism towards smaller multiplicity, where a decrease of the Λ_c^+/D^0 ratio is a consequence of the strict baryon-number conservation. Such behaviour is also predicted for charm-strange mesons relative to charm mesons, based instead on strangeness-number conservation.

Fig. 4 shows the comparison of the Λ_c^+/D^0 and the Λ/K_S^0 [41] baryon-to-meson ratios as a function of p_T in pp collisions at $\sqrt{s}=13$ TeV, in similar low and high $N_{\rm trkl}$ and $p_{\rm VOM}$ multiplicity classes. In the vacuum-fragmentation scenario, the light-flavour

hadron production has a significant contribution from gluon fragmentation, whereas heavy-flavour hadrons are primarily produced through the fragmentation of a charm quark, which is in turn produced in the initial hard scattering. In addition, at low $p_{\rm T}$, light-flavour hadrons originate mainly from small-momentum soft scattering processes. Despite these differences, the light- and heavy-flavour baryon-to-meson ratios, $\Lambda_{\rm c}^+/{\rm D^0}$ and $\Lambda/{\rm K_S^0}$, show a remarkably similar trend as a function of $\langle {\rm d}N_{\rm ch}/{\rm d}\eta\rangle$. The measurements also suggest a similar shift of the baryon-to-meson ratio peaks towards higher momenta, with increasing multiplicity. These similarities, observed as well in minimum-bias pp and p–Pb collisions at $\sqrt{s_{\rm NN}}=5.02$ TeV both in terms of shape and magnitude [62], hint at a potential common mechanism for light- and charm-baryon formation in hadronic collisions at LHC energies.

The $p_{\rm T}$ -integrated yields of $\Lambda_{\rm c}^+$ and ${\rm D}^0$ were computed by integrating the p_T -differential spectra in their measured range and extrapolating them down to $p_T = 0$ in each multiplicity interval. In the integration, the systematic uncertainties were propagated considering the uncertainty due to the raw-yield extraction and the statistical uncertainty on the efficiency as fully uncorrelated and all the other sources as fully correlated among p_T intervals. The PYTHIA predictions with CR-BLC Mode 2 were used for the extrapolation in each multiplicity interval, for both Λ_c^+ and D^0 , following a similar procedure as the one described in Ref. [13]. The extrapolation factor was computed as the ratio of the PYTHIA spectrum integrated in the full p_T range to the integral in the visible p_T range. The Λ_c^+ and D^0 yields in the full p_T range were obtained by integrating the yield in the visible $p_{\rm T}$ interval and scaling by the extrapolation factor. The fraction of extrapolated yield from the lowest to the highest multiplicity interval is about 39% (31%), 28% (22%), 20% (16%), and 15% (13%) for Λ_c^+ (D⁰). The procedure was repeated considering also the CR-BLC Mode 0 and Mode 3 as well as two different functions fitted to the spectra (a Tsallis-Lévy [63] and a power-law function). The fits were performed considering

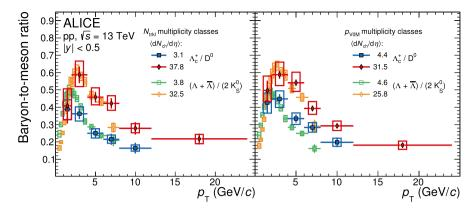


Fig. 4. The baryon-to-meson ratios in the light-flavour, based on measurements from Ref. [41] and charm sector measured in pp collisions at $\sqrt{s} = 13$ TeV for similar low-and high-multiplicity classes at mid- (left) and forward (right) rapidity.

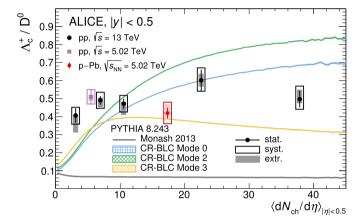


Fig. 5. Ratios of p_{T} -integrated yields of Λ_{c}^+ and D^0 hadrons as a function of $\langle \mathrm{d} N_{\mathrm{ch}} / \mathrm{d} \eta \rangle$ in pp collisions at $\sqrt{s} = 13$ TeV. Measurements performed in pp and p–Pb collisions at $\sqrt{s_{\mathrm{NN}}} = 5.02$ TeV from Ref. [13] are also shown. Statistical and systematic uncertainties are shown by error bars and empty boxes, respectively. Shaded boxes represent the extrapolation uncertainties. The corresponding PYTHIA predictions [20,24] are also shown.

the statistical and p_T-uncorrelated sources of systematic uncertainties, and also shifting up and down the data by one sigma of the $p_{\rm T}$ -correlated systematic uncertainties. The envelope of the extrapolation factors obtained with all the trials was assigned as the extrapolation uncertainty on Λ_c^+ and D^0 , and it was propagated to the Λ_c^+/D^0 ratio, resulting in a value that ranges from 2% to 21% depending on multiplicity. The same procedure was used to estimate the p_T -integrated D_s^+ yields and D_s^+/D^0 yield ratios in the different multiplicity intervals, reported in Ref. [52]. The Λ_c^+ and D^0 p_T -integrated yields are also reported in Ref. [52], together with the p_T -integrated Λ_c^+/D^0 yield ratios in the visible p_T range, and the tables with the numerical values of the p_T -integrated ratios. The $p_{\rm T}$ -integrated $\Lambda_{\rm c}^+/{\rm D}^0$ yield ratio as a function of $\langle {\rm d}N_{\rm ch}/{\rm d}\eta \rangle$ is shown in Fig. 5, where the systematic uncertainties from the extrapolation (shaded boxes, assumed to be uncorrelated among multiplicity intervals) are drawn separately from the other sources of systematic uncertainties (empty boxes). The sources related to the raw-yield extraction, the multiplicity-interval limits, the highmultiplicity triggers, the multiplicity-independent prompt fraction assumption, and the statistical uncertainties on the efficiencies are also considered uncorrelated with multiplicity. The other systematic uncertainties are assumed to be correlated. The measurements performed in pp and p-Pb collisions at $\sqrt{s} = 5.02$ TeV [13] are also shown. The result does not favour an increase of the yield ratios with multiplicity and the trend is compatible with a constant function. The same trend was also observed for the Λ/K_s^0 ratio in Ref. [41]. This suggests that the increasing trend observed for the $1 < p_{\rm T} < 24$ GeV/c range comes from a re-distribution of $p_{\rm T}$ that acts differently for baryons and mesons, while this is not observed in the meson-to-meson ratios, as shown in Fig. 3 for $\rm D_s^+/\rm D^0$ and in Ref. [56] for K/ π . The results are compared to the $p_{\rm T}$ -integrated PYTHIA predictions. The measurements exclude the Monash prediction in the whole multiplicity range, and tend to be significantly below the CR-BLC Mode 2 for the three highest multiplicity intervals.

6. Conclusions

The first measurement of D_s^+/D^0 and Λ_s^+/D^0 ratios as a function of charged-particle multiplicity in pp collisions at $\sqrt{s} = 13 \text{ TeV}$ was presented. The p_T -differential D_s^+/D^0 yield ratio does not show a dependence on multiplicity, within uncertainties. In contrast, the charm baryon-to-meson ratio, Λ_c^+/D^0 , measured as a function of p_T , shows a significant increase (5.3 σ) when comparing the measurements performed in the lowest and highest multiplicity intervals in $1 < p_T < 12$ GeV/c. In addition, the Λ_c^+/D^0 ratio measured in the lowest multiplicity interval ($\langle dN_{ch}/d\eta \rangle = 3.1$) is higher, at low and intermediate p_T , than the values measured at e⁺e⁻ colliders at lower centre-of-mass energies. These observations imply a modification of the hadronisation mechanisms that is collision-system and multiplicity dependent, further confirming the limited validity of the assumption of universality of the fragmentation functions. The measurements are compared with two calculations. Those based on PYTHIA with CR-BLC describe the D_s^+/D^0 measurements and capture the trend of the Λ_s^+/D^0 ratio, qualitatively describing the increasing magnitude of the baryon-tomeson ratios with multiplicity. Calculations based on a statistical hadronisation model, with the multiplicity dependence originating from the canonical treatment of quantum-charge conservation, describe the Λ_c^+/D^0 measurements in the lowest and highest multiplicity intervals. The prediction is also in agreement with the D_s^+/D^0 ratio for the low multiplicity interval, while it overestimates the data in the high-multiplicity class. The baryon-to-meson ratios in the charm sector, Λ_c^+/D^0 , are also compared to those in the light-flavour sector, Λ/K_S^0 , in similar multiplicity classes, showing a remarkably similar trend as a function of p_T and similar enhancement with $\langle dN_{ch}/d\eta \rangle$. These similarities hint at a possible common mechanism for light- and charm-baryon formation in pp collisions at LHC energies. The $p_{\rm T}$ -integrated Λ_c^+/D^0 ratios, extrapolated to $p_T = 0$ based on spectral shapes from PYTHIA with CR-BLC, show no significant dependence on multiplicity, suggesting that the increase in the baryon-to-meson yield ratio observed in the measured $p_{\rm T}$ range is due to a different redistribution of p_{T} between baryons and mesons, rather than to an enhancement

in the overall baryon yield. More precise measurements with the data sample collected in Run 3 of the LHC, that is planned to start late spring 2022, will allow us to further investigate the shape of the $p_{\rm T}$ -integrated baryon-to-meson ratios versus multiplicity, extending the multiplicity reach to lower and higher multiplicity intervals.

Declaration of competing interest

The authors declare that they have no known competing financial interests or personal relationships that could have appeared to influence the work reported in this paper.

Acknowledgements

The ALICE Collaboration would like to thank all its engineers and technicians for their invaluable contributions to the construction of the experiment and the CERN accelerator teams for the outstanding performance of the LHC complex. The ALICE Collaboration gratefully acknowledges the resources and support provided by all Grid centres and the Worldwide LHC Computing Grid (WLCG) collaboration. The ALICE Collaboration acknowledges the following funding agencies for their support in building and running the ALICE detector: A.I. Alikhanyan National Science Laboratory (Yerevan Physics Institute) Foundation (ANSL), State Committee of Science and World Federation of Scientists (WFS), Armenia; Austrian Academy of Sciences, Austrian Science Fund (FWF): [M 2467-N36] and Nationalstiftung für Forschung, Technologie und Entwicklung, Austria; Ministry of Communications and High Technologies, National Nuclear Research Center, Azerbaijan; Conselho Nacional de Desenvolvimento Científico e Tecnológico (CNPq), Financiadora de Estudos e Projetos (Finep), Fundação de Amparo à Pesquisa do Estado de São Paulo (FAPESP) and Universidade Federal do Rio Grande do Sul (UFRGS), Brazil; Ministry of Education of China (MOEC), Ministry of Science & Technology of China (MSTC) and National Natural Science Foundation of China (NSFC), China; Ministry of Science and Education and Croatian Science Foundation, Croatia; Centro de Aplicaciones Tecnológicas y Desarrollo Nuclear (CEADEN), Cubaenergía, Cuba; Ministry of Education, Youth and Sports of the Czech Republic, Czech Republic; The Danish Council for Independent Research | Natural Sciences, the Villum Fonden and Danish National Research Foundation (DNRF), Denmark; Helsinki Institute of Physics (HIP), Finland; Commissariat à l'Énergie Atomique (CEA) and Institut National de Physique Nucléaire et de Physique des Particules (IN2P3) and Centre National de la Recherche Scientifique (CNRS), France; Bundesministerium für Bildung und Forschung (BMBF) and GSI Helmholtzzentrum für Schwerionenforschung GmbH, Germany; General Secretariat for Research and Technology, Ministry of Education, Research and Religions, Greece; National Research, Development and Innovation Office, Hungary; Department of Atomic Energy, Government of India (DAE), Department of Science and Technology, Government of India (DST), University Grants Commission, Government of India (UGC) and Council of Scientific and Industrial Research (CSIR), India; Indonesian Institute of Science, Indonesia; Istituto Nazionale di Fisica Nucleare (INFN), Italy; Japanese Ministry of Education, Culture, Sports, Science and Technology (MEXT), Japan Society for the Promotion of Science (JSPS) KAKENHI and Japanese Ministry of Education, Culture, Sports, Science and Technology (MEXT) of Applied Science (IIST), Japan; Consejo Nacional de Ciencia (CONA-CYT) y Tecnología, through Fondo de Cooperación Internacional en Ciencia y Tecnología (FONCICYT) and Dirección General de Asuntos del Personal Academico (DGAPA), Mexico; Nederlandse Organisatie voor Wetenschappelijk Onderzoek (NWO), Netherlands; The Research Council of Norway, Norway; Commission on Science and Technology for Sustainable Development in the South (COMSATS),

Pakistan; Pontificia Universidad Católica del Perú, Peru; Ministry of Education and Science, National Science Centre and WUT ID-UB, Poland; Korea Institute of Science and Technology Information and National Research Foundation of Korea (NRF), Republic of Korea; Ministry of Education and Scientific Research, Institute of Atomic Physics, Ministry of Research and Innovation and Institute of Atomic Physics and University Politehnica of Bucharest, Romania; Joint Institute for Nuclear Research (JINR), Ministry of Education and Science of the Russian Federation, National Research Centre Kurchatov Institute, Russian Science Foundation and Russian Foundation for Basic Research, Russia; Ministry of Education, Science, Research and Sport of the Slovak Republic, Slovakia; National Research Foundation of South Africa, South Africa; Swedish Research Council (VR) and Knut & Alice Wallenberg Foundation (KAW), Sweden; European Organization for Nuclear Research, Switzerland; Suranaree University of Technology (SUT), National Science and Technology Development Agency (NSDTA) and Office of the Higher Education Commission under NRU project of Thailand, Thailand; Turkish Energy, Nuclear and Mineral Research Agency (TENMAK), Turkey; National Academy of Sciences of Ukraine, Ukraine; Science and Technology Facilities Council (STFC), United Kingdom; National Science Foundation of the United States of America (NSF) and United States Department of Energy, Office of Nuclear Physics (DOE NP), United States of America.

References

- [1] J.C. Collins, D.E. Soper, G.F. Sterman, Factorization of hard processes in QCD, Adv. Ser. Dir. High Energy Phys. 5 (1989) 1–91, arXiv:hep-ph/0409313.
- [2] E. Braaten, K.-M. Cheung, S. Fleming, T.C. Yuan, Perturbative QCD fragmentation functions as a model for heavy quark fragmentation, Phys. Rev. D 51 (1995) 4819–4829, arXiv:hep-ph/9409316.
- [3] B.A. Kniehl, G. Kramer, I. Schienbein, H. Spiesberger, Collinear subtractions in hadroproduction of heavy quarks, Eur. Phys. J. C 41 (2005) 199–212, arXiv: hep-ph/0502194 [hep-ph].
- [4] B.A. Kniehl, G. Kramer, I. Schienbein, H. Spiesberger, Inclusive charmed-meson production at the CERN LHC, Eur. Phys. J. C 72 (2012) 2082, arXiv:1202.0439 [hep-ph].
- [5] M. Cacciari, M. Greco, P. Nason, The p_T spectrum in heavy-flavour hadroproduction, J. High Energy Phys. 05 (1998) 007, arXiv:hep-ph/9803400 [hep-ph].
- [6] M. Cacciari, et al., Theoretical predictions for charm and bottom production at the LHC, J. High Energy Phys. 10 (2012) 137, arXiv:1205.6344 [hep-ph].
- [7] A. Andronic, et al., Heavy-flavour and quarkonium production in the LHC era: from proton-proton to heavy-ion collisions, Eur. Phys. J. C 76 (3) (2016) 107, arXiv:1506.03981 [nucl-ex]
- [8] LHCb Collaboration, R. Aaij, et al., Measurements of prompt charm production cross-sections in pp collisions at $\sqrt{s} = 13$ TeV, J. High Energy Phys. 03 (2016) 159, arXiv:1510.01707 [hep-ex], Erratum: J. High Energy Phys. 09 (2016) 013, Erratum: J. High Energy Phys. 05 (2017) 074.
- [9] CMS Collaboration, V. Khachatryan, et al., Measurement of the total and differential inclusive B^+ hadron cross sections in pp collisions at $\sqrt{s} = 13$ TeV, Phys. Lett. B 771 (2017) 435–456, arXiv:1609.00873 [hep-ex].
- [10] LHCb Collaboration, R. Aaij, et al., Measurement of the B $^\pm$ production cross-section in pp collisions at $\sqrt{s}=7$ and 13 TeV, J. High Energy Phys. 12 (2017) 026, arXiv:1710.04921 [hep-ex].
- [11] ALICE Collaboration, S. Acharya, et al., Measurement of D^0 , D^+ , D^{*+} and D_s^+ production in pp collisions at $\sqrt{s} = 5.02$ TeV with ALICE, Eur. Phys. J. C 79 (5) (2019) 388, arXiv:1901.07979 [nucl-ex].
- [12] ALICE Collaboration, S. Acharya, et al., Λ_c^+ production in pp collisions at $\sqrt{s} = 7$ TeV and in p–Pb collisions at $\sqrt{s_{\rm NN}} = 5.02$ TeV, J. High Energy Phys. 04 (2018) 108, arXiv:1712.09581 [nucl-ex].
- [13] ALICE Collaboration, S. Acharya, et al., Λ_c^+ production in pp and in p-Pb collisions at $\sqrt{s_{NN}}=5.02$ TeV, Phys. Rev. C 104 (2021) 054905, arXiv:2011.06079 [nucl-ex].
- [14] CMS Collaboration, A.M. Sirunyan, et al., Production of Λ_c^+ baryons in proton-proton and lead-lead collisions at $\sqrt{s_{\rm NN}}=5.02$ TeV, Phys. Lett. B 803 (2020) 135328, arXiv:1906.03322 [hep-ex].
- [15] ALICE Collaboration, S. Acharya, et al., Measurement of prompt D^0 , Λ_c^+ , and $\Sigma_c^{0,++}(2455)$ production in pp collisions at $\sqrt{s}=13$ TeV, arXiv:2106.08278 [hep-ex].
- [16] B.A. Kniehl, G. Kramer, I. Schienbein, H. Spiesberger, Λ_c^{\pm} production in pp collisions with a new fragmentation function, Phys. Rev. D 101 (11) (2020) 114021, arXiv:2004.04213 [hep-ph].
- [17] L. Gladilin, Fragmentation fractions of *c* and *b* quarks into charmed hadrons at LEP, Eur. Phys. J. C 75 (1) (2015) 19, arXiv:1404.3888 [hep-ex].

- [18] LHCb Collaboration, R. Aaij, et al., Prompt Λ_c^+ production in p-Pb collisions at $\sqrt{s_{\rm NN}}=5.02$ TeV, J. High Energy Phys. 02 (2019) 102, arXiv:1809.01404 [hepex].
- [19] T. Sjöstrand, et al., An introduction to PYTHIA 8.2, Comput. Phys. Commun. 191 (2015) 159–177. arXiv:1410.3012 [hep-ph].
- [20] P. Skands, S. Carrazza, J. Rojo, Tuning PYTHIA 8.1: the Monash 2013 tune, Eur. Phys. J. C 74 (8) (2014) 3024, arXiv:1404.5630 [hep-ph].
- [21] J. Bellm, et al., Herwig 7.0/Herwig++ 3.0 release note, Eur. Phys. J. C 76 (4) (2016) 196, arXiv:1512.01178 [hep-ph].
- [22] B. Andersson, The Lund Model, vol. 7, Cambridge University Press, 2005.
- [23] B. Andersson, G. Gustafson, G. Ingelman, T. Sjostrand, Parton fragmentation and string dynamics, Phys. Rep. 97 (1983) 31–145.
- [24] J.R. Christiansen, P.Z. Skands, String formation beyond leading colour, J. High Energy Phys. 08 (2015) 003. arXiv:1505.01681 [hep-ph].
- [25] M. He, R. Rapp, Charm-baryon production in proton-proton collisions, Phys. Lett. B 795 (2019) 117–121, arXiv:1902.08889 [nucl-th].
- [26] V. Minissale, S. Plumari, V. Greco, Charm hadrons in pp collisions at LHC energy within a coalescence plus fragmentation approach, arXiv:2012.12001 [hep-ph].
- [27] ALICE Collaboration, S. Acharya, et al., First measurement of Ξ_c^0 production in pp collisions at $\sqrt{s} = 7$ TeV, Phys. Lett. B 781 (2018) 8–19, arXiv:1712.04242 [hep-ex].
- [28] ALICE Collaboration, S. Acharya, et al., Measurement of the production cross section of prompt Ξ_c^0 baryons at midrapidity in pp collisions at \sqrt{s} = 5.02 TeV, J. High Energy Phys. 10 (2021) 159, arXiv:2105.05616 [nucl-ex].
- [29] ALICE Collaboration, S. Acharya, et al., Measurement of the cross sections of Ξ_c^0 and Ξ_c^+ baryons and branching-fraction ratio BR($\Xi_c^0 \to \Xi^- e^+ \nu_e$)/BR($\Xi_c^0 \to \Xi^- \pi^+$) in pp collisions at 13 TeV, arXiv:2105.05187 [nucl-ex].
- [30] ALICE Collaboration, S. Acharya, et al., Charm-quark fragmentation fractions and production cross section at midrapidity in pp collisions at the LHC, arXiv: 2105.06335 [nucl-ex].
- [31] W. Busza, K. Rajagopal, W. van der Schee, Heavy ion collisions: the big picture, and the big questions, Annu. Rev. Nucl. Part. Sci. 68 (2018) 339–376, arXiv: 1802.04801 [hep-ph].
- [32] ALICE Collaboration, B. Abelev, et al., K_S^0 and Λ production in Pb-Pb collisions at $\sqrt{s_{NN}}=2.76$ TeV, Phys. Rev. Lett. 111 (2013) 222301, arXiv:1307.5530 [nuclex].
- [33] STAR Collaboration, J. Adams, et al., Measurements of identified particles at intermediate transverse momentum in the STAR experiment from Au + Au collisions at $\sqrt{s_{\rm NN}} = 200$ GeV, arXiv:nucl-ex/0601042.
- [34] ALICE Collaboration, S. Acharya, et al., Λ_c^+ production in Pb-Pb collisions at $\sqrt{s_{\text{NN}}} = 5.02$ TeV, Phys. Lett. B 793 (2019) 212–223, arXiv:1809.10922 [nucl-
- [35] STAR Collaboration, J. Adam, et al., Observation of enhancement of charmed baryon-to-meson ratio in Au+Au collisions at $\sqrt{s_{\rm NN}} = 200$ GeV, Phys. Rev. Lett. 124 (17) (2020) 172301. arXiv:1910.14628 [nucl-ex].
- [36] ALICE Collaboration, S. Acharya, et al., Prompt D^0 , D^+ , and D^{*+} production in Pb-Pb collisions at $\sqrt{s_{NN}}$ = 5.02 TeV, arXiv:2110.09420 [nucl-ex].
- [37] ALICE Collaboration, S. Acharya, et al., Measurement of D^0 , D^+ , D^{*+} and D_s^+ production in Pb–Pb collisions at $\sqrt{s_{NN}} = 5.02$ TeV, J. High Energy Phys. 10 (2018) 174, arXiv:1804.09083 [nucl-ex].
- [38] ALICE Collaboration, S. Acharya, et al., Measurement of prompt D_s^+ -meson production and azimuthal anisotropy in Pb-Pb collisions at $\sqrt{s_{NN}}=5.02$ TeV, arXiv:2110.10006 [nucl-ex].
- [39] STAR Collaboration, J. Adam, et al., Observation of D_s^{\pm}/D^0 enhancement in Au+Au collisions at $\sqrt{s_{NN}}=200$ GeV, Phys. Rev. Lett. 127 (2021) 092301, arXiv:2101.11793 [hep-ex].
- [40] R.J. Fries, V. Greco, P. Sorensen, Coalescence models for hadron formation from quark gluon plasma, Annu. Rev. Nucl. Part. Sci. 58 (2008) 177–205, arXiv:0807. 4939 [nucl-th].
- [41] ALICE Collaboration, S. Acharya, et al., Multiplicity dependence of (multi)strange hadron production in proton–proton collisions at $\sqrt{s} = 13$ TeV, Eur. Phys. J. C 80 (2) (2020) 167, arXiv:1908.01861 [nucl-ex].
- [42] ALICE Collaboration, K. Aamodt, et al., The ALICE experiment at the CERN LHC, J. Instrum. 3 (2008) S08002.

- [43] ALICE Collaboration, B. Abelev, et al., Performance of the ALICE experiment at the CERN LHC, Int. J. Mod. Phys. A 29 (2014) 1430044, arXiv:1402.4476 [nuclex]
- [44] ALICE Collaboration, J. Adam, et al., Measurement of charm and beauty production at central rapidity versus charged-particle multiplicity in proton–proton collisions at $\sqrt{s} = 7$ TeV, J. High Energy Phys. 09 (2015) 148, arXiv:1505.00664 [nucl-ex].
- [45] ALICE Collaboration, S. Acharya, et al., Pseudorapidity distributions of charged particles as a function of mid- and forward rapidity multiplicities in pp collisions at $\sqrt{s} = 5.02$, 7 and 13 TeV, Eur. Phys. J. C 81 (7) (2021) 630, arXiv: 2009.09434 [nucl-ex].
- [46] ALICE Collaboration, J. Adam, et al., Charged-particle multiplicities in proton-proton collisions at $\sqrt{s} = 0.9$ to 8 TeV, Eur. Phys. J. C 77 (1) (2017) 33, arXiv: 1509.07541 [nucl-ex].
- [47] ALICE Collaboration, S. Acharya, et al., The ALICE definition of primary particles, ALICE-PUBLIC-2017-005, https://cds.cern.ch/record/2270008.
- [48] R. Brun, et al., GEANT: detector description and simulation tool, CERN-W-5013, http://cds.cern.ch/record/1082634.
- [49] Particle Data Group Collaboration, P. Zyla, et al., Review of particle physics, PTEP 2020 (8) (2020) 083C01.
- [50] T. Chen, C. Guestrin, XGBoost: a scalable tree boosting system, in: Proceedings of the 22nd ACM SIGKDD International Conference on Knowledge Discovery and Data Mining, 2016, pp. 785–794, arXiv:1603.02754 [cs.LG].
- [51] ALICE Collaboration, S. Acharya, et al., Measurement of beauty and charm production in pp collisions at $\sqrt{s} = 5.02$ TeV via non-prompt and prompt D mesons, J. High Energy Phys. 05 (2021) 220, arXiv:2102.13601 [nucl-ex].
- [52] ALICE Collaboration, S. Acharya, et al., Supplemental material: observation of a multiplicity dependence in the p_T -differential charm baryon-to-meson ratios in proton-proton collisions at $\sqrt{s} = 13$ TeV, http://cds.cern.ch/record/2791263/files/.
- [53] LHCb Collaboration, R. Aaij, et al., Measurement of b hadron fractions in 13 TeV pp collisions, Phys. Rev. D 100 (3) (2019) 031102, arXiv:1902.06794 [hep-ex].
- [54] ALICE Collaboration, J. Adam, et al., Measurement of D-meson production versus multiplicity in p-Pb collisions at $\sqrt{s_{NN}} = 5.02$ TeV, J. High Energy Phys. 08 (2016) 078, arXiv:1602.07240 [nucl-ex].
- [55] ALICE Collaboration, S. Acharya, et al., Multiplicity dependence of π , K, and p production in pp collisions at $\sqrt{s}=13$ TeV, Eur. Phys. J. C 80 (8) (2020) 693, arXiv:2003.02394 [nucl-ex].
- [56] ALICE Collaboration, S. Acharya, et al., Multiplicity dependence of light-flavor hadron production in pp collisions at $\sqrt{s} = 7$ TeV, Phys. Rev. C 99 (2) (2019) 024906, arXiv:1807.11321 [nucl-ex].
- [57] ALICE Collaboration, S. Acharya, et al., Charged-particle production as a function of multiplicity and transverse spherocity in pp collisions at $\sqrt{s} = 5.02$ and 13 TeV, Eur. Phys. J. C 79 (10) (2019) 857, arXiv:1905.07208 [nucl-ex].
- [58] M. Lisovyi, A. Verbytskyi, O. Zenaiev, Combined analysis of charm-quark fragmentation-fraction measurements, Eur. Phys. J. C 76 (7) (2016) 397, arXiv: 1509.01061 [hep-ex].
- [59] ALICE Collaboration, J. Adam, et al., Enhanced production of multi-strange hadrons in high-multiplicity proton–proton collisions, Nat. Phys. 13 (2017) 535–539, arXiv:1606.07424 [nucl-ex].
- [60] Y. Chen, M. He, Charged-particle multiplicity dependence of charm-baryon-to-meson ratio in high-energy proton-proton collisions, Phys. Lett. B 815 (2021) 136144, arXiv:2011.14328 [hep-ph].
- [61] D. Ebert, R. Faustov, V. Galkin, Spectroscopy and Regge trajectories of heavy baryons in the relativistic quark-diquark picture, Phys. Rev. D 84 (2011) 014025, arXiv:1105.0583 [hep-ph].
- [62] ALICE Collaboration, S. Acharya, et al., Λ_c^+ production and Baryon-to-Meson Ratios in pp and p–Pb collisions at $\sqrt{s_{\rm NN}}=5.02$ TeV at the LHC, Phys. Rev. Lett. 127 (2021) 202301, arXiv:2011.06078 [nucl-ex].
- [63] D. Prato, C. Tsallis, Nonextensive foundation of Levy distributions, Phys. Rev. E 60 (1999) 2398.

ALICE Collaboration

S. Acharya ¹⁴², D. Adamová ⁹⁶, A. Adler ⁷⁴, J. Adolfsson ⁸¹, G. Aglieri Rinella ³⁴, M. Agnello ³⁰, N. Agrawal ⁵⁴, Z. Ahammed ¹⁴², S. Ahmad ¹⁶, S.U. Ahn ⁷⁶, I. Ahuja ³⁸, Z. Akbar ⁵¹, A. Akindinov ⁹³, M. Al-Turany ¹⁰⁸, S.N. Alam ¹⁶, D. Aleksandrov ⁸⁹, B. Alessandro ⁵⁹, H.M. Alfanda ⁷, R. Alfaro Molina ⁷¹, B. Ali ¹⁶, Y. Ali ¹⁴, A. Alici ²⁵, N. Alizadehvandchali ¹²⁵, A. Alkin ³⁴, J. Alme ²¹, G. Alocco ⁵⁵, T. Alt ⁶⁸, I. Altsybeev ¹¹³, M.N. Anaam ⁷, C. Andrei ⁴⁸, D. Andreou ⁹¹, A. Andronic ¹⁴⁵, V. Anguelov ¹⁰⁵, F. Antinori ⁵⁷, P. Antonioli ⁵⁴, C. Anuj ¹⁶, N. Apadula ⁸⁰, L. Aphecetche ¹¹⁵, H. Appelshäuser ⁶⁸, S. Arcelli ²⁵, R. Arnaldi ⁵⁹, I.C. Arsene ²⁰, M. Arslandok ¹⁴⁷, A. Augustinus ³⁴, R. Averbeck ¹⁰⁸, S. Aziz ⁷⁸, M.D. Azmi ¹⁶, A. Badalà ⁵⁶, Y.W. Baek ⁴¹, X. Bai ^{129,108}, R. Bailhache ⁶⁸, Y. Bailung ⁵⁰, R. Bala ¹⁰², A. Balbino ³⁰, A. Baldisseri ¹³⁹,

B. Balis², D. Banerjee⁴, Z. Banoo¹⁰², R. Barbera²⁶, L. Barioglio¹⁰⁶, M. Barlou⁸⁵, G.G. Barnaföldi¹⁴⁶, P. Bhattacharya ²², L. Bianchi ²⁴, N. Bianchi ⁵², J. Bielčík ³⁷, J. Bielčíková ⁹⁶, J. Biernat ¹¹⁸, A. Bilandzic ¹⁰⁶, G. Biro ¹⁴⁶, S. Biswas ⁴, J.T. Blair ¹¹⁹, D. Blau ^{89,82}, M.B. Blidaru ¹⁰⁸, C. Blume ⁶⁸, G. Boca ^{28,58}, F. Bock ⁹⁷, A. Bogdanov ⁹⁴, S. Boi ²², J. Bok ⁶¹, L. Boldizsár ¹⁴⁶, A. Bolozdynya ⁹⁴, M. Bombara ³⁸, P.M. Bond ³⁴, G. Bonomi ^{141,58}, H. Borel ¹³⁹, A. Borissov ⁸², H. Bossi ¹⁴⁷, E. Botta ²⁴, L. Bratrud ⁶⁸, P. Braun-Munzinger ¹⁰⁸, M. Bregant ¹²¹, M. Broz ³⁷, G.E. Bruno ^{107,33}, M.D. Buckland ^{23,128}, D. Budnikov ¹⁰⁹, H. Buesching ⁶⁸, S. Bufalino ³⁰, O. Bugnon ¹¹⁵, P. Buhler ¹¹⁴, Z. Buthelezi ^{72,132}, J.B. Butt ¹⁴, A. Bylinkin ¹²⁷, S.A. Bysiak ¹¹⁸, M. Cai ^{27,7}, H. Caines ¹⁴⁷, A. Caliva ¹⁰⁸, E. Calvo Villar ¹¹², J.M.M. Camacho ¹²⁰, R.S. Camacho ⁴⁵, P. Camerini ²³, F.D.M. Canedo ¹²¹, F. Carnesecchi ^{34,25}, R. Caron ^{137,139}, J. Castillo Castellanos ¹³⁹, E.A.R. Casula ²², F. Catalano ³⁰, C. Ceballos Sanchez ⁷⁵, I. Chakaberia ⁸⁰, P. Chakraborty ⁴⁹, S. Chandra ¹⁴², S. Chapeland ³⁴, M. Chartier ¹²⁸, S. Chattopadhyay ¹⁴², S. Chattopadhyay ¹¹⁰, T.G. Chavez ⁴⁵, T. Cheng ⁷, C. Cheshkov ¹³⁷, B. Cheynis ¹³⁷, V. Chibante Barroso ³⁴, D.D. Chinellato ¹²², S. Cho ⁶¹, P. Chochula ³⁴, P. Christakoglou ⁹¹, C.H. Christensen ⁹⁰, P. Christiansen ⁸¹, T. Chujo ¹³⁴, C. Cicalo ⁵⁵, L. Cifarelli ²⁵, F. Cindolo ⁵⁴, M.R. Ciupek ¹⁰⁸, G. Clai ^{54,II}, J. Cleymans ^{124,I}, F. Colamaria ⁵³, J.S. Colburn ¹¹¹, D. Colella ^{53,107,33}, A. Collu ⁸⁰, M. Colocci ³⁴, M. Concas ^{59,III}, G. Conesa Balbastre ⁷⁹, Z. Conesa del Valle ⁷⁸, G. Contin ²³, J.G. Contreras ³⁷, M.L. Coquet ¹³⁹, T.M. Cormier ⁹⁷, P. Cortese ³¹, M.R. Cosentino ¹²³, F. Costa ³⁴, S. Costanza ^{28,58}, P. Crochet ¹³⁶, R. Cruz-Torres ⁸⁰, E. Cuautle ⁶⁹, P. Cui ⁷, L. Cunqueiro ⁹⁷, A. Dainese ⁵⁷, M.C. Danisch ¹⁰⁵, A. Danu ⁶⁷, P. Das ⁸⁷, P. Das ⁴, S. Dash ⁴⁹, A. De Caro ²⁹, G. de Cataldo ⁵³, L. De Cilladi ²⁴, J. de Cuyeland ³⁹, A. De Falco ²², D. De Gruttola ²⁹, N. De Marco ⁵⁹, C. De Martin ²³, S. De Pasquale ²⁹, S. Deb ⁵⁰, H.F. Degenhardt ¹²¹, K.R. Deja ¹⁴³, R. Del Grande ¹⁰⁶, L. Dello Stritto ²⁹, W. Deng ⁷, P. Dhankher ¹⁹, D. Di Bari ³³, A. Di Mauro ³⁴, R.A. Diaz ⁸, T. Dietel ¹²⁴, Y. Ding ^{137,7}, R. Divià ³⁴, D.U. Dixit ¹⁹, Ø. Djuvsland ²¹, U. Dmitrieva ⁶³, J. Do ⁶¹, A. Dobrin ⁶⁷, B. Dönigus ⁶⁸, A.K. Dubey ¹⁴², A. Dubla ^{108,91}, S. Dudi ¹⁰¹, P. Dupieux ¹³⁶, N. Dzalaiova ¹³, T.M. Eder ¹⁴⁵, R.J. Ehlers ⁹⁷, V.N. Eikeland ²¹, F. Eisenhut ⁶⁸, D. Elia ⁵³, B. Erazmus ¹¹⁵, F. Ercolessi ²⁵, F. Erhardt ¹⁰⁰, A. Erokhin ¹¹³, V.N. Eikeland ²¹, F. Eisenhut ⁶⁸, D. Elia ⁵³, B. Erazmus ¹¹⁵, F. Ercolessi ²⁵, F. Erhardt ¹⁰⁰, A. Erokhin ¹¹³, M.R. Ersdal ²¹, B. Espagnon ⁷⁸, G. Eulisse ³⁴, D. Evans ¹¹¹, S. Evdokimov ⁹², L. Fabbietti ¹⁰⁶, M. Faggin ²⁷, J. Faivre ⁷⁹, F. Fan ⁷, W. Fan ⁸⁰, A. Fantoni ⁵², M. Fasel ⁹⁷, P. Fecchio ³⁰, A. Feliciello ⁵⁹, G. Feofilov ¹¹³, A. Fernández Téllez ⁴⁵, A. Ferrero ¹³⁹, A. Ferretti ²⁴, V.J.G. Feuillard ¹⁰⁵, J. Figiel ¹¹⁸, V. Filova ³⁷, D. Finogeev ⁶³, F.M. Fionda ⁵⁵, G. Fiorenza ³⁴, F. Flor ¹²⁵, A.N. Flores ¹¹⁹, S. Foertsch ⁷², S. Fokin ⁸⁹, E. Fragiacomo ⁶⁰, E. Frajna ¹⁴⁶, A. Francisco ¹³⁶, U. Fuchs ³⁴, N. Funicello ²⁹, C. Furget ⁷⁹, A. Furs ⁶³, J.J. Gaardhøje ⁹⁰, M. Gagliardi ²⁴, A.M. Gago ¹¹², A. Gal ¹³⁸, C.D. Galvan ¹²⁰, P. Ganoti ⁸⁵, C. Garabatos ¹⁰⁸, J.R.A. Garcia ⁴⁵, E. Garcia-Solis ¹⁰, K. Garg ¹¹⁵, C. Gargiulo ³⁴, A. Garibli ⁸⁸, K. Garner ¹⁴⁵, P. Gasik ¹⁰⁸, E.F. Gauger ¹¹⁹, A. Gautam ¹²⁷, M.B. Gay Ducati ⁷⁰, M. Germain ¹¹⁵, P. Ghosh ¹⁴², S.K. Ghosh ⁴, M. Giacalone ²⁵, P. Gianotti ⁵², P. Giubellino ^{108,59}, P. Giubilato ²⁷, A.M.C. Glaenzer ¹³⁹, P. Glässel ¹⁰⁵, F. Glimos ¹³¹, D.LO, Gob ⁸³, V. Gonzalez ¹⁴⁴, L.H. González Trueba ⁷¹, S. Corbunov ³⁹, M. Gorgon ² E. Glimos ¹³¹, D.J.Q. Goh ⁸³, V. Gonzalez ¹⁴⁴, L.H. González-Trueba ⁷¹, S. Gorbunov ³⁹, M. Gorgon ², L. Görlich ¹¹⁸, S. Gotovac ³⁵, V. Grabski ⁷¹, L.K. Graczykowski ¹⁴³, L. Greiner ⁸⁰, A. Grelli ⁶², C. Grigoras ³⁴, V. Grigoriev ⁹⁴, S. Grigoryan ^{75,1}, F. Grossa ^{34,59}, J.F. Grosse-Oetringhaus ³⁴, R. Grosso ¹⁰⁸, D. Grund ³⁷, G.G. Guardiano ¹²², R. Guernane ⁷⁹, M. Guilbaud ¹¹⁵, K. Gulbrandsen ⁹⁰, T. Gunji ¹³³, W. Guo ⁷, A. Gupta ¹⁰², R. Gupta ¹⁰², S.P. Guzman ⁴⁵, L. Gyulai ¹⁴⁶, M.K. Habib ¹⁰⁸, C. Hadjidakis ⁷⁸, H. Hamagaki ⁸³, M. Hamid ⁷, R. Hannigan ¹¹⁹, M.R. Haque ¹⁴³, A. Harlenderova ¹⁰⁸, J.W. Harris ¹⁴⁷, A. Harton ¹⁰, J.A. Hasenbichler ³⁴, H. Hassan ⁹⁷, D. Hatzifotiadou ⁵⁴, P. Hauer ⁴³, L.B. Havener ¹⁴⁷, S.T. Heckel ¹⁰⁶, E. Hellbär ¹⁰⁸, H. Helstrup ³⁶, T. Herman ³⁷, E.G. Hernandez ⁴⁵, G. Herrera Corral ⁹, F. Herrmann ¹⁴⁵, K.F. Hetland ³⁶, H. Hillemanns ³⁴, C. Hills ¹²⁸, B. Hippolyte ¹³⁸, B. Hofman ⁶², B. Hohlweger ⁹¹, J. Honermann ¹⁴⁵, G.H. Hong ¹⁴⁸, D. Horak ³⁷, S. Hornung ¹⁰⁸, A. Horzyk ², R. Hosokawa ¹⁵, Y. Hou ⁷, P. Hristov ³⁴, C. Hughes ¹³¹, P. Huhn ⁶⁸, L.M. Huhta ¹²⁶, C.V. Hulse ⁷⁸, T.J. Humanic ⁹⁸, H. Hushnud ¹¹⁰, L.A. Husova ¹⁴⁵, A. Hutson ¹²⁵, J.P. Iddon ³⁴, 128, R. Ilkaev ¹⁰⁹, H. Ilyas ¹⁴, M. Inaba ¹³⁴, G.M. Innocenti ³⁴, M. Ippolitov ⁸⁹, A. Isakov ⁹⁶, T. Isidori ¹²⁷, M.S. Islam ¹¹⁰, M. Ivanov ¹⁰⁸, V. Ivanov ⁹⁹, V. Izucheev ⁹², M. Ilyas ¹⁴, M. Inaba ¹¹⁷, G. I. Isidori ¹²⁸, M. Inaba ¹¹⁸, G. Ilyas ¹⁴, M. Ivanov ¹⁰⁸, V. Ivanov ⁹⁹, V. Izucheev ⁹², M. Ilyas ¹⁴, M. M. Jablonski², B. Jacak⁸⁰, N. Jacazio³⁴, P.M. Jacobs⁸⁰, S. Jadlovska¹¹⁷, J. Jadlovsky¹¹⁷, S. Jaelani⁶², C. Jahnke ^{122,121}, M.J. Jakubowska ¹⁴³, A. Jalotra ¹⁰², M.A. Janik ¹⁴³, T. Janson ⁷⁴, M. Jercic ¹⁰⁰, O. Jevons ¹¹¹,

A.A.P. Jimenez ⁶⁹, F. Jonas ^{97,145}, P.G. Jones ¹¹¹, J.M. Jowett ^{34,108}, J. Jung ⁶⁸, M. Jung ⁶⁸, A. Junique ³⁴, A. Jusko ¹¹¹, M.J. Kabus ¹⁴³, J. Kaewjai ¹¹⁶, P. Kalinak ⁶⁴, A.S. Kalteyer ¹⁰⁸, A. Kalweit ³⁴, V. Kaplin ⁹⁴, A. Karasu Uysal ⁷⁷, D. Karatovic ¹⁰⁰, O. Karavichev ⁶³, T. Karavicheva ⁶³, P. Karczmarczyk ¹⁴³, E. Karpechev ⁶³, V. Kashyap ⁸⁷, A. Kazantsev ⁸⁹, U. Kebschull ⁷⁴, R. Keidel ⁴⁷, D.L.D. Keijdener ⁶², M. Keil ³⁴, B. Ketzer ⁴³, Z. Khabanova ⁹¹, A.M. Khan ⁷, S. Khan ¹⁶, A. Khanzadeev ⁹⁹, Y. Kharlov ^{92,82}, A. Khatun ¹⁶, A. Khuntia ¹¹⁸, B. Kileng ³⁶, B. Kim ^{17,61}, C. Kim ¹⁷, D.J. Kim ¹²⁶, E.J. Kim ⁷³, J. Kim ¹⁴⁸, J.S. Kim ⁴¹, J. Kim ¹⁰⁵, J. Kim ⁷³, M. Kim ¹⁰⁵, S. Kim ¹⁸, T. Kim ¹⁴⁸, S. Kirsch ⁶⁸, I. Kisel ³⁹, S. Kiselev ⁹³, A. Kisiel ¹⁴³, J.P. Kitowski², J.L. Klay⁶, J. Klein³⁴, S. Klein⁸⁰, C. Klein-Bösing¹⁴⁵, M. Kleiner⁶⁸, T. Klemenz¹⁰⁶, A. Kluge³⁴, A.G. Knospe¹²⁵, C. Kobdaj¹¹⁶, T. Kollegger¹⁰⁸, A. Kondratyev⁷⁵, N. Kondratyeva⁹⁴, E. Kondratyuk⁹², J. Konig⁶⁸, S.A. Konigstorfer¹⁰⁶, P.J. Konopka³⁴, G. Kornakov¹⁴³, S.D. Koryciak², A. Kotliarov⁹⁶, O. Kovalenko⁸⁶, V. Kovalenko¹¹³, M. Kowalski¹¹⁸, I. Králik⁶⁴, A. Kravčáková³⁸, L. Kreis ¹⁰⁸, M. Krivda ^{111,64}, F. Krizek ⁹⁶, K. Krizkova Gajdosova ³⁷, M. Kroesen ¹⁰⁵, M. Krüger ⁶⁸, D.M. Krupova³⁷, E. Kryshen⁹⁹, M. Krzewicki³⁹, V. Kučera³⁴, C. Kuhn¹³⁸, P.G. Kuijer⁹¹, T. Kumaoka¹³⁴, D.M. Krupova ³⁷, E. Kryshen ³⁹, M. Krzewicki ³⁹, V. Kučera ³⁴, C. Kuhn ¹³⁸, P.G. Kuijer ³¹, T. Kumaoka ¹³⁴, D. Kumar ¹⁴², L. Kumar ¹⁰¹, N. Kumar ¹⁰¹, S. Kundu ³⁴, P. Kurashvili ⁸⁶, A. Kurepin ⁶³, A.B. Kurepin ⁶³, A. Kuryakin ¹⁰⁹, S. Kushpil ⁹⁶, J. Kvapil ¹¹¹, M.J. Kweon ⁶¹, J.Y. Kwon ⁶¹, Y. Kwon ¹⁴⁸, S.L. La Pointe ³⁹, P. La Rocca ²⁶, Y.S. Lai ⁸⁰, A. Lakrathok ¹¹⁶, M. Lamanna ³⁴, R. Langoy ¹³⁰, P. Larionov ^{34,52}, E. Laudi ³⁴, L. Lautner ^{34,106}, R. Lavicka ^{114,37}, T. Lazareva ¹¹³, R. Lea ^{141,23,58}, J. Lehrbach ³⁹, R.C. Lemmon ⁹⁵, I. León Monzón ¹²⁰, E.D. Lesser ¹⁹, M. Lettrich ^{34,106}, P. Lévai ¹⁴⁶, X. Li ¹¹, X.L. Li ⁷, J. Lien ¹³⁰, R. Lietava ¹¹¹, B. Lim ¹⁷, S.H. Lim ¹⁷, V. Lindenstruth ³⁹, A. Lindner ⁴⁸, C. Lippmann ¹⁰⁸, A. Liu ¹⁹, D.H. Liu ⁷, J. Liu ¹²⁸, I.M. Lofnes ²¹, V. Loginov ⁹⁴, C. Loizides ⁹⁷, P. Loncar ³⁵, J.A. Lopez ¹⁰⁵, X. Lopez ¹³⁶, E. López Torres ⁸, L. Lubder ¹⁴⁵, M. Lupardon ²⁷, C. Luparello ⁶⁰, V.C. Ma ⁴⁰, A. Maeyskaya ⁶³, M. Mager ³⁴, T. Mahmoud ⁴³ J.R. Luhder ¹⁴⁵, M. Lunardon ²⁷, G. Luparello ⁶⁰, Y.G. Ma ⁴⁰, A. Maevskaya ⁶³, M. Mager ³⁴, T. Mahmoud ⁴³, A. Maire ¹³⁸, M. Malaev ⁹⁹, N.M. Malik ¹⁰², Q.W. Malik ²⁰, S.K. Malik ¹⁰², L. Malinina ^{75,IV}, D. Mal'Kevich ⁹³, D. Mallick ⁸⁷, N. Mallick ⁵⁰, G. Mandaglio ^{32,56}, V. Manko ⁸⁹, F. Manso ¹³⁶, V. Manzari ⁵³, Y. Mao ⁷, G.V. Margagliotti ²³, A. Margotti ⁵⁴, A. Marín ¹⁰⁸, C. Markert ¹¹⁹, M. Marquard ⁶⁸, N.A. Martin ¹⁰⁵, P. Martinengo ³⁴, J.L. Martinez ¹²⁵, M.I. Martínez ⁴⁵, G. Martínez García ¹¹⁵, S. Masciocchi ¹⁰⁸, M. Masera ²⁴, A. Masoni ⁵⁵, L. Massacrier ⁷⁸, A. Mastroserio ^{140,53}, A.M. Mathis ¹⁰⁶, O. Matonoha ⁸¹, P.F.T. Matuoka ¹²¹, A. Matyja ¹¹⁸, C. Mayer ¹¹⁸, A.L. Mazuecos ³⁴, F. Mazzaschi ²⁴, M. Mazzilli ³⁴, J.E. Mdhluli ¹³², A.F. Mechler ⁶⁸, Y. Melikyan ⁶³, A. Menchaca-Rocha ⁷¹, E. Meninno ^{114,29}, A.S. Menon ¹²⁵, M. Meres ¹³, S. Mhlanga ^{124,72}, Y. Miake ¹³⁴, L. Micheletti ⁵⁹, L.C. Migliorin ¹³⁷, D.L. Mihaylov ¹⁰⁶, K. Mikhaylov ^{75,93}, A.N. Mishra ¹⁴⁶, D. Miśkowiec ¹⁰⁸, A. Modak ⁴, A.P. Mohanty ⁶², B. Mohanty ⁸⁷, M. Mohisin Khan ^{16,V}, M.A. Molander ⁴⁴, Z. Moravcova ⁹⁰, C. Mordasini ¹⁰⁶, D.A. Moreira De Godoy ¹⁴⁵, I. Morozov ⁶³, A. Morsch ³⁴, T. Mrnjavac ³⁴, V. Muccifora ⁵², E. Mudnic ³⁵, D. Mühlheim ¹⁴⁵, S. Muhuri ¹⁴², J.D. Mulligan ⁸⁰, A. Mulliri ²², M.G. Muhhoz ¹²¹, R.H. Munzer ⁶⁸, H. Murakami ¹³³, S. Murray ¹²⁴, L. Musa ³⁴, J. Musinsky ⁶⁴, J.W. Myrcha ¹⁴³, B. Naik ¹³², R. Nair ⁸⁶, B.K. Nandi ⁴⁹, R. Nania ⁵⁴, E. Nappi ⁵³, A.F. Nassirpour ⁸¹, A. Nath ¹⁰⁵, C. Nattrass ¹³¹, A. Neagu ²⁰, A. Negru ¹³⁵, L. Nellen ⁶⁹, S.V. Nesbo ³⁶, G. Neskovic ³⁹, D. Nesterov ¹¹³, B.S. Nielsen ⁹⁰, S. Nikolaev ⁸⁹, S. Nikulin ⁸⁹, V. Nikulin ⁹⁹, F. Noferini ⁵⁴, S. Noh ¹², P. Nomokonov ⁷⁵, J. Norman ¹²⁸, N. Novitzky ¹³⁴, P. Nowakowski ¹⁴³, A. Nyanin ⁸⁹, J. Nystrand ²¹, M. Ogino ⁸³, A. Ohlson ⁸¹, V.A. Okorokov ⁹⁴, J. Oleniacz ¹⁴³, A.C. Oliveira Da Silva ¹³¹, M.H. Oliver ¹⁴⁷, A. Onnerstad ¹²⁶, C. Oppedisano ⁵⁹, A. Ortiz Velasquez ⁶⁹, T. Osako ⁴⁶, A. Oskarsson ⁸¹, J. Otwinowski ¹¹⁸, A. Onnerstad ¹²⁶, C. Oppedisano ³⁵, A. Ortiz Velasquez ⁶⁵, I. Osako ⁴⁶, A. Oskarsson ⁶¹, J. Otwinowski ¹¹⁶, M. Oya ⁴⁶, K. Oyama ⁸³, Y. Pachmayer ¹⁰⁵, S. Padhan ⁴⁹, D. Pagano ¹⁴¹, 58, G. Paiĉ ⁶⁹, A. Palasciano ⁵³, J. Pan ¹⁴⁴, S. Panebianco ¹³⁹, J. Park ⁶¹, J.E. Parkkila ¹²⁶, S.P. Pathak ¹²⁵, R.N. Patra ¹⁰², 34, B. Paul ²², H. Pei ⁷, T. Peitzmann ⁶², X. Peng ⁷, L.G. Pereira ⁷⁰, H. Pereira Da Costa ¹³⁹, D. Peresunko ⁸⁹, 82, G.M. Perez ⁸, S. Perrin ¹³⁹, Y. Pestov ⁵, V. Petráček ³⁷, M. Petrovici ⁴⁸, R.P. Pezzi ¹¹⁵, ⁷⁰, S. Piano ⁶⁰, M. Pikna ¹³, P. Pillot ¹¹⁵, O. Pinazza ⁵⁴, ³⁴, L. Pinsky ¹²⁵, C. Pinto ²⁶, S. Pisano ⁵², M. Płoskoń ⁸⁰, M. Planinic ¹⁰⁰, F. Pliquett ⁶⁸, M.G. Poghosyan ⁹⁷, B. Polichtchouk ⁹², S. Politano ³⁰, N. Poljak ¹⁰⁰, A. Pop ⁴⁸, ⁸⁰, M. Polichtchouk ⁹³, S. Politano ³⁰, N. Poljak ¹⁰⁰, A. Pop ⁴⁸, ⁸⁰, M. Polichtchouk ⁹⁴, S. Politano ³⁰, N. Poljak ¹⁰⁰, A. Pop ⁴⁸, ⁸⁰, M. Polichtchouk ⁹⁵, S. Politano ³⁰, N. Poljak ¹⁰⁰, A. Pop ⁴⁸, ⁸⁰, M. Polichtchouk ⁹⁶, S. Politano ³⁰, N. Poljak ¹⁰⁰, A. Pop ⁴⁸, ⁸⁰, M. Polichtchouk ⁹⁷, S. Politano ³⁰, N. Poljak ¹⁰⁰, A. Pop ⁴⁸, ⁸⁰, M. Polichtchouk ⁹⁸, ⁸⁰, M. Polichtchouk ⁹⁹, S. Politano ⁸⁰, M. Polichtchouk ⁹⁹, S. Politano ⁸⁰, M. Polichtchouk ⁹⁹, S. Politano ⁸⁰, M. Polichtchouk ⁹⁹, R. Polichtchouk ⁹⁹, S. Politano ⁸⁰, M. Polichtchouk ⁹⁹, R. Polichtchouk ⁹⁹, S. Politano ⁸⁰, M. Polichtchouk ⁹⁹, R. Polichtchouk ⁹⁹, S. Politano ⁸⁰, M. Polichtchouk ⁹⁹, R. Polichtchouk ⁹⁹, S. Politano ⁸⁰, M. Polichtchouk ⁹⁹, R. Polichtchouk ⁹⁹, S. Politano ⁸⁰, M. Polichtchouk ⁹⁹, R. Polichtchouk ⁹⁹, R S. Porteboeuf-Houssais ¹³⁶, J. Porter ⁸⁰, V. Pozdniakov ⁷⁵, S.K. Prasad ⁴, R. Preghenella ⁵⁴, F. Prino ⁵⁹, C.A. Pruneau ¹⁴⁴, I. Pshenichnov ⁶³, M. Puccio ³⁴, S. Qiu ⁹¹, L. Quaglia ²⁴, R.E. Quishpe ¹²⁵, S. Ragoni ¹¹¹, A. Rakotozafindrabe ¹³⁹, L. Ramello ³¹, F. Rami ¹³⁸, S.A.R. Ramirez ⁴⁵, A.G.T. Ramos ³³, T.A. Rancien ⁷⁹, R. Raniwala ¹⁰³, S. Raniwala ¹⁰³, S.S. Räsänen ⁴⁴, R. Rath ⁵⁰, I. Ravasenga ⁹¹, K.F. Read ^{97,131}, A.R. Redelbach ³⁹, K. Redlich ^{86,VI}, A. Rehman ²¹, P. Reichelt ⁶⁸, F. Reidt ³⁴, H.A. Reme-ness ³⁶, Z. Rescakova ³⁸, K. Reygers ¹⁰⁵, A. Riabov ⁹⁹, V. Riabov ⁹⁹, T. Richert ⁸¹, M. Richter ²⁰, W. Riegler ³⁴, F. Riggi ²⁶, C. Ristea ⁶⁷, M. Rodríguez Cahuantzi ⁴⁵, K. Røed ²⁰, R. Rogalev ⁹², E. Rogochaya ⁷⁵, T.S. Rogoschinski ⁶⁸, D. Rohr ³⁴, D. Röhrich ²¹, P.F. Rojas ⁴⁵, S. Rojas Torres ³⁷, P.S. Rokita ¹⁴³,

Physics Letters B 829 (2022) 137065

```
F. Ronchetti <sup>52</sup>, A. Rosano <sup>32,56</sup>, E.D. Rosas <sup>69</sup>, A. Rossi <sup>57</sup>, A. Roy <sup>50</sup>, P. Roy <sup>110</sup>, S. Roy <sup>49</sup>, N. Rubini <sup>25</sup>, O.V. Rueda <sup>81</sup>, D. Ruggiano <sup>143</sup>, R. Rui <sup>23</sup>, B. Rumyantsev <sup>75</sup>, P.G. Russek <sup>2</sup>, R. Russo <sup>91</sup>, A. Rustamov <sup>88</sup>, E. Ryabinkin <sup>89</sup>, Y. Ryabov <sup>99</sup>, A. Rybicki <sup>118</sup>, H. Rytkonen <sup>126</sup>, W. Rzesa <sup>143</sup>, O.A.M. Saarimaki <sup>44</sup>, R. Sadek <sup>115</sup>, S. Sadovsky <sup>92</sup>, J. Saetre <sup>21</sup>, K. Šafařík <sup>37</sup>, S.K. Saha <sup>142</sup>, S. Saha <sup>87</sup>, B. Sahoo <sup>49</sup>, P. Sahoo <sup>49</sup>, R. Sahoo <sup>50</sup>, S. Sahoo <sup>65</sup>, D. Sahu <sup>50</sup>, P.K. Sahu <sup>65</sup>, J. Saini <sup>142</sup>, S. Sakai <sup>134</sup>, M.P. Salvan <sup>108</sup>, S. Sambyal <sup>102</sup>, V. Samsonov <sup>99,94,1</sup>, T.B. Saramela <sup>121</sup>, D. Sarkar <sup>144</sup>, N. Sarkar <sup>142</sup>, P. Sarma <sup>42</sup>, V.M. Sarti <sup>106</sup>, M.H.P. Sas <sup>147</sup>, V. Sakara <sup>148</sup>, R. Sakirakara <sup>148</sup>, P. Sakirakara <sup>149</sup>, P. Sarkara <sup>148</sup>, O. Sakara <sup>148</sup>, R. Sakirakara <sup>105</sup>, A. Sakara <sup>105</sup>, C. Sakara <sup>108</sup>, M.H.P. Sas <sup>147</sup>,
 J. Schambach <sup>97</sup>, H.S. Scheid <sup>68</sup>, C. Schiaua <sup>48</sup>, R. Schicker <sup>105</sup>, A. Schmah <sup>105</sup>, C. Schmidt <sup>108</sup>, H.R. Schmidt <sup>104</sup>, M.O. Schmidt <sup>34</sup>, <sup>105</sup>, M. Schmidt <sup>104</sup>, N.V. Schmidt <sup>97</sup>, <sup>68</sup>, A.R. Schmier <sup>131</sup>, R. Schotter <sup>138</sup>, J. Schukraft <sup>34</sup>, K. Schwarz <sup>108</sup>, K. Schweda <sup>108</sup>, G. Scioli <sup>25</sup>, E. Scomparin <sup>59</sup>, J.E. Seger <sup>15</sup>, Y. Sekiguchi <sup>133</sup>,
 D. Sekihata <sup>133</sup>, I. Selyuzhenkov <sup>108,94</sup>, S. Senyukov <sup>138</sup>, J.J. Seo <sup>61</sup>, D. Serebryakov <sup>63</sup>, L. Šerkšnytė <sup>106</sup>, A. Sevcenco <sup>67</sup>, T.J. Shaba <sup>72</sup>, A. Shabanov <sup>63</sup>, A. Shabetai <sup>115</sup>, R. Shahoyan <sup>34</sup>, W. Shaikh <sup>110</sup>, A. Shangaraev <sup>92</sup>, A. Sharma <sup>101</sup>, H. Sharma <sup>118</sup>, M. Sharma <sup>102</sup>, N. Sharma <sup>101</sup>, S. Sharma <sup>102</sup>, U. Sharma <sup>102</sup>, A. Shatat <sup>78</sup>, O. Sheibani <sup>125</sup>, K. Shigaki <sup>46</sup>, M. Shimomura <sup>84</sup>, S. Shirinkin <sup>93</sup>, Q. Shou <sup>40</sup>, Y. Sibiriak <sup>89</sup>, S. Siddhanta <sup>55</sup>, T. Siemiarczuk <sup>86</sup>, T.F. Silva <sup>121</sup>, D. Silvermyr <sup>81</sup>, T. Simantathammakul <sup>116</sup>, G. Simonetti <sup>34</sup>, B. Singh <sup>106</sup>, R. Singh <sup>87</sup>, R. Singh <sup>102</sup>, R. Singh <sup>50</sup>, V.K. Singh <sup>142</sup>, V. Singhal <sup>142</sup>, T. Sinka <sup>110</sup>, R. Sitan <sup>31</sup>, T.P. Sharki <sup>20</sup>, G. Sharmatara <sup>105</sup>, M. Sharmathammakul <sup>147</sup>, T. Sinka <sup>110</sup>, R. Sitan <sup>31</sup>, T.P. Sharki <sup>20</sup>, G. Sharmatara <sup>105</sup>, M. Sharmathammakul <sup>147</sup>, T. Sinka <sup>110</sup>, R. Sitan <sup>31</sup>, T.P. Sharki <sup>20</sup>, G. Sharmatara <sup>105</sup>, M. Sharmathammakul <sup>147</sup>, T. Sinka <sup>110</sup>, R. Sitan <sup>31</sup>, T.P. Sharki <sup>20</sup>, G. Sharmatara <sup>105</sup>, M. Sharmathammakul <sup>147</sup>, T. Sinka <sup>110</sup>, R. Sitan <sup>31</sup>, T.P. Sharki <sup>20</sup>, G. Sharmatara <sup>105</sup>, M. Sharmathammakul <sup>147</sup>, T. Sinka <sup>110</sup>, R. Sitan <sup>31</sup>, T.P. Sharki <sup>20</sup>, G. Sharmatara <sup>105</sup>, M. Sharmathammakul <sup>147</sup>, T. Sinka <sup>110</sup>, R. Sitan <sup>31</sup>, T.P. Sharki <sup>20</sup>, G. Sharmatara <sup>105</sup>, M. Sharmathammakul <sup>148</sup>, N. Sharmathammakul <sup>148</sup>, M. Sha
 T. Sinha <sup>110</sup>, B. Sitar <sup>13</sup>, M. Sitta <sup>31</sup>, T.B. Skaali <sup>20</sup>, G. Skorodumovs <sup>105</sup>, M. Slupecki <sup>44</sup>, N. Smirnov <sup>147</sup>, R.J.M. Snellings <sup>62</sup>, C. Soncco <sup>112</sup>, J. Song <sup>125</sup>, A. Songmoolnak <sup>116</sup>, F. Soramel <sup>27</sup>, S. Sorensen <sup>131</sup>, I. Sputowska <sup>118</sup>, J. Stachel <sup>105</sup>, I. Stan <sup>67</sup>, P.J. Steffanic <sup>131</sup>, S.F. Stiefelmaier <sup>105</sup>, D. Stocco <sup>115</sup>,
I. Sputowska <sup>118</sup>, J. Stachel <sup>103</sup>, I. Stan <sup>07</sup>, P.J. Stettanic <sup>131</sup>, S.F. Stiefelmaier <sup>133</sup>, D. Stocco <sup>133</sup>, I. Storehaug <sup>20</sup>, M.M. Storetvedt <sup>36</sup>, P. Stratmann <sup>145</sup>, S. Strazzi <sup>25</sup>, C.P. Stylianidis <sup>91</sup>, A.A.P. Suaide <sup>121</sup>, C. Suire <sup>78</sup>, M. Sukhanov <sup>63</sup>, M. Suljic <sup>34</sup>, R. Sultanov <sup>93</sup>, V. Sumberia <sup>102</sup>, S. Sumowidagdo <sup>51</sup>, S. Swain <sup>65</sup>, A. Szabo <sup>13</sup>, I. Szarka <sup>13</sup>, U. Tabassam <sup>14</sup>, S.F. Taghavi <sup>106</sup>, G. Taillepied <sup>136</sup>, J. Takahashi <sup>122</sup>, G.J. Tambave <sup>21</sup>, S. Tang <sup>136,7</sup>, Z. Tang <sup>129</sup>, J.D. Tapia Takaki <sup>127,VII</sup>, M.G. Tarzila <sup>48</sup>, A. Tauro <sup>34</sup>, G. Tejeda Muñoz <sup>45</sup>, A. Telesca <sup>34</sup>, L. Terlizzi <sup>24</sup>, C. Terrevoli <sup>125</sup>, G. Tersimonov <sup>3</sup>, S. Thakur <sup>142</sup>, D. Thomas <sup>119</sup>, R. Tieulent <sup>137</sup>, A. Tikhonov <sup>63</sup>, A.R. Timmins <sup>125</sup>, M. Tkacik <sup>117</sup>, A. Toia <sup>68</sup>, N. Topilskaya <sup>63</sup>, M. Toppi <sup>52</sup>, F. Torales-Acosta <sup>19</sup>, T. Tork <sup>78</sup>, A. Triffiró <sup>32,56</sup>, S. Tripathy <sup>54,69</sup>, T. Tripathy <sup>49</sup>, S. Trogolo <sup>34,27</sup>, M. Tripathy <sup>109</sup>, R. Turrisi <sup>57</sup>, T.S. Tveter <sup>20</sup>, K. Illaland <sup>21</sup>
 V. Trubnikov<sup>3</sup>, W.H. Trzaska <sup>126</sup>, T.P. Trzcinski <sup>143</sup>, A. Tumkin <sup>109</sup>, R. Turrisi <sup>57</sup>, T.S. Tveter <sup>20</sup>, K. Ullaland <sup>21</sup>, A. Uras <sup>137</sup>, M. Urioni <sup>58,141</sup>, G.L. Usai <sup>22</sup>, M. Valle <sup>28</sup>, S. Vallero <sup>59</sup>, L.V.R. van Doremalen <sup>62</sup>, M. van Leeuwen <sup>91</sup>, P. Vande Vyvre <sup>34</sup>, D. Varga <sup>146</sup>, Z. Varga <sup>146</sup>, M. Varga-Kofarago <sup>146</sup>, M. Vasileiou <sup>85</sup>, A. Vasiliev <sup>89</sup>, O. Vázquez Doce <sup>52,106</sup>, V. Vechernin <sup>113</sup>, A. Velure <sup>21</sup>, E. Vercellin <sup>24</sup>, S. Vergara Limón <sup>45</sup>, L. Vermunt <sup>62</sup>, R. Vértesi <sup>146</sup>, M. Verweij <sup>62</sup>, L. Vickovic <sup>35</sup>, Z. Vilakazi <sup>132</sup>, O. Villalobos Baillie <sup>111</sup>, G. Vino <sup>53</sup>, A. Vinogradov <sup>89</sup>, T. Virgili <sup>29</sup>, V. Vislavicius <sup>90</sup>, A. Vodopyanov <sup>75</sup>, B. Volkel <sup>34,105</sup>,
G. Vino<sup>53</sup>, A. Vinogradov<sup>63</sup>, T. Virgili<sup>23</sup>, V. Vislavicius<sup>56</sup>, A. Vodopyanov<sup>76</sup>, B. Voikei<sup>53</sup>, G. M.A. Völkl<sup>105</sup>, K. Voloshin<sup>93</sup>, S.A. Voloshin<sup>144</sup>, G. Volpe<sup>33</sup>, B. von Haller<sup>34</sup>, I. Vorobyev<sup>106</sup>, N. Vozniuk<sup>63</sup>, J. Vrláková<sup>38</sup>, B. Wagner<sup>21</sup>, C. Wang<sup>40</sup>, D. Wang<sup>40</sup>, M. Weber<sup>114</sup>, R.J.G.V. Weelden<sup>91</sup>, A. Wegrzynek<sup>34</sup>, S.C. Wenzel<sup>34</sup>, J.P. Wessels<sup>145</sup>, J. Wiechula<sup>68</sup>, J. Wikne<sup>20</sup>, G. Wilk<sup>86</sup>, J. Wilkinson<sup>108</sup>, G.A. Willems<sup>145</sup>, B. Windelband<sup>105</sup>, M. Winn<sup>139</sup>, W.E. Witt<sup>131</sup>, J.R. Wright<sup>119</sup>, W. Wu<sup>40</sup>, Y. Wu<sup>129</sup>, R. Xu<sup>7</sup>, A.K. Yadav<sup>142</sup>, S. Yalcin<sup>77</sup>, Y. Yamaguchi<sup>46</sup>, K. Yamakawa<sup>46</sup>, S. Yang<sup>21</sup>, S. Yano<sup>46</sup>, Z. Yin<sup>7</sup>, I.-K. Yoo<sup>17</sup>, J.H. Yoon<sup>61</sup>, S. Yuan<sup>21</sup>, A. Yuncu<sup>105</sup>, V. Zaccolo<sup>23</sup>, C. Zampolli<sup>34</sup>, H.J.C. Zanoli<sup>62</sup>, N. Zardoshti<sup>34</sup>, A. Zarochentsev<sup>113</sup>, P. Závada<sup>66</sup>, N. Zaviyalov<sup>109</sup>, M. Zhalov<sup>99</sup>, B. Zhang<sup>7</sup>, S. Zhang<sup>40</sup>, Y. Zhang<sup>129</sup>, W. Zhang<sup>129</sup>, W. Zhang<sup>129</sup>, W. Zhang<sup>130</sup>, J. Zhui<sup>131</sup>, N. Zhigareva<sup>93</sup>, D. Zhou<sup>7</sup>, V. Zhang<sup>130</sup>, J. Zhui<sup>108</sup>, J. 
   X. Zhang <sup>7</sup>, Y. Zhang <sup>129</sup>, V. Zherebchevskii <sup>113</sup>, Y. Zhi <sup>11</sup>, N. Zhigareva <sup>93</sup>, D. Zhou <sup>7</sup>, Y. Zhou <sup>90</sup>, J. Zhu <sup>108,7</sup>, Y. Zhu <sup>7</sup>, G. Zinovjev <sup>3,I</sup>, N. Zurlo <sup>141,58</sup>
        <sup>1</sup> A.I. Alikhanyan National Science Laboratory (Yerevan Physics Institute) Foundation, Yerevan, Armenia
      <sup>2</sup> AGH University of Science and Technology, Cracow, Poland
      <sup>3</sup> Bogolyubov Institute for Theoretical Physics, National Academy of Sciences of Ukraine, Kiev, Ukraine
      <sup>4</sup> Bose Institute, Department of Physics and Centre for Astroparticle Physics and Space Science (CAPSS), Kolkata, India
```

⁵ Budker Institute for Nuclear Physics, Novosibirsk, Russia

⁶ California Polytechnic State University, San Luis Obispo, CA, United States

⁷ Central China Normal University, Wuhan, China

⁸ Centro de Aplicaciones Tecnológicas y Desarrollo Nuclear (CEADEN), Havana, Cuba

⁹ Centro de Investigación y de Estudios Avanzados (CINVESTAV), Mexico City and Mérida, Mexico

¹⁰ Chicago State University, Chicago, IL, United States

¹¹ China Institute of Atomic Energy, Beijing, China

¹² Chungbuk National University, Cheongju, Republic of Korea

¹³ Comenius University Bratislava, Faculty of Mathematics, Physics and Informatics, Bratislava, Slovakia

¹⁴ COMSATS University Islamabad, Islamabad, Pakistan

¹⁵ Creighton University, Omaha, NE, United States

¹⁶ Department of Physics, Aligarh Muslim University, Aligarh, India

¹⁷ Department of Physics, Pusan National University, Pusan, Republic of Korea

¹⁸ Department of Physics, Sejong University, Seoul, Republic of Korea

¹⁹ Department of Physics, University of California, Berkeley, CA, United States

- ²⁰ Department of Physics, University of Oslo, Oslo, Norway
- ²¹ Department of Physics and Technology, University of Bergen, Bergen, Norway
- ²² Dipartimento di Fisica dell'Università and Sezione INFN, Cagliari, Italy
- ²³ Dipartimento di Fisica dell'Università and Sezione INFN, Trieste, Italy
- ²⁴ Dipartimento di Fisica dell'Università and Sezione INFN, Turin, Italy
- ²⁵ Dipartimento di Fisica e Astronomia dell'Università and Sezione INFN, Bologna, Italy
- ²⁶ Dipartimento di Fisica e Astronomia dell'Università and Sezione INFN, Catania, Italy
- ²⁷ Dipartimento di Fisica e Astronomia dell'Università and Sezione INFN, Padova, Italy
- ²⁸ Dipartimento di Fisica e Nucleare e Teorica, Università di Pavia, Pavia, Italy
- ²⁹ Dipartimento di Fisica 'E.R. Caianiello' dell'Università and Gruppo Collegato INFN, Salerno, Italy
- ³⁰ Dipartimento DISAT del Politecnico and Sezione INFN, Turin, Italy
- ³¹ Dipartimento di Scienze e Innovazione Tecnologica dell'Università del Piemonte Orientale and INFN Sezione di Torino, Alessandria, Italy
- ³² Dipartimento di Scienze MIFT, Università di Messina, Messina, Italy
- ³³ Dipartimento Interateneo di Fisica 'M. Merlin' and Sezione INFN, Bari, Italy
- ³⁴ European Organization for Nuclear Research (CERN), Geneva, Switzerland
- ³⁵ Faculty of Electrical Engineering, Mechanical Engineering and Naval Architecture, University of Split, Split, Croatia
- ³⁶ Faculty of Engineering and Science, Western Norway University of Applied Sciences, Bergen, Norway
- ³⁷ Faculty of Nuclear Sciences and Physical Engineering, Czech Technical University in Prague, Prague, Czech Republic
- 38 Faculty of Science, P.J. Šafárik University, Košice, Slovakia
- ³⁹ Frankfurt Institute for Advanced Studies, Johann Wolfgang Goethe-Universität Frankfurt, Frankfurt, Germany
- ⁴⁰ Fudan University, Shanghai, China
- ⁴¹ Gangneung-Wonju National University, Gangneung, Republic of Korea
- ⁴² Gauhati University, Department of Physics, Guwahati, India
- ⁴³ Helmholtz-Institut für Strahlen- und Kernphysik, Rheinische Friedrich-Wilhelms-Universität Bonn, Bonn, Germany
- 44 Helsinki Institute of Physics (HIP), Helsinki, Finland
- ⁴⁵ High Energy Physics Group, Universidad Autónoma de Puebla, Puebla, Mexico
- ⁴⁶ Hiroshima University, Hiroshima, Japan
- ⁴⁷ Hochschule Worms, Zentrum für Technologietransfer und Telekommunikation (ZTT), Worms, Germany
- ⁴⁸ Horia Hulubei National Institute of Physics and Nuclear Engineering, Bucharest, Romania
- ⁴⁹ Indian Institute of Technology Bombay (IIT), Mumbai, India
- ⁵⁰ Indian Institute of Technology Indore, Indore, India
- ⁵¹ Indonesian Institute of Sciences, Jakarta, Indonesia
- ⁵² INFN, Laboratori Nazionali di Frascati, Frascati, Italy
- 53 INFN. Sezione di Bari, Bari, Italy
- ⁵⁴ INFN, Sezione di Bologna, Bologna, Italy
- ⁵⁵ INFN, Sezione di Cagliari, Cagliari, Italy
- ⁵⁶ INFN, Sezione di Catania, Catania, Italy
- 57 INFN, Sezione di Padova, Padova, Italy
- ⁵⁸ INFN, Sezione di Pavia, Pavia, Italy
- ⁵⁹ INFN, Sezione di Torino, Turin, Italy
- 60 INFN, Sezione di Trieste, Trieste, Italy
- 61 Inha University, Incheon, Republic of Korea
- ⁶² Institute for Gravitational and Subatomic Physics (GRASP), Utrecht University/Nikhef, Utrecht, Netherlands
- 63 Institute for Nuclear Research, Academy of Sciences, Moscow, Russia
- 64 Institute of Experimental Physics, Slovak Academy of Sciences, Košice, Slovakia
- ⁶⁵ Institute of Physics, Homi Bhabha National Institute, Bhubaneswar, India
- ⁶⁶ Institute of Physics of the Czech Academy of Sciences, Prague, Czech Republic
- ⁶⁷ Institute of Space Science (ISS), Bucharest, Romania
- 68 Institut für Kernphysik, Johann Wolfgang Goethe-Universität Frankfurt, Frankfurt, Germany
- 69 Instituto de Ciencias Nucleares, Universidad Nacional Autónoma de México, Mexico City, Mexico
- 70 Instituto de Física, Universidade Federal do Rio Grande do Sul (UFRGS), Porto Alegre, Brazil
- 71 Instituto de Física, Universidad Nacional Autónoma de México, Mexico City, Mexico
- 72 iThemba LABS, National Research Foundation, Somerset West, South Africa
- 73 Jeonbuk National University, Jeonju, Republic of Korea
- 74 Johann-Wolfgang-Goethe Universität Frankfurt Institut für Informatik, Fachbereich Informatik und Mathematik, Frankfurt, Germany
- 75 Joint Institute for Nuclear Research (JINR), Dubna, Russia
- 76 Korea Institute of Science and Technology Information, Daejeon, Republic of Korea
- ⁷⁷ KTO Karatay University, Konya, Turkey
- ⁷⁸ Laboratoire de Physique des 2 Infinis, Irène Joliot-Curie, Orsay, France
- ⁷⁹ Laboratoire de Physique Subatomique et de Cosmologie, Université Grenoble-Alpes, CNRS-IN2P3, Grenoble, France
- ⁸⁰ Lawrence Berkeley National Laboratory, Berkeley, CA, United States
- ⁸¹ Lund University Department of Physics, Division of Particle Physics, Lund, Sweden
- 82 Moscow Institute for Physics and Technology, Moscow, Russia
- 83 Nagasaki Institute of Applied Science, Nagasaki, Japan
- ⁸⁴ Nara Women's University (NWU), Nara, Japan
- 85 National and Kapodistrian University of Athens, School of Science, Department of Physics, Athens, Greece
- 86 National Centre for Nuclear Research, Warsaw, Poland
- ⁸⁷ National Institute of Science Education and Research, Homi Bhabha National Institute, Jatni, India
- ⁸⁸ National Nuclear Research Center, Baku, Azerbaijan
- ⁸⁹ National Research Centre Kurchatov Institute, Moscow, Russia
- 90 Niels Bohr Institute, University of Copenhagen, Copenhagen, Denmark
- $^{\rm 91}$ Nikhef, National institute for subatomic physics, Amsterdam, Netherlands
- 92 NRC Kurchatov Institute IHEP, Protvino, Russia
- 93 NRC «Kurchatov»Institute ITEP, Moscow, Russia
- 94 NRNU Moscow Engineering Physics Institute, Moscow, Russia
- 95 Nuclear Physics Group, STFC Daresbury Laboratory, Daresbury, United Kingdom
- ⁹⁶ Nuclear Physics Institute of the Czech Academy of Sciences, Řež u Prahy, Czech Republic
- 97 Oak Ridge National Laboratory, Oak Ridge, TN, United States
- 98 Ohio State University, Columbus, OH, United States
- ⁹⁹ Petersburg Nuclear Physics Institute, Gatchina, Russia

- ¹⁰⁰ Physics department, Faculty of science, University of Zagreb, Zagreb, Croatia
- ¹⁰¹ Physics Department, Panjab University, Chandigarh, India
- 102 Physics Department, University of Jammu, Jammu, India
- 103 Physics Department, University of Rajasthan, Jaipur, India
- ¹⁰⁴ Physikalisches Institut, Eberhard-Karls-Universität Tübingen, Tübingen, Germany
- ¹⁰⁵ Physikalisches Institut, Ruprecht-Karls-Universität Heidelberg, Heidelberg, Germany
- ¹⁰⁶ Physik Department, Technische Universität München, Munich, Germany
- 107 Politecnico di Bari and Sezione INFN, Bari, Italy
- 108 Research Division and ExtreMe Matter Institute EMMI, GSI Helmholtzzentrum für Schwerionenforschung GmbH, Darmstadt, Germany
- 109 Russian Federal Nuclear Center (VNIIEF), Sarov, Russia
- ¹¹⁰ Saha Institute of Nuclear Physics, Homi Bhabha National Institute, Kolkata, India
- ¹¹¹ School of Physics and Astronomy, University of Birmingham, Birmingham, United Kingdom
- 112 Sección Física, Departamento de Ciencias, Pontificia Universidad Católica del Perú, Lima, Peru
- ¹¹³ St. Petersburg State University, St. Petersburg, Russia
- 114 Stefan Meyer Institut für Subatomare Physik (SMI), Vienna, Austria
- 115 SUBATECH, IMT Atlantique, Université de Nantes, CNRS-IN2P3, Nantes, France
- 116 Suranaree University of Technology, Nakhon Ratchasima, Thailand
- 117 Technical University of Košice, Košice, Slovakia
- 118 The Henryk Niewodniczanski Institute of Nuclear Physics, Polish Academy of Sciences, Cracow, Poland
- 119 The University of Texas at Austin, Austin, TX, United States
- 120 Universidad Autónoma de Sinaloa, Culiacán, Mexico
- ¹²¹ Universidade de São Paulo (USP), São Paulo, Brazil
- ¹²² Universidade Estadual de Campinas (UNICAMP), Campinas, Brazil
- 123 Universidade Federal do ABC, Santo Andre, Brazil
- ¹²⁴ University of Cape Town, Cape Town, South Africa
- ¹²⁵ University of Houston, Houston, TX, United States
- ¹²⁶ University of Jyväskylä, Jyväskylä, Finland
- ¹²⁷ University of Kansas, Lawrence, KS, United States ¹²⁸ University of Liverpool, Liverpool, United Kingdom
- 129 University of Science and Technology of China, Hefei, China
- 130 University of South-Eastern Norway, Tonsberg, Norway
- ¹³¹ University of Tennessee, Knoxville, TN, United States
- ¹³² University of the Witwatersrand, Johannesburg, South Africa
- 133 University of Tokyo, Tokyo, Japan
- ¹³⁴ University of Tsukuba, Tsukuba, Japan
- 135 University Politehnica of Bucharest, Bucharest, Romania
- 136 Université Clermont Auvergne, CNRS/IN2P3, LPC, Clermont-Ferrand, France
- 137 Université de Lyon, CNRS/IN2P3, Institut de Physique des 2 Infinis de Lyon, Lyon, France
- ¹³⁸ Université de Strasbourg, CNRS, IPHC UMR 7178, F-67000 Strasbourg, France, Strasbourg, France
- 139 Université Paris-Saclay Centre d'Etudes de Saclay (CEA), IRFU, Départment de Physique Nucléaire (DPhN), Saclay, France
- 140 Università degli Studi di Foggia, Foggia, Italy
- ¹⁴¹ Università di Brescia, Brescia, Italy
- ¹⁴² Variable Energy Cyclotron Centre, Homi Bhabha National Institute, Kolkata, India
- 143 Warsaw University of Technology, Warsaw, Poland
- ¹⁴⁴ Wayne State University, Detroit, MI, United States
- ¹⁴⁵ Westfälische Wilhelms-Universität Münster, Institut für Kernphysik, Münster, Germany
- ¹⁴⁶ Wigner Research Centre for Physics, Budapest, Hungary
- ¹⁴⁷ Yale University, New Haven, CT, United States
- ¹⁴⁸ Yonsei University, Seoul, Republic of Korea
- ^I Deceased.
- Il Also at: Italian National Agency for New Technologies, Energy and Sustainable Economic Development (ENEA), Bologna, Italy.
- III Also at: Dipartimento DET del Politecnico di Torino, Turin, Italy.
- IV Also at: M.V. Lomonosov Moscow State University, D.V. Skobeltsyn Institute of Nuclear, Physics, Moscow, Russia.
- ^V Also at: Department of Applied Physics, Aligarh Muslim University, Aligarh, India.
- VI Also at: Institute of Theoretical Physics, University of Wroclaw, Poland,
- VII Also at: University of Kansas, Lawrence, Kansas, United States.