

Selective One-Pot Syntheses of Mixed Silicon-Germanium Heteroadamantane Clusters

Benedikt Köstler,^[a] Michael Bolte,^[a] Hans-Wolfram Lerner,^[a] and Matthias Wagner^{*[a]}

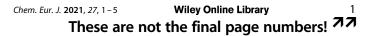
Abstract: Si_xGe_y alloys are emerging materials for modern semiconductor technology. Well-defined model systems of the bulk structures aid in understanding their intrinsic characteristics. Three such model clusters have now been realized in the form of the Si_xGe_y heteroadamantanes [0], [1], and [2] through selective one-pot syntheses starting from Me₂GeCl₂, $Si_2Cl_{6'}$, and $[nBu_4N]Cl$. Compound [0] contains six GeMe₂ and four SiSiCl₃ vertices, whereas one and two of the GeMe₂ groups are replaced by SiCl₂ moieties in compounds [1] and [2], respectively. Chloride-ion-mediated rearrangement quantitatively converts [2] into [1] at room temperature and finally into [0] at 60 °C, which is not only remarkable in view of the rigidity of these cage structures but also sheds light on the assembly mechanism.

Introduction

Bulk silicon is the materials basis of semiconductor technology. For the deposition of silicon thin films, oligosilanes have been intensively studied and used as volatile precursors.^[1] Marschner's sila-adamantane [A] is a substructure of bulk cubic silicon and a particularly fine example of a large, monodisperse oligosilane (Figure 1a).^[2] The incorporation of Ge atoms into bulk silicon can lead to Si_xGe_y alloys with unprecedented optoelectronic properties of exceptional promise.^[3] To fully exploit the potential of this class of materials, deeper insight into fundamentally important phenomena, such as σ -electron conjugation,^[4] would be desirable and can best be gained by studying well-defined molecular model systems. Apart from Kouvetakis' perhydrogenated single-source Si_xGe_y precursors, which have been successfully used for the CVD of corresponding mixed semiconductors,^[5,6] only few examples of complex

 [a] M. Sc. B. Köstler, Dr. M. Bolte, Dr. H.-W. Lerner, Prof. Dr. M. Wagner Institut für Anorganische Chemie Goethe-Universität Frankfurt Max-von-Laue-Straße 7 60438 Frankfurt am Main (Germany) E-mail: Matthias.Wagner@chemie.uni-frankfurt.de
Supporting information for this article is available on the WWW under

 https://doi.org/10.1002/chem.202102732
© 2021 The Authors. Chemistry - A European Journal published by Wiley-VCH GmbH. This is an open access article under the terms of the Creative Commons Attribution Non-Commercial NoDerivs License, which permits use and distribution in any medium, provided the original work is properly cited, the use is non-commercial and no modifications or adaptations are made.



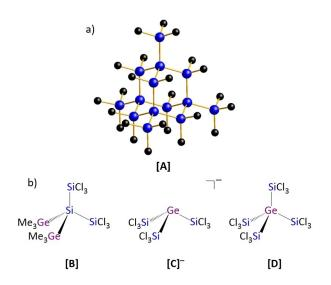


Figure 1. a) Solid-state structure of Marschner's sila-adamantane [A] (Si: blue, CH₃: black). b) Schematic representations of the Si_xGe_y oligomers [B], [C]⁻, and [D].

(polycyclic) Si_xGe_y oligomers are known to-date, making a systematic assessment of their properties difficult.^[7-14] In this regard, the *neo*-Si₃Ge₂ structure **[B]** (Figure 1b) is noteworthy, which was obtained by the du Mont group from Me₃GeCl and HSiCl₃/NEt₃ (Benkeser reagent).^[15,16] The analogous reaction with Me₂GeCl₂ led to the double silylation product Me₂Ge(SiCl₃)₂. Recently, our group succeeded in synthesizing germanide **[C]**⁻ from GeCl₄ and the alternative trichlorosilylation system Si₂Cl₆/ Cl⁻,^[17-20] which disproportionates into SiCl₄ and the actual reactive intermediate [SiCl₃]⁻; treatment of **[C]**⁻ with AlCl₃ gave the *neo*-Si₄Ge species **[D]**.^[21]

Herein, we describe reactions of Me_2GeCl_2 with the Si_2Cl_6/Cl^- system and show that, in striking contrast to du Mont's results with the Benkeser reagent, three structurally defined Si_xGe_y heteroadamantanes, [0], [1], and [2], become accessible in good yields, which can be regarded as long-sought model systems of Si_xGe_y alloys (see Figure 2 for the molecular structures and an explanation of the numbering scheme).

Results and Discussion

Syntheses and reactivities of the heteroadamantanes [0], [1], and [2]

All reactions were carried out in CH_2CI_2 or CD_2CI_2 . Our initial experiments with Me_2GeCI_2 , Si_2CI_6 , and cat. [nBu_4N]Cl using the

Communication doi.org/10.1002/chem.202102732



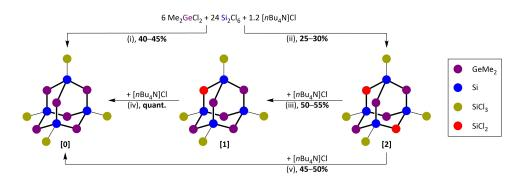


Figure 2. Syntheses of the Si_xGe_y heteroadamantanes **[0]**, **[1]**, and **[2]** from Me₂GeCl₂ and the Si₂Cl₆/Cl⁻ system in CH₂Cl₂. Note that the reactions are catalytic in [*n*Bu₄N]Cl; in practice ca. 1 equiv. was used. The compound numbers **[X]** refer to the number, *X*, of SiCl₂ vertices incorporated into the cluster core instead of GeMe₂ vertices (ideal number of the latter: 6 in **[0]**). (i) 1: room temperature, 4 h; 2: removal of SiCl₄; 3: 60 °C, 6 d. (ii) room temperature, 13 d, in-situ crystallization from an unstirred mixture. (iii) room temperature, 6 d, with stirring. (iv) 60 °C, 2 d. (v) 60 °C, 4.5 d.

theoretically required stoichiometry for the formation of the Si_8Ge_6 heteroadamantane [0] (i.e., Me_2GeCl_2/Si_2Cl_6 6:16; see Figure S1 in the Supporting Information for the atom and electron count) gave the target compound in 20% yield. Further optimization of the reaction conditions led to the following protocol for the synthesis of [0]: in a one-pot procedure, a Me_2GeCl_2/Si_2Cl_6 6:24 mixture was first stored at room temperature for 4 h, evaporated to remove the released $SiCl_4$, re-dissolved, and heated to 60 °C for 6 d.

Heteroadamantane [0] then crystallized from the solution and was isolated in 40-45% yield (see below for a rationale of the modified stoichiometry). Single crystals of a second heteroadamantane, the Si₁₀Ge₄ species [2], grew and were isolated after 13 d in 25-30% yield, when a 6:24 mixture of Me_2GeCl_2/Si_2Cl_6 was stored at room temperature without stirring. Compared to [0], in [2] two GeMe₂ vertices at opposite positions of the cluster are replaced by SiCl₂ groups. A further increase in the crystallization time caused an increasing contamination of the crystal crop by a third heteroadamantane, the Si₉Ge₅ derivative [1], in which only one of the six GeMe₂ vertices of [0] is exchanged for SiCl₂. Marschner prepared silaadamantane [A], the close molecular relative to [0], [1], and [2], in a fundamentally different way by a reaction inspired by Schleyer's adamantane synthesis (8 steps from SiCl₄ and Me₃SiLi, 17% overall yield).^[2,9]

How are the formations of [0], [1], and [2] interrelated? While pure [2] is stable over weeks in CH_2Cl_2 at room temperature, NMR monitoring proved that a continuous conversion $[2]\rightarrow[1]\rightarrow[0]$ is possible in the presence of $[nBu_4N]Cl$ (quantitative with respect to $GeMe_2$ fragments; Figure S2): Reaction $[2]\rightarrow[1]$ already takes place at room temperature, whereas reaction $[1]\rightarrow[0]$ requires prolonged heating at 60 °C. This temperature dependence allows the selective synthesis of [1] from [2] in 50–55 % yield after workup (Figure 2). Isolation of [2] is thus only possible if [2] is allowed to escape rearrangement by crystallization. Upon going from [2] to [1] and [0], dichlorosilylenes (SiCl₂) are extruded from the cluster cores and dimethylgermylenes (GeMe₂) are incorporated. Formal cyclocondensation of 6 SiCl₂ moieties would give perchlorinated cyclohexasilane, which was indeed detected by ²⁹Si NMR spectroscopy in the form of $[cyclo-Si_6CI_{12} \cdot 2CI]^{2-,[22-26]}$ The GeMe₂ fragments, in turn, must originate from cannibalized heteroadamantanes [2] and [1].

The following conclusions can be drawn: i) the assembly of **[0]** most likely involves Si-enriched **[2]** as a key intermediate, which explains why the best yields of **[0]** are obtained when the starting materials are combined in the stoichiometry theoretically required for the synthesis of **[2]** (Figure S1). ii) Since the sequence **[2]** \rightarrow **[1]** \rightarrow **[0]** cannot be reversed by heating of **[0]** with [*n*Bu₄N]Cl and SiCl₄ or Si₂Cl₆, it apparently represents the downhill pathway to the thermodynamically most favorable species. iii) The reaction critically depends on certain properties peculiar to Ge, because the use of Me₂SiCl₂ instead of Me₂GeCl₂ does not lead to the corresponding Si₁₄ heteroadamantane (Me₂SiCl₂ rather behaved as an innocent bystander of the Cl⁻ induced Si₂Cl₆ disproportionation⁽¹⁷⁾).

X-ray crystal structure analysis of the heteroadamantanes [0], [1], and [2]

Compound **[0]** crystallizes from CH₂Cl₂ as C_1 -symmetric solvate **[0]** · CH₂Cl₂.^[27] The heteroadamantane cluster core is built of six Ge and four Si vertices, arranged in a perfectly alternating manner (Figure 3a). The valences of each Ge or Si vertex are saturated by two Me groups or one SiCl₃ substituent, respectively. Thus, **[0]** combines the structural motifs of *neo*-pentatetrelanes and (fused) cyclohexatetrelanes, both of which are frequently encountered in products of Si₂Cl₆ disproportionation (e.g., [*cyclo*-Si₆Cl₁₂ · 2Cl]²⁻ and Si(SiCl₃)₄).^[23,28,29] The average Si–Ge bond length of **[0]** (2.395 Å) is essentially the same as that determined for SiGe alloy in the bulk phase (2.398 Å).^[30]

In the solid state, the molecules of [2] and [1] are located on a threefold rotation axis and a mirror plane, respectively. The GeMe₂ groups are disordered with SiCl₂ moleties. Structure refinement gave the best figures-of-merit when the sum of site occupation factors of all GeMe₂ groups was constrained to 4 (rather than 5 or 6) in the case of [2] and 5 (rather than 4 or 6) in the case of [1] (see the Supporting Information for more details). X-ray analysis thus supports the proposed molecular Communication doi.org/10.1002/chem.202102732

Chemistry Europe European Chemical Societies Publishing

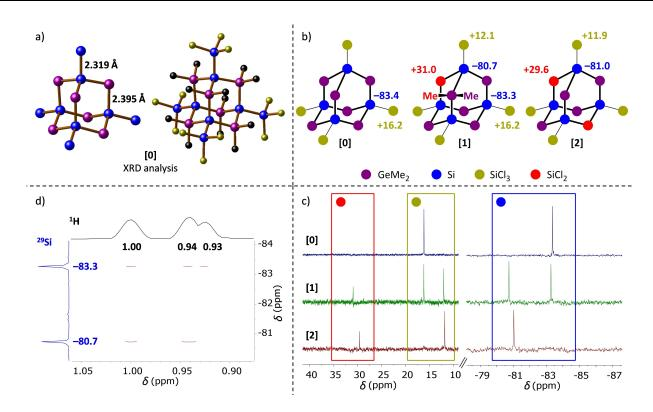


Figure 3. a) Solid-state structure of **[0]** (Si: blue, Ge: purple, Cl: yellow-green, CH₃: black); Si₈Ge₆ core (left), complete structure (right). b) Schematic representations of **[0]**, **[1]**, and **[2]** with ²⁹Si NMR chemical shift values given for comparison. c) Sections of the ²⁹Si¹H} NMR spectra of **[0]**, **[1]**, and **[2]** in CD₂Cl₂. d) ²⁹Si¹H HMBC NMR spectrum of **[1]** to prove the proposed structure containing 3 (2) magnetically inequivalent kinds of Me groups (quaternary Si vertices) in the molecule (CD₂Cl₂).

structures of [1] and [2], but the proof could only be gained in combination with NMR spectroscopy.

NMR spectroscopic characterization of the heteroadamantanes [0], [1], and [2]

The Me groups of **[0]** give rise to one ¹H (0.91 ppm) and one ¹³C NMR signal (2.6 ppm); the ²⁹Si{¹H} NMR spectrum is characterized by two resonances at -83.4 (*Si*SiCl₃) and 16.2 ppm (Si*Si*Cl₃; Figure 3b,c). The number of signals is in line with an average T_d symmetry of **[0]** in solution, and the ²⁹Si chemical shift values agree with those of the reference compounds **[B]** (-84.2 ppm, *Si*SiCl₃; 17.2 ppm, Si*Si*Cl₃)^[15] and Si(SiCl₃)₄ (-80.9 ppm, *Si*SiCl₃; 3.5 ppm, Si*Si*Cl₃).^[28] A ²⁹Si/¹H HMBC NMR experiment on **[0]** gave a pronounced crosspeak between the signals at -83.4 ppm (²⁹Si) and 0.91 ppm (¹H), in line with the direct Si(quart)–GeMe₂ bond that is the principal interaction within the heteroadamantane scaffold.

Compound [2] (point group D_{2d}) retains high symmetry and thus chemically equivalent Me groups, but the corresponding shift values, $\delta({}^{1}H) = 1.03$ ppm and $\delta({}^{13}C) = 1.6$ ppm, differ slightly from those of [0]. Three signals are detectable in the ${}^{29}Si{}^{1}H$ } NMR spectrum, two of them (-81.0 ppm, *SiSiCl*₃; 11.9 ppm, Si*SiCl*₃) appear in the same ranges as the two resonances of [0], the third one is assignable to the SiCl₂ centers (29.6 ppm; Figure 3b, c). Crosspeaks are observed between the GeMe₂ and SiSiCl₃ as well as SiCl₂ signals in the ${}^{29}Si/{}^{1}H$ HMBC NMR spectrum of [2].

Compound [1] (point group $C_{2\nu}$) shows three ¹H NMR resonances with integral values of 6H, 12H, and 12H. The five signals visible in the ²⁹Si{¹H} NMR spectrum can be assigned to two chemically inequivalent *Si*SiCl₃ units (-80.7, -83.3 ppm), two inequivalent SiSiCl₃ moieties (16.2, 12.1 ppm), and one SiCl₂ vertex (31.0 ppm; Figure 3b,c). Importantly, the *Si*SiCl₃ signal at -80.7 ppm shows only crosspeaks to the two more intense proton resonances in the ²⁹Si/¹H HMBC NMR spectrum, whereas the signal at -83.3 ppm couples to all Me groups present in [1] and consequently corresponds to the two quaternary Si atoms that are linked to the unique GeMe₂ group (Figure 3d).

Conclusion

In summary, time- and cost-efficient one-pot syntheses of Si_8Ge_6 , Si_9Ge_5 , and $Si_{10}Ge_4$ heteroadamantanes [0], [1], and [2] from the simple, commercially available building blocks Me_2GeCl_2 , Si_2Cl_6 , and $[nBu_4N]Cl$ have been disclosed. The clusters obtained are subunits of bulk cubic Si_xGe_y alloys with the advantage of containing the two elements in different stoichiometries. Theory predicts that a Si_{10} cluster is already large enough to exhibit representative features of Si nanoparticles.^[31] We therefore conclude that our Si_xGe_y heteroadamantanes help to bridge the gap between small Si_xGe_y

Chem. Eur. J. 2021, 27, 1–5 www.chemeurj.org 3 These are not the final page numbers!



molecules, such as [B] and [D], and more-extended Si_xGe_v nanoclusters. The effects of doping the adamantane scaffold with varying numbers of Si and Ge atoms have so far been studied only theoretically. Considerable consequences for the optoelectronic properties of the individual compounds have been predicted^[32-34] and can now be experimentally confirmed (cf. optical band gaps of 4.35, 4.43, and 4.56 eV for [0], [1], and [2], respectively; Table S2). According to works of Tamao et al.,^[35] the all-anti conformation of pairs of SiCl₃ substituents in [0], [1], and [2] should result in pronounced σ -conjugation, thereby rendering our heteroadamantanes suitable building blocks for the fabrication of Si_xGe_v-based molecular wires.^[36] The fact that [0], [1], and [2] carry exohedral SiCl₃ substituents should be of benefit in this context. Thus, similar to the discovery of carbonaceous diamondoids and the elaboration of their remarkably high application potential,^[37-39] the successful synthesis of [0], [1], and [2] is expected to pave the way to novel and useful Si_xGe_v nanostructures.

Acknowledgements

The authors are grateful to Evonik Operations GmbH, Rheinfelden (Germany), for the generous donation of Si₂Cl₆ and GeCl₄. Open Access funding enabled and organized by Projekt DEAL.

Conflict of Interests

B.K., H.-W.L., and M.W. are inventors on patent application PCT/ DE2021 100470 submitted by Johann Wolfgang Goethe-Universität, which covers the synthesis and use of [0], [1], and [2].

Keywords: cluster compounds · germanium · rearrangements · SiGe alloys · silicon

- [1] M. A. Brook, Silicon in Organic, Organometallic, and Polymer Chemistry, Wiley, New York, 2000.
- [2] J. Fischer, J. Baumgartner, C. Marschner, Science 2005, 310, 825.
- [3] E. M. T. Fadaly, A. Dijkstra, J. R. Suckert, D. Ziss, M. A. J. van Tilburg, C. Mao, Y. Ren, V. T. van Lange, K. Korzun, S. Kölling, M. A. Verheijen, D. Busse, C. Rödl, J. Furthmüller, F. Bechstedt, J. Stangl, J. J. Finley, S. Botti, J. E. M. Haverkort, E. P. A. M. Bakkers, Nature 2020, 580, 205-209.
- [4] R. D. Miller, J. Michl, Chem. Rev. 1989, 89, 1359-1410.
- [5] C. J. Ritter, C. Hu, A. V. G. Chizmeshya, J. Tolle, D. Klewer, I. S. T. Tsong, J. Kouvetakis, J. Am. Chem. Soc. 2005, 127, 9855-9864.
- [6] A. V. G. Chizmeshya, C. J. Ritter, C. Hu, J. B. Tice, J. Tolle, R. A. Nieman, I. S. T. Tsong, J. Kouvetakis, J. Am. Chem. Soc. 2006, 128, 6919-6930.
- [7] L. Klemmer, V. Huch, A. Jana, D. Scheschkewitz, Chem. Commun. 2019, 55, 10100-10103.
- [8] V. Y. Lee, K. Takanashi, T. Matsuno, M. Ichinohe, A. Sekiguchi, Appl. Organomet. Chem. 2010, 24, 834-836.
- [9] L. Albers, S. Rathjen, J. Baumgartner, C. Marschner, T. Müller, J. Am. Chem. Soc. 2016, 138, 6886-6892.

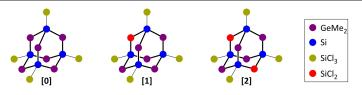
- [10] A. Schnepf, Chem. Commun. 2007, 4, 192-194.
- K. M. Baines, K. A. Mueller, T. K. Sham, Can. J. Chem. 1992, 70, 2884-[11] 2886
- [12] S. M. I. Al-Rafia, A. C. Malcolm, R. McDonald, M. J. Ferguson, E. Rivard, Angew. Chem. Int. Ed. 2011, 50, 8354-8357; Angew. Chem. 2011, 123, 8504-8507.
- [13] M. Waibel, C. B. Benda, B. Wahl, T. F. Fässler, Chem. Eur. J. 2011, 17, 12928-12931.
- [14] H. Wagner, J. Baumgartner, T. Müller, C. Marschner, J. Am. Chem. Soc. 2009, 131, 5022-5023
- [15] L. Müller, W.-W. du Mont, F. Ruthe, P. G. Jones, H. C. Marsmann, J. Organomet. Chem. 1999, 579, 156-163.
- [16] R. A. Benkeser, Acc. Chem. Res. 1971, 4, 94-100.
- [17] J. Teichmann, M. Wagner, Chem. Commun. 2018, 54, 1397–1412.
- [18] J. Teichmann, M. Bursch, B. Köstler, M. Bolte, H.-W. Lerner, S. Grimme, M. Wagner, Inorg. Chem. 2017, 56, 8683-8688.
- [19] I. Georg, M. Bursch, J. B. Stückrath, E. Alig, M. Bolte, H.-W. Lerner, S. Grimme, M. Wagner, Angew. Chem. Int. Ed. 2020, 59, 16181-16187; Anaew, Chem. 2020, 132, 16315-16321.
- [20] I. Georg, J. Teichmann, M. Bursch, J. Tillmann, B. Endeward, M. Bolte, H.-W. Lerner, S. Grimme, M. Wagner, J. Am. Chem. Soc. 2018, 140, 9696-9708.
- [21] J. Teichmann, C. Kunkel, I. Georg, M. Moxter, T. Santowski, M. Bolte, H.-W. Lerner, S. Bade, M. Wagner, Chem. Eur. J. 2019, 25, 2740-2744.
- [22] S.-B. Choi, B.-K. Kim, P. Boudjouk, D. G. Grier, J. Am. Chem. Soc. 2001, 123, 8117-8118.
- [23] J. Tillmann, L. Meyer, J. I. Schweizer, M. Bolte, H.-W. Lerner, M. Wagner, M. C. Holthausen, Chem. Eur. J. 2014, 20, 9234-9239.
- [24] J. Tillmann, M. Moxter, M. Bolte, H.-W. Lerner, M. Wagner, Inorg. Chem. 2015, 54, 9611-9618.
- [25] J. Teichmann, B. Köstler, J. Tillmann, M. Moxter, R. Kupec, M. Bolte, H.-W. Lerner, M. Wagner, Z. Anorg. Allg. Chem. 2018, 644, 956-962.
- [26] J. Tillmann, F. Meyer-Wegner, A. Nadj, J. Becker-Baldus, T. Sinke, M. Bolte, M. C. Holthausen, M. Wagner, H.-W. Lerner, Inorg. Chem. 2012, 51, 8599-8606.
- [27] Deposition Numbers 2091220 (for [0]), 2091221 (for [1]), and 2091222 (for [2]) contain the supplementary crystallographic data for this paper. These data are provided free of charge by the joint Cambridge Crystallographic Data Centre and Fachinformationszentrum Karlsruhe Access Structures service.
- [28] F. Meyer-Wegner, A. Nadj, M. Bolte, N. Auner, M. Wagner, M.C. Holthausen, H.-W. Lerner, Chem. Eur. J. 2011, 17, 4715-4719.
- [29] J. Tillmann, J. H. Wender, U. Bahr, M. Bolte, H.-W. Lerner, M. C. Holthausen, M. Wagner, Angew. Chem. Int. Ed. 2015, 54, 5429-5433; Angew. Chem. 2015, 127, 5519-5523.
- [30] J. P. Dismukes, L. Ekstrom, R. J. Paff, J. Phys. Chem. 1964, 68, 3021-3027.
- [31] Y. Shiraishi, D. Robinson, Y. Ge, J. D. Head, J. Phys. Chem. C 2008, 112, 1819-1824.
- [32] F. K. Fotooh, M. Atashparvar, Russ. J. Phys. Chem. B 2019, 13, 1-8.
- [33] O. Lehtonen, D. Sundholm, Phys. Rev. B 2006, 74, 045433
- [34] F. Marsusi, K. Mirabbaszadeh, G. Ali Mansoori, Physica E 2009, 41, 1151-1156.
- [35] H. Tsuji, M. Terada, A. Toshimitsu, K. Tamao, J. Am. Chem. Soc. 2003, 125, 7486-7487.
- [36] F. Pichierri, Chem. Phys. Lett. 2006, 421, 319-323.
- [37] V. Georgakilas, J. A. Perman, J. Tucek, R. Zboril, Chem. Rev. 2015, 115, 4744-4822.
- [38] M. A. Gunawan, J. C. Hierso, D. Poinsot, A. A. Fokin, N. A. Fokina, B. A. Tkachenko, P. R. Schreiner, New J. Chem. 2014, 38, 28-41.
- [39] H. Schwertfeger, A. A. Fokin, P. R. Schreiner, Angew. Chem. Int. Ed. 2008, 47, 1022-1036; Angew. Chem. 2008, 120, 1038-1053.

Manuscript received: July 28, 2021 Accepted manuscript online: August 13, 2021 Version of record online:

Chem. Eur. J. 2021, 27, 1-5

www.chemeurj.org These are not the final page numbers!

COMMUNICATION



Toward novel nanoclusters: The fourfold SiCl₃-substituted Si₄Ge₆ ([**0**]), Si₅Ge₅ ([**1**]), and Si₆Ge₄ ([**2**]) heteroadamatane cores are accessible directly from Me₂GeCl₂ and Si₂Cl₆/Cl⁻ in a

time- and cost-efficient synthesis. In a chloride ion-mediated rearrangement, [2] is converted into [1] at room temperature and into [0] at 60 °C.

M. Sc. B. Köstler, Dr. M. Bolte, Dr. H.-W. Lerner, Prof. Dr. M. Wagner*

1 – 5

Selective One-Pot Syntheses of Mixed Silicon-Germanium Heteroadamantane Clusters