

This work is licensed under a Creative Commons Attribution License (CC BY 4.0).

#### Monograph

urn:lsid:zoobank.org:pub:D495BCAE-9E03-4424-A01B-87F1CEB16B9C

# Faunal composition, diversity, and distribution of ants (Hymenoptera: Formicidae) of Dhofar Governorate, Oman, with updated list of the Omani species and remarks on zoogeography

Mostafa R. SHARAF <sup>10</sup> 1,\*, James K. WETTERER <sup>2</sup>, Amr A. MOHAMED <sup>3</sup> & Abdulrahman S. ALDAWOOD <sup>4</sup>

<sup>1,4</sup> Department of Plant Protection, College of Food and Agriculture Sciences,
 King Saud University, Riyadh, Kingdom of Saudi Arabia.
<sup>2</sup> Wilkes Honors College, Florida Atlantic University, Jupiter, FL, USA.
<sup>3</sup> Department of Entomology, Faculty of Science, Cairo University, PO Box 12613, Giza, Egypt.

\*Corresponding author: antsharaf@gmail.com; mosharaf@ksu.edu.sa <sup>2</sup>Email: wetterer@fau.edu

<sup>3</sup>Email: mamr@sci.cu.edu.eg <sup>4</sup>Email: aldawood@ksu.edu.sa

<sup>1</sup> urn:lsid:zoobank.org:author:E2A42091-0680-4A5F-A28A-2AA4D2111BF3
<sup>2</sup> urn:lsid:zoobank.org:author:CAECB042-24B6-4986-9471-BCAAB8E09D8D
<sup>3</sup> urn:lsid:zoobank.org:author:2146249B-5D01-484A-9270-A32B4CCDAF26
<sup>4</sup> urn:lsid:zoobank.org:author:477070A0-365F-4374-A48D-1C62F6BC15D1

**Abstract.** The Sultanate of Oman is a country on the southeastern corner of the Arabian Peninsula, near the intersection of the Afrotropical, Palaearctic, and Indomalayan biogeographic realms. We surveyed ants at 18 sites between 16 and 22 November 2017 using beating sheets, hand picking, Malaise traps, sifting trays, sweeping net, and light traps on the coastal plains and monsoon slopes of Dhofar Governorate in southwest Oman, an area that is relatively verdant due to its exposure to monsoons between June and September. We collected 37 ant species, including 11 species recorded for the first time from Oman: Camponotus diplopunctatus Emery, 1915, Cardiocondyla minutior Forel, 1899, Cardiocondyla wroughtonii (Forel, 1890), Carebara arabica (Collingwood & van Harten, 2001), Leptanilla islamica Baroni Urbani, 1977, Monomorium clavicorne André, 1881, Monomorium floricola (Jerdon, 1851), Monomorium sahlbergi Emery, 1898, Strumigenvs membranifera Emery, 1869, Anochetus sedilloti Emery, 1884, and Hypoponera ragusai (Emery, 1894). In total, 130 ant species are now known from Oman, including 53 from Dhofar. The known ants of Dhofar are primarily of Afrotropical origin (23 species, 43%), followed by Palearctic (20 species, 38%), and Indomalayan (4 species, 8%), and a single species from both the Malagasy and Neotropical Regions (1%). Five species (9%) are apparently endemic to Dhofar, Lepisiota dhofara Collingwood & Agosti, 1996, Lepisiota elbazi Sharaf & Hita Garcia, 2020, Crematogaster jacindae Sharaf & Hita Garcia, 2019, Meranoplus mosalahi Sharaf, 2019, and Nesomyrmex micheleae Sharaf, 2020. The zoogeography of the Omani ant fauna reflects a clear dominance of faunal elements from the Palearctic Region (68 species, 53%) followed by Afrotropical faunal elements (45 species, 34%), and five species that are broadly spread throughout both the Palearctic and the Afrotropical Regions (4%). There are nine species (6%) from the Indomalayan

Region, two species from the Neotropical Region (2%), *T. melanocephalum*, *C. emeryi*, and a single species *Ph. megacephala* (1%) from the Malagasy Region. The number of endemic species (15 species, 12%) is relatively low compared to the large geographical area of Oman and the broad diversity of habitats that characterizes the country.

Keywords. Afrotropical Region, faunal list, Middle East, new synonymy, Palearctic Region.

Sharaf M.R., Wetterer J.K., Mohamed A.A. & Aldawood A.S. 2022. Faunal composition, diversity, and distribution of ants (Hymenoptera: Formicidae) of Dhofar Governorate, Oman, with updated list of the Omani species and remarks on zoogeography. *European Journal of Taxonomy* 838: 1–106. https://doi.org/10.5852/ejt.2022.838.1925

#### Introduction

Ants are among the most highly abundant and ecologically significant faunal groups on Earth (Hölldobler & Wilson 1990, 1994; Andersen 2000). Patterns of ant diversity on the Arabian Peninsula, however, are well-documented only for parts of Saudi Arabia (Collingwood & Agosti 1996; Sharaf *et al.* 2018a, 2019, 2020a, 2021). For most other neighboring countries, records of ant taxa have been published primarily in a small-scale faunal studies and new species descriptions (e.g., Sharaf *et al.* 2016a, 2016b, 2017a, 2017b, 2017c, 2018a, 2019). In the present study, we surveyed ants of Dhofar, the largest governorate of the Sultanate of Oman (Fig. 1), and compiled records of all ant species known from Oman.

Oman is located on the southeastern corner of the Arabian Peninsula (Fig. 1), at the convergence of the Arabian Gulf and Arabian Sea in southwest Asia. The majority of Oman belongs to the central deserts of the Arabian Peninsula and the Rub al-Khali extends along the northern border of southern and central-western Oman. Our study sites, on the coastal plains and monsoon slopes of Dhofar Governorate in southwest Oman, however, have remarkable periods of verdancy: June–August, the Khareef, a wet period with high rates of vegetative growth; September–November, a transition period, when generative growth occurs with the peak flowering period; December–May, dry period when trees shed their leaves and plants enter dormancy (Allen 2016; CIAWF 2020).

Dhofar has a great diversity of natural habitats, including deserts and mountains with green forests that descend onto a flat plain with sandy beaches. Dhofar's coastal plain has fertile alluvial soil, well-watered by the southwest monsoon, with numerous freshwater springs that flow abundantly throughout the year. Hence, this part of Dhofar looks strikingly different from most parts of the Arabian Peninsula. Wooded mountain ranges, with many valleys cloaked in greenery from June to September each year, rising to ~1850 meters (Jebel Samhan), form a crescent there behind a long, narrow coastal plain, on which the provincial capital of Ṣalalah is located (Waterston & Pittaway 1991; Pederzani 2003; Al-Awadhi *et al.* 2011). The region includes unique botanical ecosystems that support rich floral diversity (Miller & Morris 1988; Mosti *et al.* 2006, 2012; El-Sheikh 2013; Patzelt 2014), and fauna characterized by a high degree of species endemism (Arnold 1980; Larsen & Larsen 1980; Cowie 1989; Waterston & Pittaway 1991; Schneider & Krupp 1993; Platia & Schimmel 1997; Taiti *et al.* 2000; Hausmann 2009; Pesenko & Pauly 2009; Šmíd 2010; Melnikov & Pierson 2012; Neubert & van Damme 2012; Ball 2014; Hájek & Reiter 2014; Ball *et al.* 2015; Sharaf & Aldawood 2019).

There is no previous inventory of the ant fauna of Dhofar, which has published records of just 21 ant species scattered in a few paper (Collingwood 1985; Collingwood & Agosti 1996; Sharaf *et al.* 2016a; Sharaf & Aldawood 2019), including descriptions of *Cataglyphis urens* Collingwood, 1985, *Lepisiota dhofara* Collingwood & Agosti, 1996, and *Meranoplus mosalahi* Sharaf, 2019.

The location of Oman in the southeastern region of the Arabian Peninsula is of particular interest because it is at the convergence of three zoogeographical realms, the Palearctic, Afrotropical, and Indomalayan

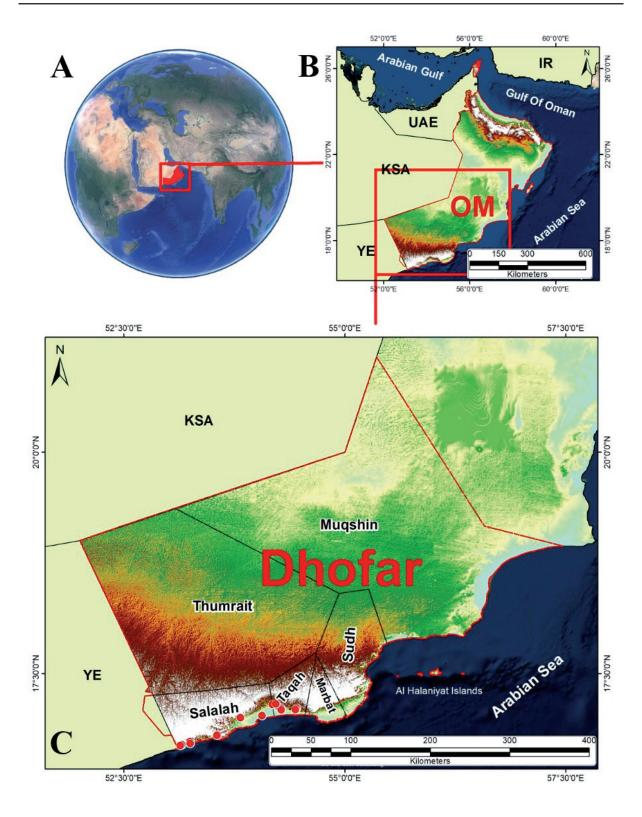


Fig. 1. A–B. Oman and adjacent continental land masses. C. Dhofar Governorate.

biogeographic regions (Cowie 1989; Waterston & Pittaway 1991). Faunal similarities to the Afrotropical Region (Polak & Verovnik 2009; Neubert & van Damme 2012; Ball 2014; Hájek & Reiter 2014) have been previously indicated for other taxa in Oman, but knowledge of the ant fauna of Oman included little information from Dhofar. The aims of the present work, therefore, are to compile the first comprehensive list of Dhofar ant species, evaluate the zoogeographical affinities, possible biological invasion, and the degree of endemism, and provide new ecological information on species habitats and distributions.

#### Material and methods

Between 16 and 22 November 2017, the senior author carried out a myrmecological inventory at 18 sites in Dhofar Governorate (Fig. 1, Table 1) covering major habitats of six regions on the coastal plains and monsoon slopes: Ayn Dirbat, Ayn Hamran, Ayn Razat, Ayn Sahlanot, Dhalkout Forest, and Salalah. Habitats included agricultural and native floral areas and forests in highland and lowland ecosystems. Collecting techniques involved vegetation beating, sweep nets, sifting soil and litter, light traps, Malaise traps, and direct hand collecting under tree bark, in decaying fruits, in rotten logs, and beneath rocks. Specimens were collected using an aspirator, preserved in 96% ethanol, mounted, and identified using the keys of Bolton (1980, 1987, 1994), Collingwood (1985), Collingwood & Agosti (1996), Collingwood et al. (2004), Sharaf & Aldawood (2013), and Sharaf et al. (2014, 2016a, 2016b, 2017a, 2017b, 2018a, 2018b, 2019, 2020a, 2021). Specimens were also compared with images of types and other specimens and are available on www.AntWeb.org.

#### **Abbreviations**

m = male

mw = minor worker

q = queen

s = soldier (major worker)

TL = Total length

w = worker or workers

#### **Collecting methods**

BS = Beating sheet HP = Hand picking LT = Light trap

ML = Malaise trap

SF = Litter and soil sifting

SW = Sweep net

**KSMA** 

#### **Institution and museum abbreviations**

The collection abbreviations follow Evenhuis (2019) and Brandão (2000).

CASC = California Academy of Sciences collection, California Academy of Sciences, San Francisco, California, USA

= King Saud University Museum of Arthropods, Plant Protection Department, College of

Food and Agriculture Sciences, King Saud University, Riyadh, Kingdom of Saudi Arabia

MHNG = Muséum d'Histoire Naturelle, Geneva, Switzerland MNHN = Muséum national d'histoire naturelle, Paris, France

MSNG = Museo Civico di Storia Naturale "Giacomo Doria", Genova, Italy

NHMB = The Naturhistorisches Museum, Basel, Switzerland

NHMW = Naturhistorisches Museum, Wien, Austria WMLC = World Museum Liverpool, Liverpool, UK

**Table 1.** The locations and GIS coordinates of sites from which ant specimens are collected in the Dhofar Governorate.

Locality	Latitude	Longitude	Habitat
Ayn Sahlanot	17.148	54.179	Mountaineous forest
Ayn Sahlanot	17.147	54.180	Mountaineous forest
Ayn Dirbat	17.106	54.453	Mountaineous forest
Salalah	17.019	54.065	Urban
Salalah	17.152	54.219	Urban
Dhalkout	16.727	53.249	Mountaineous forest
Dhalkout	16.705	53.245	Mountaineous forest
Dhalkout	16.693	53.156	Mountaineous forest
Dhalkout	16.684	53.140	Mountaineous forest
Dhalkout	16.707	53.251	Mountaineous forest
Dhalkout Rd, Aghbaroot	16.798	53.554	Mountaineous forest
Agdaroot	17.089	54.442	Mountaineous forest
Ayn Razat	17.124	54.238	Mountaineous forest
Ayn Razat	17.130	54.236	Mountaineous forest
Ayn Hamran	17.100	54.284	Mountaineous forest
Ayn Hamran	17.086	54.280	Mountaineous forest
Ayn Ashat	16.998	53.820	Grassland
Serfeet Rd	16.684	53.139	Grassland

Species names follow the online catalogue of Bolton (2021). Digital color images of each species including profile and dorsal views of body and full-face views of the head were created using a Leica DFC450 digital camera with a Leica Z16 APO microscope and LAS (ver. 3.8) software. The images are accessible using the unique identifying specimen code (e.g., CASENT0922883) and are available online on AntWeb (2022) (www.AntWeb.org). Terminology of surface sculpture follows Harris (1979). The studied material is deposited in KSMA. Information on species distribution and ecology is based on field observations, literature's data and ant websites (e.g., www.AntWeb.org and www.antwiki.org).

#### Results

Class Insecta Linnaeus, 1758 Order Hymenoptera Linnaeus, 1758 Suborder Apocrita Latreille, 1810

Family Formicidae Latreille, 1809

The senior author collected 37 ant species in Dhofar, including 11 species recorded for the first time from Oman: *Camponotus diplopunctatus* Emery, 1915, *Cardiocondyla minutior* Forel, 1899, *Cardiocondyla wroughtonii* (Forel, 1890), *Carebara arabica* (Collingwood & van Harten, 2001), *Leptanilla islamica* Baroni Urbani, 1977, *Monomorium clavicorne* André, 1881, *Monomorium floricola* (Jerdon, 1851), *Strumigenys membranifera* Emery, 1869, *Anochetus sedilloti* Emery, 1884, and *Hypoponera ragusai* (Emery, 1894). In total, 130 ant species are now known from Oman, including 53 from Dhofar (see Appendix)

#### Species accounts

Subfamily Dolichoderinae Forel, 1878 Genus *Tapinoma* Foerster, 1850

**Tapinoma melanocephalum** (Fabricius, 1793) Fig. 2

Formica melanocephala Fabricius, 1793: 353 (w) French Guiana. Neotropic.

#### **Diagnosis**

A small (TL 1.2–2 mm) bicolored species with brown head, mesosoma light brown, gaster, legs, and antennae yellow; scapes when laid back from their insertions surpass posterior margin of head by about length of first funicular segment; mesosoma broadened anteriorly in dorsal view and without setae; metanotal groove shallowly impressed; propodeal declivity at least 3× as long as propodeal dorsum.

#### Material examined

OMAN – **Dhofar** • 3 w; Ayn Hamran; 17.100° N, 54.284° E; alt. 106 m; 20 Nov. 2017; SW; M.R. Sharaf leg.; KSMA • 2 w; Ayn Sahlanot; 17.148° N, 54.179° E; alt. 151 m; 16 Nov. 2017; ML; M.R. Sharaf leg.; KSMA • 2 w; Dhalkout Road, Aghbaroot Village; 16.798° N, 53.554° E; alt. 1034 m; 18 Nov. 2017; SF; M.R. Sharaf leg.; KSMA • 11 w; Dhalkout; 16.707° N, 53.251° E; alt. 34 m; 19 Nov. 2017; SF; M.R. Sharaf leg.; KSMA • 10 w; Ayn Hamran; 17.086° N, 54.280° E; alt. 56 m; 22 Nov. 2017; SF; M.R. Sharaf leg.; KSMA • 7 w; Dhalkout; 16.705° N, 53.245° E; alt. 43 m; 18 Nov. 2017; SF; M.R. Sharaf leg.; KSMA • 1 w; Salalah; 17.019° N, 54.111° E; alt. 9 m; 18 Nov. 2017; M.R. Sharaf leg.; CASENT0922866; CASC.

#### **Ecological and biological notes**

Several workers were found on a small shrub near a settlement where the area was contaminated by human waste. In Ayn Hamran, workers were foraging in leaf litter under a tree of *Ziziphus* sp. (Rhamnaceae Juss.). This species commonly builds nests in soil, rotten wood, under bark, inside plant cavities, or in decaying organic matter (Vail *et al.* 1994). Colonies vary from 100–1000 individuals, and are often polygynous (Harada 1990). The nesting sites in urban localities are diverse including potted plants, breadboxes, shower curtain rods, behind baseboards, inside clothing irons, between books, inside pool enclosures, in kitchens, and in hospitals (Klotz *et al.* 2008).


#### Geographic range

This is a successful invasive species originally described from French Guiana that has spread worldwide (Wetterer 2009). It is known from several countries in the Arabian Peninsula, including Oman, Kingdom of Saudi Arabia (KSA) (Collingwood 1985), Yemen (Collingwood & Agosti 1996), the United Arab Emirates (UAE) (Collingwood *et al.* 1997), and the Socotra Archipelago (Collingwood *et al.* 2004; Sharaf *et al.* 2017c). This species is reported here for the first time in Dhofar.


Subfamily Formicinae Latreille, 1809 Genus *Camponotus* Mayr, 1861

*Camponotus aegyptiacus* Emery, 1915 Figs 3–4

Camponotus maculatus subsp. aegyptiacus Emery, 1915a: 79 (w) Egypt. Palearctic.



**Fig. 2.** *Tapinoma melanocephalum* (Fabricius, 1793), worker (CASENT0922866, AntWeb.org (Michele Esposito)). **A**. Body in profile. **B**. Head in full-face view. **C**. Distribution map.



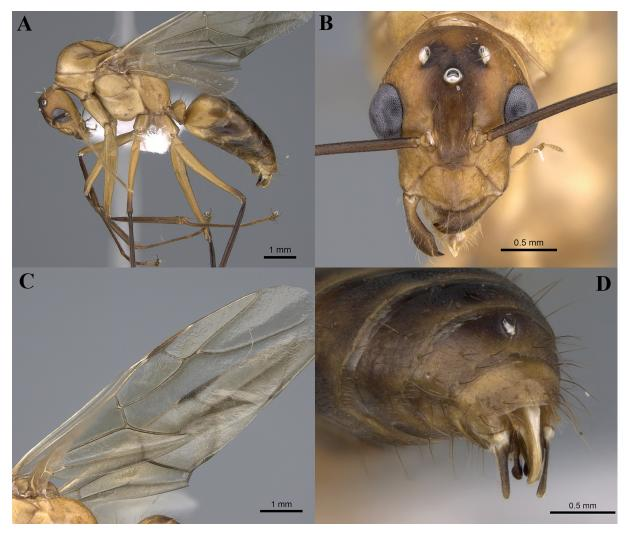
**Fig. 3.** *Camponotus aegyptiacus* Emery, 1915, major worker (CASENT0922849, AntWeb.org (Michele Esposito)). **A.** Body in profile. **B.** Head in full-face view. **C.** Distribution map.

#### **Diagnosis**

Among the Arabian members of the genus this species is readily recognized by the presence of three yellow merged blotches on each side of gaster; subcephalic setae present but not numerous.

#### Material examined

OMAN – **Dhofar •** 13 w; Ayn Razat; 17.130° N, 54.236° E; alt. 121 m; 20 Nov. 2017; ML; M.R. Sharaf leg.; KSMA • 6 w; Salalah; 17.152° N, 54.219° E; alt. 435 m; 22 Nov. 2017; HP; M.R. Sharaf leg.; KSMA • 2 w; Ayn Hamran; 17.100° N, 54.284° E; alt. 106 m; 20 Nov. 2017; HP; M.R. Sharaf leg.; KSMA • 1 w; Ayn Dirbat; 17.106° N, 54.453° E; alt. 207 m; 17 Nov. 2017; HP; M.R. Sharaf leg.; KSMA • 4 w; Ayn Sahlanot; 17.147° N, 54.180° E; alt. 134 m; 16 Nov. 2017; BS; M.R. Sharaf leg.; KSMA • 3 w; Dhalkout; 16.693° N, 53.156° E; alt. 628 m; 18 Nov. 2017; HP; M.R. Sharaf leg.; KSMA • 8 w; Ayn Razat; 17.124° N, 54.238° E; alt. 98 m; 20 Nov. 2017; HP; M.R. Sharaf leg.; KSMA.



**Fig. 4.** *Camponotus aegyptiacus* Emery, 1915, ♂ (CASENT0922850, AntWeb.org (Michele Esposito)). **A.** Body in profile. **B.** Head in full-face view. **C.** Wing. **D.** Genitalia.

#### Ecological and biological notes

Camponotus aegyptiacus was found nesting under a rock where the soil was rocky, and the nest included a chamber inhabited by silverfish (Thysanura Leach, 1815). Several workers were foraging in a dry leaf litter under a tree of *Prosopis* L. (Fabaceae Lindl.). Other workers were ascending trees and shrubs and were collected using a beating sheet.

#### Geographic range

*Camponotus aegyptiacus* was described from Egypt and recorded from KSA, Kuwait, Oman, and Yemen (Collingwood & Agosti 1996), and Egypt (Sharaf 2006).

#### *Camponotus arabicus* Collingwood, 1985 Fig. 5

Camponotus arabicus Collingwood, 1985: 278 (w, q) Saudi Arabia. Afrotropic.

#### **Diagnosis**

In his original description, Collingwood (1985) pointed out that *C. arabicus* closely resembles *C. alii* Forel, 1890 but it can be separated by the abundant subcephalic setae and the more sculptured gaster.

#### Material examined

This species was not collected during the present study.

#### **Ecological and biological notes**

Nothing has been published on the ecology of this species.

#### Geographic range

A species originally known from KSA and Oman (Collingwood 1985), and recorded from Yemen (Collingwood & Agosti 1996). This species was recorded from Dhofar by Collingwood (1985) based on two workers.

#### Camponotus diplopunctatus Emery, 1915

Fig. 6


Camponotus diplopunctatus Emery, 1915b: 22 (w, q) Ethiopia. Afrotropic.

#### **Diagnosis**


Mesosoma in profile with promesonotum and mesonotum making a continuous curve descending posteriorly to a deep metanotal groove; propodeum in profile with dorsum making a rounded arch with declivity; head, propodeum, petiole, and gastral tergites with sparse stiff long setae.

#### **Material examined**

OMAN – **Dhofar •** 12 w; Ayn Ashat; 16.998° N, 53.820° E; alt. 202 m; 21 Nov. 2017; HP; M.R. Sharaf leg.; KSMA • 1 s; same collection data as for preceding; CASENT0922847; CASC • 2 w; Ayn Dirbat; 17.106° N, 54.453° E; alt. 207 m; 17 Nov. 2017; HP; M.R. Sharaf leg.; KSMA • 3 w; Ayn Sahlanot; 17.148° N, 54.179° E; alt. 151 m; 16 Nov. 2017; HP; M.R. Sharaf leg.; KSMA • 3 w; Ayn Hamran; 17.086° N, 54.280° E; alt. 56 m; 22 Nov. 2017; HP; M.R. Sharaf leg.; KSMA • 1 w; Ayn Sahlanot; 17.147° N, 54.180° E; alt. 134 m; 16 Nov. 2017; HP; M.R. Sharaf leg.; KSMA.



**Fig. 5.** *Camponotus arabicus* Collingwood, 1985, paratype, major worker (CASENT0911902, AntWeb.org (Will Ericson)). **A.** Body in profile. **B.** Head in full-face view. **C.** Distribution map.



**Fig. 6.** Camponotus diplopunctatus Emery, 1915, major worker (CASENT0922847, AntWeb.org (Michele Esposito)). **A.** Body in profile. **B.** Head in full-face view. **C.** Distribution map.

#### **Ecological and biological notes**

This species was observed ascending the trunk of a tree of Vachellia Wight & Arn. (Fabaceae).

#### Geographic range

This species was described from Ethiopia and has been recorded from Eritrea and Sudan (AntWeb 2022). Although our collected major worker is ~20% larger, and perhaps darker, than the type major worker, the identification seems secure. This species is a new record for Dhofar and Oman.

#### Camponotus flavomarginatus Mayr, 1862

Fig. 7

Camponotus flavomarginatus Mayr, 1862: 664 (w) Ghana. Afrotropic.

Camponotus jizani Collingwood, 1985: 281 (w) Saudi Arabia. Afrotropic, [holotype and paratype examined], syn. nov.

#### **Diagnosis**

Mesosomal profile a continuous curve; metanotal groove indistinct; petiole in profile with a curved anterior margin and a straight posterior margin; entire surface covered with dense pale pubescence; few sparse setae on body.

#### Material examined

OMAN – **Dhofar** • 3 w; Dhalkout; 16.693° N, 53.156° E; alt. 628 m; 18 Nov. 2017; HP; M.R. Sharaf leg.; KSMA • 5 w; Ayn Sahlanot; 17.148° N, 54.179° E; alt. 151 m; 16 Nov. 2017; HP, ML; M.R. Sharaf leg.; KSMA • 9 w; Ayn Sahlanot; 17.147° N, 54.180° E; alt. 134 m; 16 Nov. 2017; HP; M.R. Sharaf leg.; KSMA • 3 w; Ayn Ashat; 16.998° N, 53.820° E; alt. 202 m; 21 Nov. 2017; HP; M.R. Sharaf leg.; KSMA • 1 s; same collection data as for preceding; CASENT0922854; CASC • 10 w; Dhalkout; 16.707° N, 53.251° E; alt. 34 m; 19 Nov. 2017; HP; M.R. Sharaf leg.; KSMA • 1 w; same collection data as for preceding; CASENT0922855; CASC • 2 w; Dhalkout Road, Aghbaroot Village; 16.798° N, 53.554° E; alt. 1034 m; 18 Nov. 2017; HP; M.R. Sharaf leg.; KSMA.

#### Holotype of Camponotus jizani

KINGDOM OF SAUDI ARABIA • 1 s; Fifa; no date; C.A. Collingwood leg.; CASENT0922313; WMLC.

#### Paratype of Camponotus jizani

KINGDOM OF SAUDI ARABIA • 1 mw; Fifa nr Jizan; 27–31 Mar. 1983; C.A. Collingwood leg.; CASENT0911619; NHMB.

#### **Ecological and biological notes**


A nest series was found under a stone where the soil was loose and dry. Several workers were found on a tree of *Vachellia*.

#### Geographic range

An Afrotropical species originally described from Ghana and recorded from the Asir Mountains (KSA) (Collingwood 1985), Oman, Yemen (Collingwood & Agosti 1996), and the UAE (Collingwood *et al.* 1997). *Camponotus flavomarginatus* is reported here for the first time in Dhofar.

#### Remarks

The type material of *Camponotus jizani* is represented by only two specimens, a paratype minor worker (CASENT0911619) that is deposited in NHMB, and a presumably holotype major worker (CASENT0922313) deposited in WMLC. Unfortunately, the card of the holotype specimen is cut and



**Fig. 7.** Camponotus flavomarginatus Mayr, 1862, major worker (CASENT0922854, AntWeb.org (Michele Esposito). **A.** Body in profile. **B.** Head in full-face view. **C.** Distribution map.

the data do not completely match the data mentioned in the original description except for the type locality (Fifa). In a discussion between M.R. Sharaf and C.A. Collingwood, the latter confirmed that these two specimens represent the type material of *C. jizani*. A comparison of the available holotype and paratype workers of *C. jizani* with the type material of *C. flavomarginatus* was carried out. We here treat *C. jizani* as a junior subjective synonym of *C. flavomarginatus*. Numerous species similar to *C. flavomarginatus* exist in the Afrotropical Region. There is a large complex of species centered around *C. rufoglaucus* (Jerdon, 1851), first described from India, and *C. flavomarginatus*. The complex comprises many broadly distributed species with numerous infraspecific taxa of dubious identity, and poorly preserved type material. Thus, the identification of this species complex as *C. flavomarginatus* is questionable.

Camponotus sericeus (Fabricius, 1798) Fig. 8

Formica sericea Fabricius, 1798: 279 (w) Senegal. Afrotropic.

#### **Diagnosis**

Body dull, coarsely sculptured with sparse stiff setae; propodeum broadly dentate posteriorly; mesosoma in profile with a deep metanotal groove; gaster covered with dense, appressed, golden pubescence.

#### Material examined

This species was not collected during the present study.

#### **Ecological and biological notes**

This species often nests in soil under stones adjacent to *Acacia* trees in Arabian deserts.

#### Geographic range

This is a common and widespread African species, originally described from Senegal, but is widely distributed in the Arabian Peninsula including Oman, Kuwait, KSA, Yemen (Collingwood 1985; Collingwood & Agosti 1996; Sharaf *et al.* 2013), and UAE (Collingwood *et al.* 2011). *Camponotus sericeus* is also known from Israel (Ionescu-Hirsch 2009), Afghanistan (Radchenko 1997), and India (Dey & Coumar 2008). This species was previously recorded from Dhofar based on a single specimen identified by Collingwood (1985).

Genus Cataglyphis Foerster, 1850

Cataglyphis adenensis (Forel, 1904) Fig. 9


Myrmecocystus viaticus r. adenensis Forel, 1904: 382 (footnote) (w) Yemen. Afrotropic.

#### Diagnosis


Bicolored species with head and mesosoma red or dull brown-red, gaster brown; head slightly longer than broad; petiole in profile with a rounded dome; mesosoma and petiole covered with whitish appressed pubescence.

#### Material examined

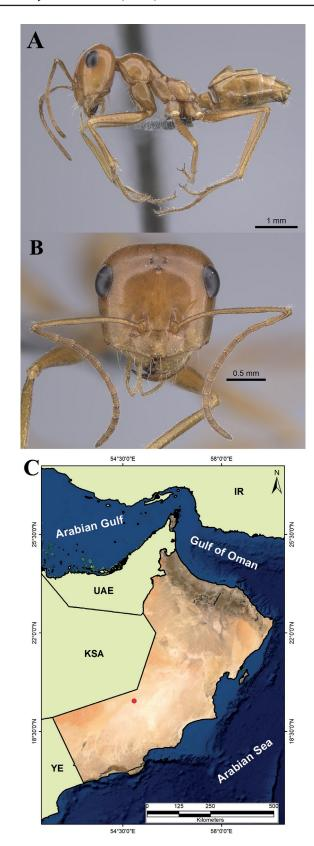
This species was not collected during the present study.



**Fig. 8.** *Camponotus sericeus* (Fabricius, 1798), major worker (CASENT0922266, AntWeb.org (Michele Esposito)). **A**. Body in profile. **B**. Head in full-face view. **C**. Distribution map.



**Fig. 9.** *Cataglyphis adenensis* (Forel 1904), syntype, worker (CASENT0249890, AntWeb.org (Shannon Hartman)). **A**. Body in profile. **B**. Head in full-face view. **C**. Distribution map.



**Fig. 10.** *Cataglyphis arenaria* Finzi, 1940, worker (CASENT0263825, AntWeb.org (Will Ericson)). **A**. Body in profile. **B**. Head in full-face view. **C**. Distribution map.

#### Ecological and biological notes

Nothing is known on the ecology or biology of this species.

#### Geographic range

A species was originally described from Yemen and subsequently recorded from Oman (Collingwood & Agosti 1996), Kuwait, and UAE (Collingwood *et al.* 2011). A single worker was collected from Dhofar by Collingwood & Agosti (1996).

#### Cataglyphis arenaria Finzi, 1940

Fig. 10

Cataglyphis (Cataglyphis) albicans var. arenaria Finzi, 1940: 164 (w) Algeria. Palearctic.

#### **Diagnosis**

Body color yellow, gaster frequently with a dark apex; propodeal dorsum low in profile; mesosoma bare except for few pairs of short setae on propodeum; mesosoma, posterior part of head and coxae covered with a layer of silvery appressed pubescence.

#### Material examined

This species was not collected during the present study.

#### **Ecological and biological notes**

Nothing has been published on the ecology of this species.

#### Geographic range

Cataglyphis arenaria was originally described from Algeria and has been recorded from Oman (Collingwood & Agosti 1996), and UAE (Collingwood et al. 2011). Collingwood & Agosti (1996) reported this species from Dhofar based on two workers.

#### Cataglyphis isis (Forel, 1913)

Fig. 11

Myrmecocystus (Cataglyphis) diehlii var. isis Forel, 1913: 434 (w) Egypt. Palearctic.

#### **Diagnosis**

Body color black; first funicular segment less than 1.4 × as long as second; propodeal dorsum in profile low; mesosoma and petiole with dense whitish appressed pubescence; petiolar node higher than long in profile; gaster slightly sculptured and dull.

#### Material examined


This species was not collected during the present study.

#### **Ecological and biological notes**

Nothing has been published on the ecology of this species.

#### Geographic range

A species originally described from Egypt and recorded from several countries in the Middle East including Oman, KSA (Collingwood 1985), UAE, Yemen (Collingwood & Agosti 1996; Collingwood



**Fig. 11.** *Cataglyphis isis* (Forel, 1913), syntype, worker (CASENT0912205, AntWeb.org (Will Ericson)). **A**. Body in profile. **B**. Head in full-face view. **C**. Distribution map.

et al. 2011), Israel (Ionescu & Eyer 2016), Afghanistan, Iraq, and Iran (Pisarski 1965). Cataglyphis isis was recorded from Dhofar (Collingwood & Agosti 1996) based on two worker specimens.

Cataglyphis rubra (Forel, 1903) Fig. 12

Myrmecocystus albicans r. ruber Forel, 1903: 268 (w) Algeria. Palearctic.

#### **Diagnosis**

Head, mesosoma, petiole red, gaster brown; posterior margin of head with 6–10 straight, erect setae; petiole in profile low, with a flat dorsal surface sloping forward, in profile with node longer than high; propodeal dorsum making a blunt obtuse angle with declivity; mesosoma and petiole with pale appressed pubescence.

#### **Material examined**

This species was not collected during the present study.

#### Ecological and biological notes

Noted as a desert species by Moradloo et al. (2015).

#### Geographic range

Cataglyphis rubra was originally described from Algeria and is widely distributed throughout North Africa from the Atlas Mountains to Sinai Peninsula (Collingwood 1985; Collingwood & Agosti 1996). It is also recorded from Oman (Collingwood 1985), and UAE (Collingwood *et al.* 2011). This species has been recorded from Dhofar by Collingwood (1985).

Cataglyphis sabulosa Kugler, 1981 Fig. 13

Cataglyphis sabulosa Kugler, 1981: 84 (w, q, m) Israel. Palearctic.

#### **Diagnosis**

Color yellow to orange-brown; gaster frequently brown; first funicular segment nearly  $1.5 \times$  as long as second; propodeal dorsum passing in a curve into equally long declivity; petiole squamiform, convex anteriorly and straight posteriorly; third maxillary palp fringed with long curved setae; head, mesosoma, petiole, gaster, and coxae usually with dense white-silvery pubescence.

#### **Material examined**


This species was not collected during the present study.

#### **Ecological and biological notes**


Cataglyphis sabulosa is a desert species that builds nests in the sand at a depth of about 20 cm, where alate males and dealate queens occur (Kugler 1981). The species seems to be a preferred diet of the lizard, Acanthodactylus schreiberi Boulenger, 1878 (Lacertidae).

#### Geographic range


A species originally described from Israel and recorded from Egypt (Kugler 1981), Oman, KSA (Collingwood 1985), UAE, and Yemen (Collingwood & Agosti 1996). Collingwood (1985) recorded this species from Dhofar based on a single worker.



**Fig. 12.** *Cataglyphis rubra* (Forel, 1903), syntype, worker (CASENT0911102, AntWeb.org (Zach Lieberman)). **A**. Body in profile. **B**. Head in full-face view. **C**. Distribution map.



**Fig. 13.** *Cataglyphis sabulosa* Kugler, 1981, paratype, worker (CASENT0903289, AntWeb.org (Alexandra Westrich)). **A**. Body in profile. **B**. Head in full-face view. **C**. Distribution map.



**Fig. 14.** *Cataglyphis urens* Collingwood, 1985, syntype, worker (CASENT0922340, AntWeb.org (Michele Esposito)). **A**. Body in profile. **B**. Head in full-face view. **C**. Distribution map.

#### *Cataglyphis urens* Collingwood, 1985 Fig. 14

Cataglyphis urens Collingwood, 1985: 290 (w, m) Oman. Palearctic.

#### **Diagnosis**

Head and mesosoma dark red, gaster dark brown to black; appendages brown-red; propodeum in profile with a high dorsum meeting declivity in a rounded right angle; petiole lower, clearly longer than high in profile; several pairs of sparse setae on cephalic dorsum, promesonotum, propodeum, petiole, and gastral tergites.

#### Material examined

This species was not collected during the present study.

#### **Ecological and biological notes**

Nothing has been published on the ecology of this species.

#### Geographic range

This species was originally described from Dhofar, Oman (Collingwood 1985) based on a single worker, and also recorded from KSA, UAE, and Yemen (Collingwood & Agosti 1996).

Genus *Lepisiota* Santschi, 1926

*Lepisiota canescens* (Emery, 1897) Fig. 15

Acantholepis capensis var. canescens Emery, 1897: 601 (w) Somalia. Afrotropic.

#### **Diagnosis**

Body entirely black; general appearance moderately shining; pilosity long and abundant, especially on gaster; pronotum with five pairs of setae; whole body smooth except mesopleura transversely striate.

#### **Material examined**


OMAN – **Dhofar** • 6 w; Ayn Ashat; 16.998° N, 53.820° E; alt. 202 m; 21 Nov. 2017; BS; M.R. Sharaf leg.; KSMA • 9 w; Ayn Razat; 17.124° N, 54.238° E; alt. 98 m; 20 Nov. 2017; HP; M.R. Sharaf leg.; KSMA • 1 w; Dhalkout; 16.727° N, 53.249° E; alt. 623 m; 18 Nov. 2017; HP; M.R. Sharaf leg.; KSMA • 1 w; same collection data as for preceding; CASENT0922846; CASC.

#### **Ecological and biological notes**

This species was collected from a small tree of *Vachellia* using a beating sheet, whereas several individuals were found in leaf litter under another tree of *Vachellia* where the soil was dry.

#### Geographic range

This species was originally described from Somalia and was subsequently recorded from Oman and Yemen (Collingwood & Agosti 1996), and KSA (Collingwood 1985). It has also been reported from Israel (Vonshak & Ionescu-Hirsch 2009) and Ethiopia (Sorger *et al.* 2017). Our records indicate that this species is relatively widely distributed in the southwestern mountains of the KSA where trees of *Vachellia* are abundant. This species has invaded a wide range of environments in Ethiopia and has the potential to become invasive affecting native species (Sorger *et al.* 2017). This species is reported for the first time in Dhofar.



**Fig. 15.** *Lepisiota canescens* (Emery, 1897), worker (CASENT0922846, AntWeb.org (Michele Esposito)). **A**. Body in profile. **B**. Head in full-face view. **C**. Distribution map.

#### Remarks

There are several infraspecific taxa of dubious identity originally described as varieties of *Lepisiota capensis* (Mayr, 1862), mostly known from the Afrotropical Region (Bolton 1995). The taxonomy of this group of species is poorly understood with numerous possible synonymies and other taxonomic amendment. This situation leads to difficulties in identification and uncertainty of species delimitations, but Taylor (2019) has sought to provide some clarification.

Acantholepis carbonaria Emery, 1892: 119 (w, q) Somalia. Afrotropic.

#### **Diagnosis**

Smaller species (TL 2.12); color dark brown, antennae, tibiae, and tarsi yellowish; propodeal spines short and blunt; head and mesosoma strongly sculptured, completely opaque; head in full-face view with posterior margin without setae; mesosoma without setae.

#### Material examined

OMAN – **Dhofar** • 4 w; Ayn Razat; 17.124° N, 54.238° E; alt. 98 m; 20 Nov. 2017; SF; M.R. Sharaf leg.; KSMA.

#### **Ecological and biological notes**

This species was found in leaf litter under a tree of Vachellia where the soil was dry.

#### Geographic range

This species was originally described from Somalia and has been recorded from Oman by Collingwood & Agosti (1996). This species is a new record for Dhofar.

Lepisiota dhofara Collingwood & Agosti, 1996: 366 (w) Oman. Afrotropic.

#### **Diagnosis**

Color dark brown, appendages pale; propodeal spines long and curved; head and mesosoma densely sculptured and completely opaque; first and second gastral tergites with a few pairs of long setae located at posterior margins of tergites.

#### Material examined


OMAN • 1 w (without antennae); unknown locality (supposedly Dhofar Governorate); specimen code 39; C.A. Collingwood leg.; CASENT0906340; WMLC.

#### Ecological and biological notes


Nothing has been published on ecology of this species.

#### Geographic range

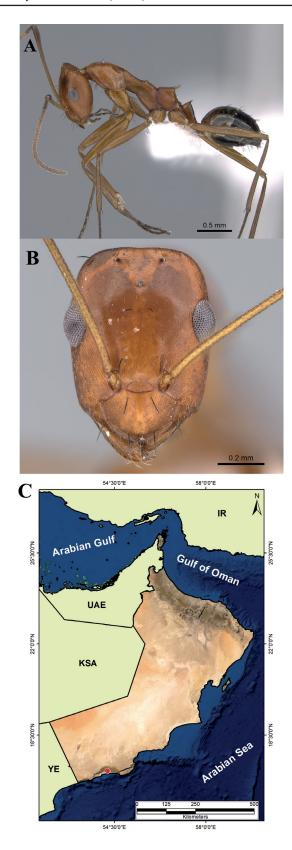
Lepisiota dhofara was described from Dhofar Governorate and is apparently endemic to Oman.



**Fig. 16.** *Lepisiota carbonaria* (Emery, 1892), worker (CASENT0922845, AntWeb.org (Michele Esposito)). **A**. Body in profile. **B**. Head in full-face view. **C**. Distribution map.



**Fig. 17.** *Lepisiota dhofara* Collingwood & Agosti, 1996, paratype, worker (CASENT0906340, AntWeb.org (Estella Ortega)). **A.** Body in profile. **B.** Head in full-face view. **C.** Distribution map.



**Fig. 18.** *Lepisiota elbazi* Sharaf & Hita Garcia, 2020, paratype, worker (CASENT0922860, AntWeb.org (Michele Esposito)). **A**. Body in profile. **B**. Head in full-face view. **C**. Distribution map.

## *Lepisiota elbazi* Sharaf & Hita Garcia, 2020 Fig. 18

Lepisiota elbazi Sharaf & Hita Garcia, 2020 in Sharaf et al. 2020: 134 (w) Afrotropic.

#### **Diagnosis**

Bicolored species, head, mesosoma, petiole yellow or red-yellow, distal end of scapes, first funicular segment, and mandibular teeth darker; gaster dark brown to black with first tergite of lighter brown. In profile, posterior margin of head anteroposteriorly compressed; limited number of hair pairs on body: two pairs on posterior margin of head, two to three pairs on promesonotum, and one to two pairs on first gastral tergite.

#### **Material examined**

OMAN – **Dhofar** • w, holotype; Ayn Razat; 17.124° N, 54.238° E; alt. 98 m; 20 Nov. 2017; SF; M.R. Sharaf leg.; KSMA • 1 w, paratype; same collection data as for holotype; CASENT0922860; KSMA.

#### **Ecological and biological notes**

The two workers of the species were collected at Ayn Razat (Fig. 18) and were collected foraging in leaf litter under a tree of *Vachellia* where the soil was dry (Sharaf *et al.* 2020a).

#### Geographic range

Oman.

Lepisiota obtusa (Emery, 1901) Fig. 19

Acantholepis carbonaria var. obtusa Emery, 1901: 63 (w) Ethiopia. Afrotropic.

#### **Diagnosis**

Color dark brown or black; appendages paler; propodeal spines reduced or indistinct; petiole in profile with a slightly convex anterior face and a straight posterior face; whole mesosomal and gastral dorsum covered with abundant pale setae.

#### Material examined


OMAN – **Dhofar** • 8 w; Ayn Ashat; 16.998° N, 53.820° E; alt. 202 m; 21 Nov. 2017; SF; M.R. Sharaf leg.; KSMA • 1 w; same collection data as for preceding; CASENT0922844; CASC.

#### Ecological and biological notes

This species was nesting under a rock next to a tree of Vachellia.

#### Geographic range

This species was originally described from Ethiopia and has been recorded from North Africa, KSA (Collingwood 1985), Oman, and Yemen (Collingwood & Agosti 1996). *Lepisiota obtusa* is reported here for the first time in Dhofar.



**Fig. 19.** *Lepisiota obtusa* (Emery, 1901), worker (CASENT0922844, AntWeb.org (Michele Esposito)). **A**. Body in profile. **B**. Head in full-face view. **C**. Distribution map.

### Lepisiota opaciventris (Finzi, 1936)

Fig. 20

Acantholepis frauenfeldi var. opaciventris Finzi, 1936: 187 (w) Egypt. Palearctic.

#### **Diagnosis**

Color entirely black, antennae, tibiae, and tarsi paler; propodeum and first gastral tergite with some fine surface sculpture; mesosoma brilliant; first gastral tergite with characteristic violet reflection; cephalic and gastral surfaces dull.

#### Material examined

OMAN – **Dhofar** • 4 w; Ayn Ashat; 16.998° N, 53.820° E; alt. 202 m; 21 Nov. 2017; SF; M.R. Sharaf leg.; KSMA.

#### Ecological and biological notes

This species was found nesting under a rock next to a tree of Vachellia.

#### Geographic range

This species was originally described from Egypt and has been recorded from Oman, KSA, Yemen (Collingwood & Agosti 1996), UAE (Collingwood *et al.* 2011; Sharaf *et al.* 2018a). This species is reported here for the first time in Dhofar.

#### *Lepisiota spinisquama* (Kuznetsov-Ugamsky, 1929) Fig. 21

Acantholepis frauenfeldi subsp. spinisquama Kuznetsov-Ugamsky, 1929: 483 (w) Kazakhstan. Palearctic.

#### **Diagnosis**

Body dark brown; propodeal spines shorter and slightly curved, in profile appearing at level of the petiolar spines; body slightly shining; petiolar height lower in profile; appressed pubescence abundant on body.

#### Material examined


OMAN – **Dhofar •** 1 w; Ayn Sahlanot; 17.148° N, 54.179° E; alt. 151 m; 16 Nov. 2017; SF; M.R. Sharaf leg.; KSMA • 3 w; Dhalkout; 16.707° N, 53.251° E; alt. 34 m; 19 Nov. 2017; SF; M.R. Sharaf leg.; KSMA • 1 w; same collection data as for preceding; CASENT0922822; KSMA.

#### **Ecological and biological notes**


This species was found foraging on small shrubs and was collected using a beating sheet.

#### Geographic range

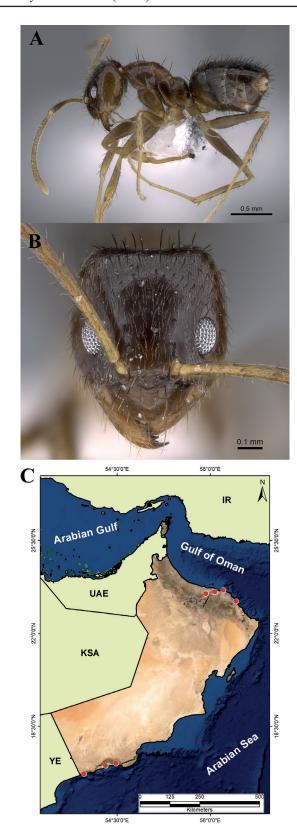
This species was originally described from Kazakhstan and recorded subsequently from Oman (Collingwood & Agosti 1996) and the Socotra Archipelago (Collingwood 1985; Collingwood *et al.* 2004; Sharaf *et al.* 2017c). Rad *et al.* (2018) recorded it from pitfall traps in Iran. Collingwood (1985) previously reported this species from Dhofar.



**Fig. 20.** *Lepisiota opaciventris* (Finzi, 1936), worker (CASENT0922269, AntWeb.org (Michele Esposito)). **A**. Body in profile. **B**. Head in full-face view. **C**. Distribution map.



**Fig. 21.** *Lepisiota spinisquama* (Kuznetsov-Ugamsky, 1929), worker (CASENT0922842, AntWeb.org (Michele Esposito)). **A**. Body in profile. **B**. Head in full-face view. **C**. Distribution map.



**Fig. 22.** *Nylanderia jaegerskioeldi* (Mayr, 1904), worker (CASENT0922881, AntWeb.org (Michele Esposito)). **A**. Body in profile. **B**. Head in full-face view. **C**. Distribution map.

# Genus Nylanderia Emery, 1906

# *Nylanderia jaegerskioeldi* (Mayr, 1904) Fig. 22

Prenolepis (Nylanderia) jaegerskioeldi Mayr, 1904: 8 (w) Egypt. Palearctic.

### **Diagnosis**

Color yellow-brown; body covered with abundant stiff setae and dense pubescence; metanotal area compact; propodeum lower than mesonotum, with short dorsal face and longer declivity; declivitous face smooth and shining, without pubescence.

#### **Material examined**

OMAN – **Dhofar** • 2 m; Salalah; 17.019° N, 54.065° E; alt. 9 m; 18 Nov. 2017; SF; M.R. Sharaf leg.; KSMA • 4 w; Dhalkout; 16.707° N, 53.251° E; alt. 34 m; 19 Nov. 2017; SF; M.R. Sharaf leg.; KSMA • 2 w; Ayn Dirbat; 17.106° N, 54.453° E; alt. 207 m; 17 Nov. 2017; SF; M.R. Sharaf leg.; KSMA.

# **Ecological and biological notes**

*Nylanderia jaegerskioeldi* was collected nesting in moist soil under a rock. Several workers were collected from leaf litter next to the trees of *Vachellia* and *Ficus* L. (Moraceae Gaudich.).

# Geographic range

Originally described from Egypt, *Nylanderia jaegerskioeldi* is considered a successful tramp species. LaPolla *et al.* (2011) proposed an African origin for this species, but it is widely distributed in the Arabian Peninsula (Collingwood 1985; Collingwood & Agosti 1996; Collingwood *et al.* 1997, 2011), the Palearctic (Espadaler & Bernal 2003; Gómez & Espadaler 2006; Kiran & Kaaman 2012; Borowiec & Salata 2012; Taheri & Reyes-López 2018; Gómez 2017; Rad *et al.* 2018), and the Afrotropical Region (LaPolla *et al.* 2011). This species is reported here for the first time in Dhofar.

Genus Paratrechina Motschoulsky, 1863

**Paratrechina longicornis** (Latreille, 1802) Fig. 23


Formica longicornis Latreille, 1802: 113 (w) Senegal. Afrotropic.

#### **Diagnosis**

Head, mesosoma, petiole, and gaster black-brown to dark brown; body with faint bluish iridescence; scapes exceptionally long, when laid back from their insertions surpassing posterior margin of head by at least one-half its length; legs extraordinarily long; pilosity scattered, stout, long, suberect to erect, greyish or whitish setae.

#### **Material examined**

OMAN – **Dhofar** • 1 w; Agdaroot; 17.089° N, 54.442° E; 18 Nov. 2017; SW; A. Mostafa leg.; KSMA • 1 w; Serfeet Road, 26 km before Serfeet; 16.684° N, 53.139° E; 18 Nov. 2017; SW; A. Mostafa leg.; KSMA • 7 w, 2 q; Dhalkout; 16.707° N, 53.251° E; alt. 34 m; 19 Nov. 2017; SF; M.R. Sharaf leg.; KSMA • 3 w; Dhalkout Road, Aghbaroot Village; 16.798° N, 53.554° E; alt. 1034 m; 18 Nov. 2017; SF; M.R. Sharaf leg.; KSMA • 1 w; Ayn Sahlanot; 17.148° N, 54.179° E; alt. 151 m; 16 Nov. 2017; SF; M.R. Sharaf leg.; KSMA • 4 w; Ayn Dirbat; 17.106° N, 54.453° E; alt. 207 m; 17 Nov. 2017;



**Fig. 23.** *Paratrechina longicornis* (Latreille, 1802), worker (CASENT0922867, AntWeb.org (Michele Esposito)). **A.** Body in profile. **B.** Head in full-face view. **C.** Distribution map.

SF; M.R. Sharaf leg.; KSMA • 1 w; Ayn Ashat; 16.998° N, 53.820° E; alt. 202 m; 21 Nov. 2017; SF; M.R. Sharaf leg.; KSMA • 3 w; Dhalkout; 16.705° N, 53.24453° E; alt. 43 m; 18 Nov. 2017; SF; M.R. Sharaf leg.; KSMA • 1 w, 1 m; Ayn Hamran; 17.100° N, 54.284° E; alt. 106 m; 20 Nov. 2017; SF; M.R. Sharaf leg.; KSMA • 2 w; Dhalkout; 16.727° N, 53.249° E; alt. 623 m; 18 Nov. 2017; SF; M.R. Sharaf leg.; KSMA • 5 w; Ayn Razat; 17.124° N, 54.238° E; alt. 98 m; 20 Nov. 2017; SF; M.R. Sharaf leg.; KSMA • 1 w; same collection data as for preceding; CASENT0922867; CASC • 3 w; Ayn Razat; 17.130° N, 54.236° E; alt. 121 m; 20 Nov. 2017; SF; M.R. Sharaf leg.; KSMA • 2 w; Dhalkout; 16.693° N, 53.156° E; alt. 628 m; 18 Nov. 2017; SF; M.R. Sharaf leg.; KSMA.

#### **Ecological and biological notes**

Paratrechina longicornis has diverse nesting and foraging habits (Sharaf et al. 2017c) that include soil under rocks, leaf litter which is rich in organic material, and disturbed sites near human settlements. The species was collected foraging near trees of Ziziphus Mill. and Vachellia.

# Geographic range

Although originally described from Senegal, Wetterer (2008), who examined many global records, felt the origin of this tramp species was probably from Southeast Asia. It is widely distributed in the Arabian Peninsula including Oman (Sharaf *et al.* 2018a), KSA (Collingwood 1985), UAE (Collingwood *et al.* 1997, 2011), Yemen (Collingwood & Agosti 1996), and the Socotra Archipelago (Collingwood *et al.* 2004; Sharaf *et al.* 2017c). This species is reported here for the first time in Dhofar.

Genus Plagiolepis Mayr, 1861

**Plagiolepis barbara** Santschi, 1911 Fig. 24

Plagiolepis pygmaea var. barbara Santschi, 1911: 286 (w, m) Tunisia. Palearctic.

# **Diagnosis**

Yellow-brown, gaster yellowish, paler than rest of body, legs and antennae yellow, propodeal dorsum red-brown. Eyes, in full-face view, fail to break head sides; second funicular segment as long as or little longer than broad; third funicular segment little longer than broad; second and third funicular segments nearly sub equal; fourth funicular segment distinctly longer than broad, and little longer than third; eyes large with eleven ommatidia in longest row; metanotal groove feebly impressed; dorsum of head with abundant but widely spaced pubescence.

#### Material examined


This species was not collected during the present study.

# **Ecological and biological notes**

It has been found nesting directly in loose, dry soil under rocks in the southwestern Mountains of KSA. In the Canary Islands, Espadaler (2007) noted the same type of nesting habits for the species, but some nests were reported in wood debris.

### Geographic range

It was described first from Morocco, with other records from Tunisia and Algeria (Santschi 1920). The species has been recorded from the Arabian Peninsula from Oman, KSA, and Yemen (Collingwood & Agosti 1996). It is known also from several countries of the Palearctic Region, including the Canary Islands (Espadaler 2007), and Egypt (Sharaf 2006). This species was collected in Dhofar by Collingwood & Agosti (1996).



**Fig. 24.** *Plagiolepis barbara* Santschi, 1911, worker (CASENT0912424, AntWeb.org (Zach Lieberman)). **A**. Body in profile. **B**. Head in full-face view. **C**. Distribution map.

# Subfamily Leptanillinae Emery, 1019 Genus *Leptanilla* Emery, 1870

*Leptanilla islamica* Baroni Urbani, 1977 Fig. 25

Leptanilla islamica Baroni Urbani, 1977: 474 (m) Yemen. Afrotropic.

# **Diagnosis**

#### Male

Uniformly brown color except for paler jaws and legs; head moderately elongated and with curved sides, conspicuously interrupted by compound eyes which are large and strongly projecting on profile; mandibles thick, curved and without teeth; scape short and enlarged, longer than first funicular segment; funicular segments 1–11 gradually decreasing in length and slightly increasing in diameter towards apex; terminal funicular segment little longer than previous one; mesosoma uniformly rounded on sides, gradually descending towards descending face of propodeum; petiole round both on dorsal and lateral sides; fore wing with a distinctly marked short stretch of costal vein and no trace of pterostigma; genitalia much shorter and rounded; short subdecumbent setae sparse on all body surface (Fig. 25).

#### Material examined

OMAN – **Dhofar** • 8 m; Ayn Hamran; 17.100° N, 54.284° E; alt. 106 m; 20 Nov. 2017; LT; M.R. Sharaf leg.; KSMA • 4 m; Ayn Ashat; 16.998° N, 53.820° E; alt. 202 m; 21 Nov. 2017; LT; M.R. Sharaf leg.; KSMA • 1 m; same collection data as for preceding; CASENT0922880; CASC.

# **Ecological and biological notes**

Nothing is known on the ecology or biology of this species.

### Geographic range

The original description was of a single male from Yemen. Our specimens represent the first records of the subfamily Leptanillinae from Oman. The species has been recorded from Yemen (Collingwood & Agosti 1996; Collingwood & van Harten 2001) and UAE (Collingwood *et al.* 2011). Alates of this subfamily were recently collected using light traps from the southwestern mountains of the KSA (Sharaf & Aldawood unpubl. data).


Subfamily Myrmicinae Lepeletier de Saint-Fargeau, 1835 Genus *Cardiocondyla* Emery, 1869

> Cardiocondyla minutior Forel, 1899 Fig. 26


Cardiocondyla nuda var. minutior Forel, 1899: 120 (w) Hawaii. Oceania.

# **Diagnosis**

Head, mesosoma, petiole, and postpetiole dirty yellow to dark brown, gaster brown to black-brown; posterior margin of head straight or shallowly concave; eyes small, with distinct microsetae; anterior clypeal margin with a shallow central concavity; metanotal groove feebly impressed or absent; mesosomal outline in profile nearly straight or weakly convex; propodeal spines short and acute; petiolar node in dorsal view circular and as long as broad; postpetiole low, without anteroventral bulge (Fig. 26).



**Fig. 25.** *Leptanilla islamica* Baroni Urbani, 1977, ♂ (CASENT0922880, AntWeb.org (Michele Esposito)). **A**. Body in profile. **B**. Head in full-face view. **C**. Distribution map.



**Fig. 26.** Cardiocondyla minutior Forel, 1899, worker (CASENT0922873, AntWeb.org (Michele Esposito)). **A**. Body in profile. **B**. Head in full-face view. **C**. Distribution map.

OMAN – **Dhofar** • 7 w; Ayn Hamran; 17.086° N, 54.280° E; alt. 56 m; 22 Nov. 2017; SF; M.R. Sharaf leg.; KSMA • 11 w, 1 q; Ayn Dirbat; 17.106° N, 54.453° E; alt. 207 m; 17 Nov. 2017; SF; M.R. Sharaf leg.; KSMA • 2 w; Ayn Hamran; 17.100° N, 54.284° E; alt. 106 m; 20 Nov. 2017; SF; M.R. Sharaf leg.; KSMA • 10 w; Ayn Razat; 17.130° N, 54.236° E; alt. 121 m; 20 Nov. 2017; SF; M.R. Sharaf leg.; KSMA • 1 w; Ayn Ashat; 16.998° N, 53.820° E; alt. 202 m; 21 Nov. 2017; SF; M.R. Sharaf leg.; KSMA.

# **Ecological and biological notes**

Workers of this species were collected foraging on a small shrub; others were found in leaf litter under several trees including *Ziziphus* sp., *Prosopis*, *Vachellia*, and *Ficus* where the soil was rich in organic matter.

#### Geographic range

Cardiocondyla minutior is a successful tramp species (Seifert 2003), originally described from Hawaii, and recorded from the Socotra Archipelago by Sharaf *et al.* (2017c). Our specimens represent a new species record for Oman.

# *Cardiocondyla wroughtonii* (Forel, 1890) Fig. 27

Emeryia wroughtonii Forel, 1890: cxi (ergatoid m) India. Indomalaya.

# Diagnosis

Head, mesosoma, and appendages yellow to yellowish brown, gaster brown; small species with relatively broad head; scapes fail to reach posterior margin of head in full-face view; eyes with 9–11 ommatidia in longest row; mesosoma in profile with mesonotal dorsum abruptly sloped posteriorly and descending steeply to a deeply impressed metanotal groove; petiole node in dorsal view subglobular, slightly broader than long; pronotal corners rounded in dorsal view; propodeal spines narrow and well-developed (Fig. 27).

#### **Material examined**

INDIA • Poona; Wroughton leg.; feuilles d'Eugenia L.; CASENT0908349; MHNG.

OMAN – **Dhofar** • 2 w; Ayn Hamran; 17.100° N, 54.284° E; alt. 106 m; 20 Nov. 2017; SF; M.R. Sharaf leg.; KSMA.

#### **Ecological and biological notes**

This species was found in leaf litter under a tree of *Prosopis*.

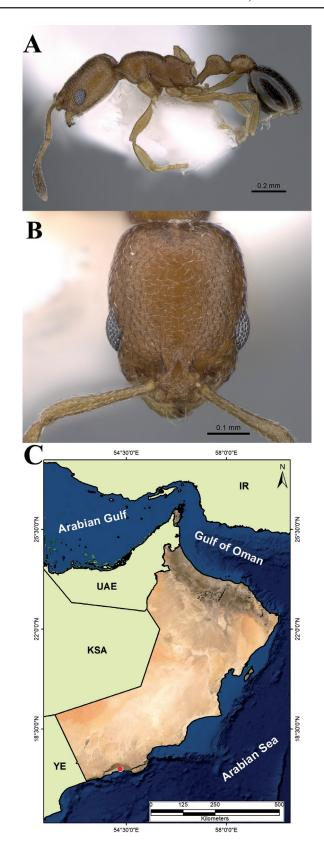
# Geographic range

First described from India, *Cardiocondyla wroughtonii* has since been recorded from KSA, Yemen (Collingwood & Agosti 1996; Collingwood & van Harten 2001), Egypt (Sharaf 2006), and Israel (Kugler 1984). This species, which is similar to *C. minutior*, is a successful tramp species that has been widely introduced into East Africa (Bolton 1982), the Australian, the Nearctic, and the Oriental Regions (Seifert 2003). Our collection represents a new record for Oman.


Cardiocondyla yemeni Collingwood & Agosti, 1996

Fig. 28

Cardiocondyla yemeni Collingwood & Agosti, 1996: 328 (w). Yemen. Afrotropic.



**Fig. 27.** *Cardiocondyla wroughtonii* (Forel, 1890), worker (CASENT0922871, AntWeb.org (Michele Esposito)). **A**. Body in profile. **B**. Head in full-face view. **C**. Distribution map.



**Fig. 28.** *Cardiocondyla yemeni* Collingwood & Agosti, 1996, worker (CASENT0922874, AntWeb.org (Michele Esposito)). **A**. Body in profile. **B**. Head in full-face view. **C**. Distribution map.

# **Diagnosis**

Uniform yellow; propodeal spines short and broad dentate; petiole in profile slightly low and broadly rounded; postpetiole narrow in dorsal view, clearly less than twice as broad as petiole; legs and antennae pale yellow-brown; reticulopunctate sculpture on whole body dorsum.

### **Material examined**

OMAN – **Dhofar** • 14 w; Ayn Razat; 17.130° N, 54.236° E; alt. 121 m; 20 Nov. 2017; SF; M.R. Sharaf leg.; KSMA.

# **Ecological and biological notes**

It was collected from leaf litter under a tree of *Ziziphus* sp. where the soil was mixed with sheep and goat feces.

# Geographic range

This species was first described from Yemen (Collingwood & Agosti 1996) and recently recorded from Oman (Sharaf *et al.* 2018a). This species is reported here for the first time in Dhofar.

Genus Carebara Westwood, 1840

*Carebara arabica* (Collingwood & van Harten, 2001) Fig. 29

Oligomyrmex arabicus Collingwood & van Harten, 2001: 564 (s, w) Yemen. Afrotropic.

# **Diagnosis**

# Major worker

Uniform brown, antennae, and legs yellow; antennae 10-segmented with a 2-segmented club; posterior margin of head sharply concave and posterior corners with a pair of teeth, appearing blunt in profile; cephalic dorsum dull, with regular and dense and longitudinal rugulae; lateral margins of postpetiole in dorsal view rounded.

## Minor worker

Uniform yellow; antennae 10-segmented; eyes tiny, with a single ommatidium; anterolateral sides of head finely longitudinally striated; lower halves of mesopleuron, metapleuron, petiole, and postpetiole areolate-rugose; propodeal dorsum nearly half as long as propodeal declivity in profile (Fig. 29).

# Material examined


OMAN – **Dhofar •** 1 w; Ayn Hamran; 17.100° N, 54.284° E; alt. 106 m; 20 Nov. 2017; SF; M.R. Sharaf leg.; KSMA • 2 w; Ayn Sahlanot; 17.148° N, 54.179° E; alt. 151 m; 16 Nov. 2017; SF; M.R. Sharaf leg.; KSMA • 1 w; Ayn Razat; 17.130° N, 54.236° E; alt. 121 m; 20 Nov. 2017; SF: M.R. Sharaf leg.; KSMA.

#### **Ecological and biological notes**

Workers were collected foraging in dry soil under a tree of *Prosopis*. Several minor workers were observed foraging on the ground next to a tree of *Ziziphus* sp. where the soil was dry and rich in organic matter. In the Asir Mountains of KSA, *C. arabica* was found nesting in humid compact clay soil of banana plantations where minor workers were foraging above the soil surface.

# Geographic range

Originally described from Yemen (Collingwood & van Harten 2001), it has been also recorded from KSA (Aldawood *et al.* 2011). The genus and species are new records for Oman.



**Fig. 29.** *Carebara arabica* (Collingwood & van Harten, 2001), minor worker (CASENT0922870, AntWeb.org (Michele Esposito)). **A.** Body in profile. **B.** Head in full-face view. **C.** Distribution map.

### Genus Crematogaster Lund, 1831

# *Crematogaster acaciae* Forel, 1892 Fig. 30

Crematogaster acaciae Forel, 1892: 141 (w) Ethiopia. Afrotropic.

#### **Diagnosis**

Body uniform yellow; head, in full-face view, with a shallow frontal triangle and without longitudinal carina; postpetiole in dorsal view broader posteriorly than anteriorly; propodeal dorsum seen from above longitudinally striated.

#### Material examined

This species was not collected during the present study.

# **Ecological and biological notes**

Nothing has been reported on the ecology of this species.

# Geographic range

Originally described from Ethiopia and subsequently recorded from Oman (Collingwood 1985; Collingwood & Agosti 1996). This species was previously recorded from Dhofar based on two workers (Collingwood 1985).

# Crematogaster chiarinii Emery, 1881

Fig. 31

Crematogaster chiarinii Emery, 1881a: 271 (w) Ethiopia. Afrotropic.

#### **Diagnosis**

Head, petiole, postpetiole, and gaster dark brown, mesosoma light brown; head, in full-face view, with a well-defined frontal triangle and posterior longitudinal carina reaching posterior margin of eyes; propodeal dorsum transversally striated in dorsal view; postpetiole seen from above as broad anteriorly as posteriorly.

#### Material examined


This species was not collected during the present study.

#### **Ecological and biological notes**

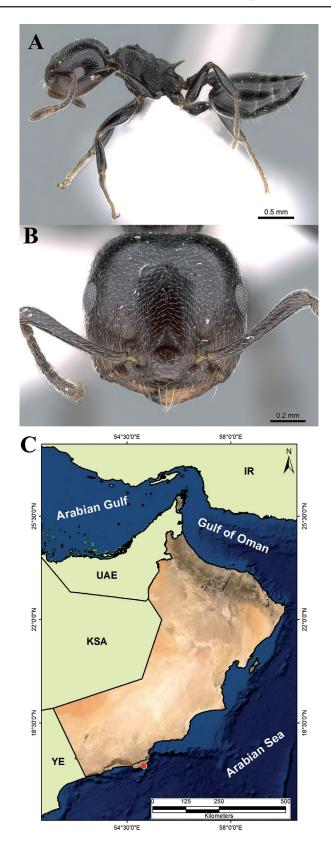
This species forms large colonies with workers foraging among myrmecophilous myrmedoniine beetles at the base of trees of *Vachellia* (Collingwood 1985).

#### Geographic range

Crematogaster chiarinii was originally described from Ethiopia and elsewhere in north-east Africa. It was later recorded from Oman, KSA, and Yemen (Collingwood 1985; Collingwood & Agosti 1996; Collingwood & van Harten 2001). This species has been recorded from Dhofar by Collingwood (1985) based on a single specimen.



**Fig. 30.** *Crematogaster acaciae* Forel, 1892, syntype, worker (CASENT0908494, AntWeb.org (Zach Lieberman)). **A**. Body in profile. **B**. Head in full-face view. **C**. Distribution map.



**Fig. 31.** *Crematogaster chiarinii* Emery, 1881, worker (CASENT0906369, AntWeb.org (Estella Ortega)). **A.** Body in profile. **B.** Head in full-face view. **C.** Distribution map.

# *Crematogaster jacindae* Sharaf & Hita Garcia, 2019 Fig. 32

Crematogaster jacindae Sharaf & Hita Garcia, 2019 in Sharaf et al. 2019: 58 (w) Oman. Afrotropic.

# **Diagnosis**

Bicolored species, head black-brown to black, mesosoma, petiole, and postpetiole dark brown, gaster golden yellow; area in front of eyes finely longitudinally striated; cephalic surface feebly imbricate; eyes with about 11 ommatidia in longest row; mesonotum without tubercle; mesopleura and metapleura clearly imbricate; mesonotum with a single pair of setae; propodeal spiracles slit-shaped.

#### Material examined

OMAN – **Dhofar** • w, holotype; Ayn Sahlanot; 17.148° N, 54.179° E; alt. 151 m; 16 Nov. 2017; M.R. Sharaf leg.; KSMA • w, paratype; Ayn Hamran; 17.086° N, 54.280° E; alt. 56 m; 22 Nov. 2017; BS; M.R. Sharaf leg.; KSMA • 11 w; same collection data as for paratype; KSMA • 1 w, paratype; same collection data as for paratype; CASENT0922856; CASC • 1 w; same collection data as for paratype; WMLC • 8 w; Ayn Razat; 17.124° N, 54.238° E; alt. 98 m; 20 Nov. 2017; ML; M.R. Sharaf leg.; KSMA • 16 w; Dhalkout; 16.727° N, 53.249° E; alt. 623 m; 18 Nov. 2017; SF; M.R. Sharaf leg.; KSMA • 7 w; Dhalkout; 16.707° N, 53.251° E; alt. 34 m; 19 Nov. 2017; BS; M.R. Sharaf leg.; KSMA • 17 w; Dhalkout; 16.693° N, 53.156° E; alt. 628 m; 18 Nov. 2017; BS; M.R. Sharaf leg.; KSMA • 4 w; Ayn Sahlanot; 17.148° N, 54.179° E; alt. 151 m; 16 Nov. 2017; BS; M.R. Sharaf leg.; KSMA • 20 w; Ayn Ashat; 16.998° N, 53.820° E; alt. 202 m; 21 Nov. 2017; SF; M.R. Sharaf leg.; KSMA • 1 w; Dhalkout Road, Aghbaroot Village; 16.798° N, 53.554° E; alt. 1034 m; 18 Nov. 2017; BS; M.R. Sharaf leg.; KSMA.

### **Ecological and biological notes**

The microhabitats of *C. jacindae* included leaf litter, soil, under stones, or on native vegetation, especially *Vachellia*. The majority of specimens were collected foraging on plants using a beating sheet. Workers were observed foraging on ground and wild shrubs (Sharaf *et al.* 2019).

# Geographic range

Only known from Oman.

Genus Meranoplus Smith, 1853

*Meranoplus mosalahi* Sharaf, 2019 Fig. 33


Meranoplus mosalahi Sharaf, 2019 in Sharaf & Aldawood 2019: 6 (w) Oman. Afrotropic.

# **Diagnosis**


Head, and gaster brown, antennae, mesosoma, petiole, and postpetiole pale brown, legs yellow; anterior clypeal margin feebly concave or straight with one pair of reduced teeth; scrobe narrowly visible in full-face view; cephalic surface to posterior level of eyes with irregular interrupted longitudinal rugae; cephalic surface with distinct fine ground sculpture between rugae; anterior face of petiolar node smooth; posterior face feebly sculptured with about five longitudinal rugae.

#### Material examined

 $OMAN - \textbf{Dhofar} \bullet w, holotype; Dhalkout; 16.707°N, 53.251°E; alt. 34 m; 19 Nov. 2017; SF; M.R. Sharaf leg.; CASENT0845901; KSMA \bullet 12 w, paratypes; same collection data as for holotype; KSMA \bullet 12 w, paratypes; same collection data as for holotype; KSMA \bullet 12 w, paratypes; same collection data as for holotype; KSMA • 12 w, paratypes; same collection data as for holotype; MSMA • 12 w, paratypes; same collection data as for holotype; same$ 



**Fig. 32.** *Crematogaster jacindae* Sharaf & Hita Garcia, 2019, paratype, worker (CASENT0922856, AntWeb.org (Michele Esposito)). **A.** Body in profile. **B.** Head in full-face view. **C.** Distribution map.



**Fig. 33.** *Meranoplus mosalahi* Sharaf, 2019, paratype, worker (CASENT0922861, AntWeb.org (Michele Esposito)). **A.** Body in profile. **B.** Head in full-face view. **C.** Distribution map.

1 aberrant worker with reduced postpetiole; same collection data as for holotype; KSMA • 1 w; same collection data as for holotype; WMLC • 1 w; same collection data as for holotype; CASENT0922861; CASC • 3 w; Agdaroot; 17.089° N, 54.442° E; 18 Nov. 2017; SW; A. Mostafa leg.; KSMA.

# **Ecological and biological notes**

*Meranoplus mosalahi* inhabits shaded areas in Dhalkoout forests with ample small shrubs and grasses. Workers of this species are slow moving and forage on the ground where the soil is moderately moist (Sharaf & Aldawood 2019).

# Geographic range

Meranoplus mosalahi is endemic to Oman.

Genus *Messor* Forel, 1890

Messor ebeninus Santschi, 1927 Fig. 34

Messor semirufus var. ebeninus Santschi, 1927: 229 (w) Lebanon. Palearctic.

# **Diagnosis**

Uniform black, posterior margin of head with 1–5 setae at each side; propodeum broadly angulate; propodeum with 1–2 pairs of setae, one pair on each petiole and postpetiole; several pairs over gastral tergite.

### **Material examined**

OMAN – **Dhofar** • 6 w; Dhalkout Road, Aghbaroot Village; 16.798° N, 53.554° E; alt. 1034 m; 18 Nov. 2017; HP; M.R. Sharaf leg.; KSMA • 1 w; Dhalkout; 16.707° N, 53.251° E; alt. 34 m; 19 Nov. 2017; HP; M.R. Sharaf leg.; KSMA.

#### **Ecological and biological notes**

Workers of this species can be found abundantly in most valleys of the Arabian Peninsula, nesting in ground under stones, and foraging in high numbers on ground and feeding on various plant seeds (Collingwood 1985).

# Geographic range


*Messor ebeninus* was originally described from Lebanon and has been recorded from several Palearctic countries, including Oman, KSA, Kuwait, UAE, Yemen (Collingwood 1985; Collingwood & Agosti 1996; Collingwood *et al.* 2011), Egypt (Sharaf 2006), Israel (Vonshak & Ionescu-Hirsch 2009), Iran (Paknia *et al.* 2008), and Turkey (Kiran & Karaman 2012). This species is reported here for the first time in Dhofar.

Messor galla (Mayr, 1904) Fig. 35


Stenamma (Messor) barbarum var. galla Mayr. 1904: 5 (w) Ethiopia. Afrotropic.

#### **Diagnosis**

Body brown, gaster black-brown; cephalic surface entirely smooth except for median rugae; dorsum of propodeum with one or more pairs of standing setae; posterior margin of head with one or more pairs of projecting setae on each side; postpetiole in profile with a sharp ventral tooth projecting anteriorly.



**Fig. 34.** *Messor ebeninus* Santschi, 1927, major worker (CASENT0922882, AntWeb.org (Michele Esposito)). **A**. Body in profile. **B**. Head in full-face view. **C**. Distribution map.



**Fig. 35.** *Messor galla* (Mayr, 1904), worker (CASENT0904127, AntWeb.org (Will Ericson)). **A**. Body in profile. **B**. Head in full-face view. **C**. Distribution map.

This species was not collected during the present study.

# Ecological and biological notes

Nothing has been published on the ecology of this species. Most likely, *M. galla* has nesting and feeding habits similar to other species of *Messor* of the region.

# Geographic range

A species originally described from Ethiopia and known from the northern Africa savannah and Sahel zones (Bolton 1982). Since reported from the Arabian Peninsula, Oman, KSA, and Yemen (Collingwood & Agosti 1996). This species was recorded from Dhofar based on two specimens studied by Collingwood & Agosti (1996).

Genus Monomorium Mayr, 1855

*Monomorium carbo* Forel, 1910 Fig. 36

Monomorium salomonis var. carbo Forel, 1910: 251 (w) Eritrea. Afrotropic.

# **Diagnosis**

Color uniform dark brown to black-brown; maximum diameter of eye 0.24–0.26 × head width; anterior median margin of clypeus feebly concave; posterior margin of head shallowly concave; eye with 7 ommatidia in longest row; metanotal groove shallowly impressed; posterior margin of head with a pair of setae; mesosomal dorsum without setae; petiole and postpetiole each with 1–2 pairs of backward directed hairs; first gastral tergite with numerous evenly distributed setae; cephalic dorsum dull, shagreenate-punctulate; first gastral tergite shining, with superficial reticulations.

## **Material examined**

This species was not collected during the present study.

# **Ecological and biological notes**

Nothing has been published on the ecology of this species.

# Geographic range

A species originally described from Ethiopia and later recorded from Oman, KSA (Collingwood & Agosti 1996), and UAE (Collingwood *et al.* 2011). *Monomorium carbo* was reported from Dhofar based on a single worker specimen (Collingwood & Agosti 1996).


Monomorium clavicorne André, 1881

Fig. 37


Monomorium clavicorne André, 1881: 68 (w) Israel. Palearctic.

#### **Diagnosis**

Uniform clear yellow; head in full-face view distinctly longer than broad; terminal funicular segment enlarged, more than twice as long as the two preceding segments; eyes oval, with a ring of ommatidia encircling two inner short rows of 2–3 ommatidia; promesonotal dorsum shallowly convex; metanotal groove sharply-defined; petiole massive, slightly higher than postpetiolar node in profile; anterior



**Fig. 36.** *Monomorium carbo* Forel, 1910, syntype, worker (CASENT0249908, AntWeb.org (Shannon Hartman)). **A**. Body in profile. **B**. Head in full-face view. **C**. Distribution map.



**Fig. 37.** *Monomorium clavicorne* André, 1881, major worker (CASENT0922879, AntWeb.org (Michele Esposito)). **A**. Body in profile. **B**. Head in full-face view. **C**. Distribution map.

peduncle short; cephalic surface smooth and shining; mesosoma with only two pairs of standing hairs, one on pronotal corners and one on propodeum (Fig. 37).

#### Material examined

# Holotype

ISRAEL • pinned worker; Jaffa; CASENT0915416; MNHN.

OMAN – **Dhofar** • 5 w; Ayn Hamran; 17.100° N, 54.284° E; alt. 106 m; 20 Nov. 2017; SF; M.R. Sharaf leg.; KSMA • 1 w; Ayn Sahlanot; 17.148° N, 54.179° E; alt. 151 m; 16 Nov. 2017; SF; M.R. Sharaf leg.; KSMA.

#### **Ecological and biological notes**

Workers were collected from dry leaf litter next to a tree of *Prosopis*.

# Geographic range

*Monomorium clavicorne* was described from Israel and subsequently recorded from several countries in the Palearctic Region including Egypt, Iran, Israel, and Palestine, KSA, Lebanon, Morocco, Syria, Turisia, Turkey, and UAE (Sharaf *et al.* 2018b). The above specimens represent a new species record for Oman.

# *Monomorium sahlbergi* Emery, 1898 Fig. 38

Monomorium sahlbergi Emery, 1898: 131 (w, q) Israel. Palearctic.

### **Diagnosis**

This species is most similar to the cosmopolitan species *Monomorium pharaonis* (Linnaeus, 1758) from which it can be recognized by the fine longitudinal striations on head, the smooth first gastral tergite, and the dark patches in front of the eyes.

#### Material examined

OMAN – **Dhofar** • 1 w; Dhalkout; 16.707° N, 53.251° E; alt. 34 m; 19 Nov. 2017; SF; M.R. Sharaf leg.; CASENT0922875; KSMA.

# **Ecological and biological notes**

*Monomorium sahlbergi* prefers nesting directly in moist soil of banana plantations which is rich in decaying livestock feces (Sharaf *et al.* 2017c). Pselaphine beetles were observed close their nests in the Socotra Archipelago.

# Geographic range


This species was described from India (Forel 1902) and is recorded from the Socotra Archipelago by Sharaf *et al.* (2017c). Our collection represents a new record for Dhofar.

# **Monomorium exiguum** Forel, 1894 Fig. 39


Monomorium exiguum Forel, 1894: 85 (w) Ethiopia. Afrotropic.

## Diagnosis

Color varies from clear yellow to uniform dark brown, usually with a pair of brown patches on first gastral tergite; metanotal groove sharply impressed; propodeal dorsum and declivity meeting in a rounded convexity; body smooth and shining, except for metanotal cross-ribs on sides of metanotal groove.



**Fig. 38.** *Monomorium sahlbergi* Emery, 1898, worker (CASENT0922304, AntWeb.org (Michele Esposito)). **A**. Body in profile. **B**. Head in full-face view. **C**. Distribution map.



**Fig. 39.** *Monomorium exiguum* Forel, 1894, worker (CASENT0922878, AntWeb.org (Michele Esposito)). **A**. Body in profile. **B**. Head in full-face view. **C**. Distribution map.

#### Lectotype

ETHIOPIA • Shoa, 3; CASENT0101870; MHNG.

## **Paralectotype**

ETHIOPIA • same collection data as for lectotype; CASENT0101853; MHNG.

OMAN – **Dhofar** • 1 w; Ayn Dirbat; 17.106° N, 54.453° E; alt. 207 m; 17 Nov. 2017; SF; M.R. Sharaf leg.; KSMA.

#### **Ecological and biological notes**

Monomorium exiguum is the most widely distributed species of the M. monomorium species group of the Arabian Peninsula. It has a remarkable ability to inhabit most types of environments including natural and urban sites, native and established agricultural areas, and nests in leaf litter, in sandy and clay soils, or under rocks and bark (Sharaf et al. 2018a, 2018b). This diversity of habitats could reflect the occurrence of several cryptic species currently listed under one name.

# Geographic range

This species was originally described from Ethiopia and is widely distributed in several zoogeographical regions including the Palearctic (Sharaf *et al.* 2018b), the Afrotropical (Bolton 1987; Sharaf *et al.* 2017c), the Malagasy Region (Heterick 2006), and the Mediterranean Basin (Gòmez & Espadaler 2006; Sharaf 2006). For details of geographical distribution see Sharaf *et al.* (2018b). Bolton (1987) commented on the variability in color, "from clear yellow to dark brown", and felt the name as then understood concealed more than one valid species. Heterick (2006) sought to clarify the situation by defining forms of varying color by defining lectotypes of earlier varietal names and synonymizing those names under *M. exiguum*. Our collection represents a new record for Dhofar.

**Monomorium floricola** (Jerdon, 1851) Fig. 40

Atta floricola Jerdon, 1851: 107 (w) India. Indomalaya.

### **Diagnosis**


An easily recognizable species by color with head and gaster uniformly dark brown or black, mesosoma, petiole, and postpetiole clear yellow; the petiolar node low and broadly conical, little higher than postpetiole in profile; body surface unsculptured and glossy.

# **Material examined**

OMAN – **Dhofar** • 1 w; Ayn Dirbat; 17.106° N, 54.453° E; alt. 207 m; 17 Nov. 2017; SF; M.R. Sharaf leg.; KSMA.

# **Ecological and biological notes**

Workers were collected foraging in leaf litter under a tree of *Ziziphus* sp. Although the gynes of *M. floricola* are wingless apparently affecting colony dispersal, the species has successfully spread into the tropics and subtropics (Wetterer 2010b). This species can nest in tiny cavities in temperate regions where buildings, especially greenhouses, are heated. A 'budding phenomenon' is known for colonies of this species where large colonies divide into smaller colonies (Snelling 2005; Wetterer 2010b). In addition, colonies are polygynous and polydomous. These biological and ecological characteristics have apparently allowed *M. floricola* to successfully colonize new habitats world-wide.



**Fig. 40.** *Monomorium floricola* (Jerdon, 1851), worker (CASENT0922876, AntWeb.org (Michele Esposito)). **A**. Body in profile. **B**. Head in full-face view. **C**. Distribution map.

# Geographic range

It was originally described from India, but now is a successful pantropical tramp species known from the Afrotropical (Bolton 1987), the Malagasy (Heterick 2006), the Nearctic (Krombein *et al.* 1979), the Neotropical (Kempf 1972), and the Polynesian (Wilson & Taylor 1967) Regions. This species is a new record for Oman and the Arabian Peninsula.

# **Monomorium niloticum** Emery, 1881 Fig. 41

Monomorium niloticum Emery, 1881b: 533 (w) Egypt. Palearctic.

#### **Diagnosis**

Gaster dark contrasting with red head and mesosoma; first of three segments forming club being shorter than the second; head smooth with superficial sculpture; head in full-face view with eyes fail or just break head sides; metanotal groove steeply angled; mesosoma with several pairs of projecting setae. This species looks similar to *M. venustum* (Smith, 1858) that share color and body measurments but *M. venustum* can be separated by the lack of the mesosomal setae.

#### Material examined

OMAN – **Dhofar •** 19 w; Dhalkout; 16.727° N, 53.249° E; alt. 623 m; 18 Nov. 2017; SF; M.R. Sharaf leg.; KSMA • 1 w; same collection data as for preceding; CASENT0922859; CASC • 2 w; Dhalkout Road, Aghbaroot Village; 16.798° N, 53.554° E; alt. 1034 m; 18 Nov. 2017; SF; M.R. Sharaf leg.; KSMA.

# **Ecological and biological notes**

Workers of *M. niloticum* were found nesting in a moderately moist clay soil, while several workers were found foraging on a small shrub. Additional workers were collected nesting under a stone in dry soil rich in feces of domestic animals.

# Geographic range


This species was originally described from Egypt and is the most common species of *Monomorium* in the Arabian Peninsula, recorded from all countries (Collingwood 1985; Collingwood & Agosti 1996; Collingwood *et al.* 2011; Sharaf *et al.* 2018a) except Kuwait. It has been recorded from Israel (Vonshak & Ionescu-Hirsch 2009). This species was recorded in Dhofar by Collingwood (1985).

# *Monomorium subopacum* (Smith, 1858) Fig. 42


Myrmica subopaca Smith, 1858: 127 (w, q) Portugal (Madeira Is.). Afrotropic.

### **Diagnosis**

Color brown, gaster darker than head and mesosoma; eyes with 9–11 ommatidia in longest row; head densely and finely reticulate to reticulate-shagreenate; metanotal groove feebly impressed; mesosoma without standing setae; postpetiole with a single pair of backward directed hairs; dorsal cephalic surface reticulate-granulate to shagreenate-punctulate and without setae; petiole and postpetiole each with a single pair of setae.



**Fig. 41.** *Monomorium niloticum* Emery, 1881, worker (CASENT0922859, AntWeb.org (Michele Esposito)). **A**. Body in profile. **B**. Head in full-face view. **C**. Distribution map.



**Fig. 42.** *Monomorium subopacum* (Smith, 1858), worker (CASENT0922877, AntWeb.org (Michele Esposito)). **A**. Body in profile. **B**. Head in full-face view. **C**. Distribution map.

OMAN – **Dhofar** • 1 w; Dhalkout Road, Aghbaroot Village; 16.798° N, 53.554° E; alt. 1034 m; 18 Nov. 2017; SF; M.R. Sharaf leg.; KSMA • 1 w; Ayn Ashat; 16.998° N, 53.820° E; alt. 202 m; 21 Nov. 2017; SF; M.R. Sharaf leg.; KSMA • 1 w; Ayn Razat; 17.124° N, 54.238° E; alt. 98 m; 20 Nov. 2017; SF; M.R. Sharaf leg.; CASENT0922877; KSMA.

#### **Ecological and biological notes**

This species was foraging on the ground under a tree of Vachellia.

# Geographic range

Originally described from Portugal, widely distributed in North Africa from Egypt to Morocco; also occurring in northern and eastern regions of the Mediterranean Basin and the Afrotropical Region (Bolton 1987). In the Arabian Peninsula, it has been recorded from Oman, Yemen (Collingwood & Agosti 1996), KSA (Collingwood 1985), and UAE (Collingwood *et al.* 2011). Our collection represents a new record for Dhofar.

# Monomorium venustum (Smith, 1858)

Fig. 43

Myrmica venusta Smith, 1858: 126 (w) Syria. Palearctic.

#### **Diagnosis**

Differential diagnosis is given under *M. niloticum*.

#### **Material examined**

This species was not collected during the present study.

### **Ecological and biological notes**

In KSA, this species has been collected foraging on the ground near plants and other native vegetation. Several workers were observed carrying plant seeds and dead insects.

# Geographic range

A species originally described from Syria and recorded from some countries in the Arabian Peninsula including Oman, KSA, Kuwait (Collingwood & Agosti 1996; Sharaf *et al.* 2015a). This species was recorded from Dhofar by Collingwood (1985) based on two workers. It closely resembles *M. niloticum* in size and color but has a considerably limited regional distribution.

Genus *Nesomyrmex* Wheeler, 1910


Nesomyrmex micheleae Sharaf, 2020

Fig. 44


Nesomyrmex micheleae Sharaf, 2020 in Sharaf et al. 2020b: 335 (w) Oman. Afrotropic.

# **Diagnosis**

Bicolored species with head black-brown, mesosoma, petiole, postpetiole, and appendages brown, gaster golden yellow; median clypeal carina distinct; petiolar node nearly hexagonal from above; area in front of eyes and median cephalic surface irregularly, longitudinally rugulose; body covered with erect, blunt, stout, and moderately short setae.



**Fig. 43.** *Monomorium venustum* (Smith, 1858), syntype, worker (CASENT0902221, AntWeb.org (Will Ericson)). **A**. Body in profile. **B**. Head in full-face view. **C**. Distribution map.



**Fig. 44.** *Nesomyrmex micheleae* Sharaf, 2020, paratype, worker (CASENT0922872, AntWeb.org (Michele Esposito)) **A**. Body in profile. **B**. Head in full-face view. **C**. Distribution map.

OMAN – **Dhofar** • w, holotype; Ayn Sahlanot; 17.148° N, 54.179° E; alt. 151 m; 16 Nov. 2017; BS; M.R. Sharaf leg.; KSMA • 2 w, paratypes; same collection data as for holotype; CASENT0922872; KSMA.

# Ecological and biological notes

The three workers of *N. micheleae* were foraging on a large tree in Ayn Sahlanot of the Dhofar and collected using a beating sheet. Additional collecting in a broad range of habitats in Dhofar were not successful in finding additional material (Sharaf *et al.* 2020b).

# Geographic range

Known only from Oman.

Genus Pheidole Westwood, 1839

**Pheidole megacephala** (Fabricius, 1793) Fig. 45

Formica megacephala Fabricius, 1793: 361 (s.) Mauritius (former Île de France). Malagasy.

# **Diagnosis**

# Major worker

Head, mesosoma, petiole, and postpetiole brown, gaster black-brown. Head heart shaped, with deep emarginate posterior margin; cephalic surface with short-irregular longitudinal rugae anteriorly and sculpture absent from posterior two thirds of head; hypostomal margin without median process and with minute to inconspicuous submedian teeth; promesonotum smooth and shiny; mesosoma feebly punctate; katepisternum and lateropropodeum with superficial sculpture; postpetiole from above about  $1.9 \times$  as broad as petiole.

#### **Material examined**


# Holotype

MAURITIUS • Camizard Mt, Bambous; 20.3328° S, 57.723° E, 375 m a.s.l.; 27 May 2005; B.L. Fisher *et al.* leg.; rainforest, ex rotten log; BLF12051; CASENT0104990 (CASC).

OMAN – **Dhofar** • 2 s, 2 mw; Dhalkout Road, Aghbaroot Village; 16.798° N, 53.554° E; alt. 1034 m; 18 Nov. 2017; SF; M.R. Sharaf leg.; KSMA • 12 s, 37 mw; Ayn Sahlanot; 17.148° N, 54.179° E; alt. 151 m; 16 Nov. 2017; SF; M.R. Sharaf leg.; KSMA • 2 s; Ayn Hamran; 17.100° N, 54.284° E; alt. 106 m; 20 Nov. 2017; SF, SW; M.R. Sharaf leg.; KSMA • 8 s, 13 mw; Ayn Ashat; 16.998° N, 53.820° E; alt. 202 m; 21 Nov. 2017; SF; M.R. Sharaf leg.; KSMA • 7 mw; Dhalkout; 16.727° N, 53.249° E; alt. 623 m; 18 Nov. 2017; SF; M.R. Sharaf leg.; KSMA • 2 s, 2 mw; Dhalkout; 16.693° N, 53.156° E; alt. 628 m; 18 Nov. 2017; SF; M.R. Sharaf leg.; KSMA • 4 mw; Ayn Dirbat; 17.106° N, 54.453° E; alt. 207 m; 17 Nov. 2017; SF; M.R. Sharaf leg.; KSMA • 1 mw; Ayn Razat; 17.124° N, 54.238° E; alt. 98 m; 20 Nov. 2017; SF; M.R. Sharaf leg.; KSMA

## **Ecological and biological notes**

This species nests in soil, under stones, and is frequently associated with leaf litter. Majority of specimens were collected during this study near trees of *Vachellia*.



**Fig. 45.** *Pheidole megacephala* (Fabricius, 1793), major worker (CASENT0922894, AntWeb.org (Michele Esposito)). **A**. Body in profile. **B**. Head in full-face view. **C**. Distribution map.

# Geographic range

The type location of *Pheidole megacephala* was not precise, but generally is accepted as from Mauritius. It, however, is widely spread world-wide (Sarnat *et al.* 2015). It has been recorded from Oman, KSA, Kuwait, Yemen (Collingwood & Agosti 1996), and UAE (Collingwood *et al.* 2011). This species is recorded for the first time in Dhofar.

**Pheidole sculpturata** Mayr, 1866 Fig. 46

Pheidole sculpturata Mayr, 1866: 897 (s) South Africa. Afrotropic.

# **Diagnosis**

# Major worker

Head deeply emarginate in full-face view; cephalic surface densely reticulate-rugulose except for longitudinal rugae located between frontal carinae; metanotal groove deeply impressed; propodeal spines acute and upward directed; postpetiole seen from above about twice as broad as long, distinctly and acutely dentate at widest point; whole dorsum covered with dense fine pale pilosity.

#### Material examined

OMAN – **Dhofar** • 2 s, 4 mw; Dhalkout Road, Aghbaroot Village; 16.798° N, 53.554° E; alt. 1034 m; 18 Nov. 2017; SF; M.R. Sharaf leg.; KSMA.

#### Ecological and biological notes

This species was found nesting under a rock in dry loose soil next to small shrubs.

### Geographic range

*Pheidole sculpturata* was originally described from South Africa and is widely distributed in the Afrotropical Region (Collingwood 1985). It has been recorded from KSA (Collingwood 1985), Oman, Yemen (Collingwood & Agosti 1996), and UAE (Collingwood *et al.* 2011). This species is recorded for the first time in Dhofar.

Genus Strumigenys Smith, 1860

**Strumigenys membranifera** Emery, 1869 Fig. 47

Strumigenys (Trichoscapa) membranifera Emery, 1869: 24 (w) Italy. Palearctic.


# **Diagnosis**

Dull yellow to yellow-brown; mandibles with 12 teeth, arranged in a series of 7 larger teeth basally followed by 4 denticles and a small terminal tooth; eyes minute, with few ommatidia, situated ventrally on antennal scrobes; metanotal groove absent; in profile, spongiform appendages of petiole and postpetiole well-developed; cephalic pilosity restricted to one pair of setae; cephalic dorsum with appressed pubescence; mesosomal dorsum with scattered minute appressed pubescence; cephalic dorsum reticulate-punctate and dull; sides of mesosoma and propodeal dorsum and declivity smooth (Fig. 47).


# **Material examined**

### **Syntype**

ITALY • Portici; 24 Sep. 1867; CASENT0102081; MSNG.



**Fig. 46.** *Pheidole sculpturata* Mayr, 1866, major worker (CASENT0281616, AntWeb.org (Shannon Hartman)). **A**. Body in profile. **B**. Head in full-face view. **C**. Distribution map.



**Fig. 47.** *Strumigenys membranifera* Emery, 1869, worker (CASENT0922883, AntWeb.org (Michele Esposito)). **A**. Body in profile. **B**. Head in full-face view. **C**. Distribution map.

#### Additional material

OMAN – **Dhofar** • 1 w; Dhalkout; 16.707° N, 53.251° E; alt. 34 m; 19 Nov. 2017; SF; M.R. Sharaf leg.; KSMA.

### **Ecological and biological notes**

*Strumigenys membranifera* was collected from leaf litter in a shaded area in Dhalkout Forest where the soil was moist, and grasses and shrubs were abundant.

# Geographic range

A pantropical species, originally described from Italy, this is a tramp species widespread outside the tropics (Brown & Wilson 1959; Bolton 1983, 2000; Wetterer 2011). The first record from the Arabian Peninsula was from UAE (Bolton 2000) and later this species was reported from KSA and Qatar (Sharaf *et al.* 2014, 2015b). The genus and species are recorded for the first time from Oman.

Genus *Tetramorium* Mayr, 1855

**Tetramorium caldarium** (Roger, 1857) Fig. 48

Tetrogmus caldarius Roger, 1857: 12 (w, q) Germany. Palearctic.

# **Diagnosis**

Color yellow or yellow-brown, gaster brown or black-brown; frontal carinae distinct, running posteriorly behind level of eyes; antennal scrobes less-marked; eyes with seven to eight ommatidia in longest row; propodeal spines acute, small, and triangular; cephalic dorsum feebly and finely longitudinally rugulose; body setae stout, blunt, and short.

### **Material examined**


OMAN – **Dhofar** • 4 w; Dhalkout Road, Aghbaroot Village; 16.798° N, 53.554° E; alt. 1034 m; 18 Nov. 2017; SF; M.R. Sharaf leg.; KSMA • 2 w; Ayn Ashat; 16.998° N; 53.820° E; alt. 202 m; 21 Nov. 2017; SF; M.R. Sharaf leg.; KSMA • 1 w; Ayn Razat; 17.130° N, 54.236° E; alt. 121 m; 20 Nov. 2017; SF; M.R. Sharaf leg.; KSMA • 1 w; Dhalkout; 16.693° N, 53.156° E; alt. 628 m; 18 Nov. 2017; SF; M.R. Sharaf leg.; KSMA • 9 w; Ayn Hamran; 17.086° N, 54.280° E; alt. 56 m; 22 Nov. 2017; SF; M.R. Sharaf leg.; KSMA • 1 w; same collection data as for preceding; CASENT0922858; CASC.

### **Ecological and biological notes**

The nesting habits of *T. caldarium* include soil, leaf litter or under stones where soil is rich in organic matter such as feces of domestic animals (camels). The species was collected from several sites near trees of *Ziziphus*. Several workers feigned death when disturbed.

#### Geographic range

Tetramorium caldarium was originally described from Poland and with a speculated African origin (Bolton 1980). The species has a wide global distribution (Wetterer & Hita Garcia 2015). It has been recorded from several countries in the Arabian Peninsula including Oman (Sharaf *et al.* 2018a), KSA, Yemen (Collingwood 1985; Collingwood & Agosti 1996), and the Socotra Archipelago (Collingwood *et al.* 2004; Sharaf *et al.* 2017c). Tetramorium caldarium is reported for the first time in Dhofar.



**Fig. 48.** *Tetramorium caldarium* (Roger, 1857), worker (CASENT0922858, AntWeb.org (Michele Esposito)). **A**. Body in profile. **B**. Head in full-face view. **C**. Distribution map.

# **Tetramorium lanuginosum** Mayr, 1870 Fig. 49

Tetramorium lanuginosum Mayr, 1870: 976 (w) Indonesia (Java). Indomalaya.

# **Diagnosis**

Color ranges from light brown to dark brown, gaster darker than body; anterior clypeal margin with small median notch; cephalic surface strongly reticulate-rugose; eyes with 8–10 ommatidia in longest row; frontal carinae well-marked; antennal scrobes well-defined; mesosoma convex in profile; metanotal groove indistinct; propodeal spines long and sharp; gaster smooth and shiny; body hairs long and profuse, bifid and simple.

# **Material examined**

# Holotype

INDONESIA • Java, Batavia; CASENT0235202; NHMW.

#### **Additional material**

OMAN – **Dhofar •** 1 w; Dhalkout, 16.727° N, 53.249° E; alt. 623 m; 18 Nov. 2017; SF; M.R. Sharaf leg.; KSMA • 2 w; Dhalkout Road, Aghbaroot Village; 16.798° N, 53.554° E; alt. 1034 m; 18 Nov. 2017; SF; M.R. Sharaf leg.; KSMA • 5 w; Ayn Dirbat; 17.106° N, 54.453° E; alt. 207 m; 17 Nov. 2017; SF; M.R. Sharaf leg.; KSMA • 1 w; Salalah; 17.019° N, 54.065° E; alt. 9 m; 18 Nov. 2017; SF; M.R. Sharaf leg.; KSMA • 5 w; Dhalkout; 16.707° N, 53.251° E; alt. 34 m; 19 Nov. 2017; SF; M.R. Sharaf leg.; KSMA • 1 w; same collection data as for preceding; CASENT0922857; CASC • 1 w; Ayn Razat; 17.124° N, 54.238° E; alt. 98 m; 20 Nov. 2017; SF; M.R. Sharaf leg.; KSMA • 11 w; Dhalkout; 16.693° N, 53.156° E; alt. 628 m; 18 Nov. 2017; SF; M.R. Sharaf leg.; KSMA.

### **Ecological and biological notes**

The diverse nesting and feeding habits presumably has allowed a successful worldwide distribution. Nests are built in moist soil under stones, in leaf litter (Sharaf *et al.* 2018a), under trunks of dead palm trees, and in soil that is rich in organic matter (Sharaf *et al.* 2017c). In Dhofar, workers are foraging on ground in a shaded area with dense plant cover of grasses and shrubs.

#### Geographic range


It is a successful tramp species, originally described from Indonesia which has widely dispersed into tropical and subtropical regions (Bolton 1976; Wetterer 2010a; Hita Garcia & Fisher 2011; Agavekar *et al.* 2017). It has been previously collected from Oman (Sharaf *et al.* 2018a), KSA (Collingwood & Agosti 1996), the Socotra Archipelago (Collingwood *et al.* 2004; Sharaf *et al.* 2017c), Egypt (Sharaf 2006), and Palestine (Vonshak & Ionescu-Hirsch 2009). This species is recorded for the first time in Dhofar.

# **Tetramorium sericeiventre** Emery, 1877 Fig. 50


Tetramorium sericeiventre Emery, 1877: 370 (w) Eritrea. Afrotropic.

# **Diagnosis**

Color red-brown to brown, or dark brown, gaster darker than body; frontal carinae shallowly developed; propodeal spines acute; metanotal groove indistinct; propodeal lobes long, of same length as propodeal spines; in profile petiolar nodes rectangular; cephalic surface, mesosoma, petiole, postpetiole, and gaster with sparse and stout standing hairs, propodeum bare.



**Fig. 49.** *Tetramorium lanuginosum* Mayr, 1870, worker (CASENT0922857, AntWeb.org (Michele Esposito)). **A**. Body in profile. **B**. Head in full-face view. **C**. Distribution map.



**Fig. 50.** *Tetramorium sericeiventre* Emery, 1877. worker (CASENT0922884, AntWeb.org (Michele Esposito)). **A**. Body in profile. **B**. Head in full-face view. **C**. Distribution map.

# Material examined

### **Syntype**

ERITREA • Bogos Sciotel; O. Beccari leg.; MHNG.

# **Additional material**

OMAN – **Dhofar •** 1 w; Ayn Sahlanot; 17.148° N, 54.179° E; alt.151 m; 16 Nov. 2017; SF; M.R. Sharaf leg.; KSMA • 1 w; same collection data as for preceding; CASENT0922884; CASC • 9 w; Ayn Ashat; 16.998° N, 53.820° E; alt. 202 m; 21 Nov. 2017; SF; M.R. Sharaf leg.; KSMA • 1 w; Ayn Dirbat; 17.106° N, 54.453° E; alt. 207 m; 17 Nov. 2017; SF; M.R. Sharaf leg.; KSMA.

### Ecological and biological notes

This species nests in soil under stones or in leaf litter (Bolton 1980). It is abundant in areas where *Vachellia* and *Calotropis procera* (Aiton) W.T.Aiton (Apocynaceae Juss.) plants occur (Sharaf *et al.* 2013). Workers are predators on other ants (Lévieux 1972). This species is basically found wherever it is comparatively hot and there is sandy soil and no closed canopy (Bolton 1980). This explains the broad geographic distribution in the vast areas of the Arabian deserts.

# Geographic range

Originally described from Eritrea, it is known from the Afrotropical, the Malagasy, and the Southern Palaearctic Regions (Hita Garcia & Fisher 2011). Sharaf *et al.* (2013) pointed out the remarkable wide geographic distribution of this species in the Arabian Peninsula, as previously mentioned by Collingwood (1985), Collingwood & Agosti (1996), and Collingwood *et al.* (2011). This species is recorded for the first time in Dhofar.

Genus *Trichomyrmex* Mayr, 1865

*Trichomyrmex mayri* (Forel, 1902) Fig. 51


*Monomorium (Parholcomyrmex) gracillimum* var. *mayri* Forel, 1902: 209 (w) India. Indomalaya, lectotype worker, CASENT0249904 (MHNG).

# **Diagnosis**

Unicolorous dark brown or black-brown; posterior margin of head transversely striolate; promesonotum in profile nearly flat or weakly convex; propodeal dorsum with transverse fine and dense sculpture. *Trichomyrmex mayri* looks similar to *T. destructor* (Jerdon, 1851), from which it can be separated only by the unicolorous body; *T. destructor* has head, mesosoma, petiole, and postpetiole yellow to brown yellow, gaster dark brown.

### **Material examined**

OMAN – **Dhofar** • 9 w; Ayn Sahlanot; 17.147° N, 54.180° E; alt. 134 m; 16 Nov. 2017; BS; M.R. Sharaf leg.; KSMA • 9 w; Ayn Hamran; 17.086° N, 54.280° E; alt. 56 m; 22 Nov. 2017; SF; M.R. Sharaf leg.; KSMA • 17 w; Ayn Sahlanot; 17.148° N, 54.179° E; alt. 151 m; 16 Nov. 2017; SW; M.R. Sharaf leg.; KSMA • 1 w; same collection data as for preceding; CASENT0922869; CASC • 4 w; Ayn Hamran; 17.100° N, 54.284° E; alt. 106 m; 20 Nov. 2017; SF; M.R. Sharaf leg.; KSMA • 9 w; Dhalkout; 16.707° N, 53.251° E; alt. 34 m; 19 Nov. 2017; SF; M.R. Sharaf leg.; KSMA • 2 w; Salalah; 17.019° N, 54.065° E; alt. 9 m; 18 Nov. 2017; BS; M.R. Sharaf leg.; KSMA • 2 w; Dhalkout Road, Aghbaroot Village; 16.798° N, 53.554° E; alt. 1034 m; 18 Nov. 2017; SF; M.R. Sharaf leg.; KSMA • 21 w; Ayn Dirbat; 17.106° N, 54.453° E; alt. 207 m; 17 Nov. 2017; SF; M.R. Sharaf leg.; KSMA • 6 w; Ayn Ashat; 16.998° N, 53.820° E; alt. 202 m; 21 Nov. 2017; SF; M.R. Sharaf leg.; KSMA • 14 w; Ayn



**Fig. 51.** *Trichomyrmex mayri* (Forel, 1902), worker (CASENT0922869, AntWeb.org (Michele Esposito)). **A**. Body in profile. **B**. Head in full-face view. **C**. Distribution map.

Hamran; 17.086° N, 54.280° E; alt. 56 m; 22 Nov. 2017; SF; M.R. Sharaf leg.; KSMA • 6 w; Ayn Razat; 17.124° N, 54.238° E; alt. 98 m; 20 Nov. 2017; BS; M.R. Sharaf leg.; KSMA.

# **Ecological and biological notes**

This species has diverse nesting habits that include soil, under stones, in leaf litter, under barks, and in rotten wood and fruits (Sharaf *et al.* 2016b, 2017c, 2018a) which may explain the wide geographical distribution in the Arabian Peninsula. This species is often found in areas with the following plants species: *Citrus limon* (L.) Osbeck (Rutaceae Juss.), mango tree, *Mangifera indica* L. (Anacardiaceae R.Br.), *Myoporum insulare* R.Br. (Scrophulariaceae Juss.), *Juniperus procera* Hochst. ex Endl. (Cupressaceae Gray), *Psidium guajava* L. (Myrtaceae Juss.), *Coffea arabica* L. (Rubiaceae Juss.), *Eragrostis* Wolf. (Poaceae Barnhart), *Cochliasanthus caracalla* (L.) Trew (Fabaceae), *Boswellia sacra* Flück. (Burseraceae Kunth), date palm, *Phoenix dactylifera* L. (Arecaceae Bercht. & J.Presl), and *Vachellia* sp. (Sharaf *et al.* 2016b, 2017c, 2018a).

# Geographic range

*Trichomyrmex mayri* was originally described from India and has widely been introduced or dispersed into several countries in the Palearctic (Sharaf *et al.* 2016b) and the Afrotropical (Bolton 1987) Regions. The species has been previously recorded from the Arabian Peninsula (Collingwood 1985; Collingwood & Agosti 1996; Sharaf *et al.* 2013, 2016b), the Socotra Archipelago (Collingwood *et al.* 2004; Sharaf *et al.* 2017c), Egypt (Sharaf 2006), and Palestine (Vonshak & Ionescu-Hirsch 2009). This species was collected in Dhofar by Collingwood (1985).

Subfamily Ponerinae Lepeletier, 1835 Genus *Anochetus* Mayr, 1861

**Anochetus sedilloti** Emery, 1884 Fig. 52

Anochetus sedilloti Emery, 1884: 377 (w) Tunisia. Palearctic.

#### **Diagnosis**

Head, mandibles, antennae, and legs orange, mesosoma and petiole red, gaster dark brown; mandibles long and straight, inserted in middle of front margin of head; posterior margin of head deeply emarginate; eyes rounded, relatively large with about 25 ommatidia in longest row; scapes when laid back from their insertions reach median part of posterior margin of head; metanotal groove feeble; propodeal dorsum about 1.53 of declivity length, both making an obtuse angle in profile.

#### Material examined


OMAN – **Dhofar** • 2 w; Ayn Ashat; 16.998° N, 53.820° E; alt. 202 m; 21 Nov. 2017; HP; M.R. Sharaf leg.; KSMA.

# **Ecological and biological notes**

Two workers were collected foraging on the ground immediately after sunset. In the Asir Mountains, a single worker was observed by Collingwood (1985) foraging on ground in the early morning. Nothing is specifically known regarding the ecology of this species

# Geographic range

Anochetus sedilloti was originally described from Tunisia and has been recorded from KSA, India, and North Africa (Collingwood 1985). It is widespread in the Sahel area of Africa (Taylor et al. 2016; Diame et al. 2017). The genus is first recorded from Oman by the new species Anochetus annetteae Sharaf, 2017. Our collections represent a new species record for Oman.



**Fig. 52.** *Anochetus sedilloti* Emery, 1884, worker (CASENT0922865, AntWeb.org (Michele Esposito)). **A**. Body in profile. **B**. Head in full-face view. **C**. Distribution map.

# Genus *Brachyponera* Emery, 1900

# **Brachyponera sennaarensis** (Mayr, 1862) Fig. 53

Ponera sennaarensis Mayr, 1862: 721 (w) Sudan. Afrotropic.

### **Diagnosis**

Body dark brown to black-brown, tibiae, antennae, and tarsi red; head broader than mesosoma; metanotal groove well-impressed; petiolar node high and thick; first and second gastral tergites separated by a distinct constriction; sting powerful; body surfaces covered with dense pubescence.

### Material examined

OMAN – **Dhofar** • 5 w; Ayn Razat; 17.124° N, 54.238° E; alt. 98 m; 20 Nov. 2017; HP; M.R. Sharaf leg.; KSMA • 5 w; Ayn Hamran; 17.086° N, 54.280° E; alt. 6 m; 22 Nov. 2017; M.R. Sharaf leg.; KSMA • 2 w; Ayn Razat; 17.130° N, 54.236° E; alt. 121 m; 20 Nov. 2017; HP; M.R. Sharaf leg.; KSMA • 6 w; Dhalkout; 16.707° N, 53.251° E; alt. 34 m; 19 Nov. 2017; HP; M.R. Sharaf leg.; KSMA • 1 w; same collection data as for preceding; CASENT0922868; CASC • 5 w; Dhalkout; 16.705° N, 53.24453° E; alt. 43 m; 18 Nov. 2017; HP; M.R. Sharaf leg.; KSMA • 5 w; Ayn Dirbat; 17.106° N, 54.453° E; alt. 207 m; 17 Nov. 2017; SF; M.R. Sharaf leg.; KSMA • 6 w; Dhalkout; 16.693° N, 53.156° E; alt. 628 m; 18 Nov. 2017; SF; M.R. Sharaf leg.; KSMA • 1 w; Ayn Hamran; 17.100° N, 54.284° E; alt. 106 m; 20 Nov. 2017; HP; M.R. Sharaf leg.; KSMA • 3 w; Salalah; 17.019° N, 54.065° E; alt. 9 m; 18 Nov. 2017; HP; M.R. Sharaf leg.; KSMA • 1 w; Dhalkout Road, Aghbaroot Village; 16.798° N, 53.554° E; alt. 1034 m; 18 Nov. 2017; HP; M.R. Sharaf leg.; KSMA.

# **Ecological and biological notes**

Brachyponera sennaarensis inhabits a wide range of habitats in the Arabian Peninsula, associated with moist soil and leaf litter around date palm trees, under rocks, logs, or beneath debris near human settlements, in manicured parks, backyards of homes and agricultural production areas (Collingwood 1985; Collingwood & Agosti 1996; Sharaf *et al.* 2017c, 2018a). The species is generalized forager, feeding on seeds or on other ants (Dejean & Lachaud 1994).

### Geographic range

A species described originally from Sudan, *B. sennaarensis* is widely distributed throughout Africa and the Middle East, including the Arabian Peninsula (Collingwood 1985; Collingwood & Agosti 1996; Collingwood *et al.* 2011) and the Socotra Archipelago (Sharaf *et al.* 2017c). *Brachyponera sennaarensis* was collected in Dhofar by Collingwood (1985).


Genus *Hypoponera* Santschi, 1938

*Hypoponera ragusai* (Emery, 1894) Fig. 54


Ponera ragusai Emery, 1894: 28 (w) Italy (Sicily). Palearctic.

# Diagnosis

Color yellow to light brown-yellow; scapes in full-face view fail to reach posterior margin of head; eyes minute of 1–3 facets, situated near to posterior margin of clypeus; petiole thick, 1.5 times as broad as long; subpetiolar process subtriangular.



**Fig. 53.** *Brachyponera sennaarensis* (Mayr, 1862), worker (CASENT0922868, AntWeb.org (Michele Esposito)). **A**. Body in profile. **B**. Head in full-face view. **C**. Distribution map.



**Fig. 54.** *Hypoponera ragusai* (Emery, 1894), worker (CASENT0922863, AntWeb.org (Michele Esposito)). **A**. Body in profile. **B**. Head in full-face view. **C**. Distribution map.

#### Material examined

OMAN – **Dhofar •** 15 w, 1 m; Dhalkout; 16.707° N, 53.251° E; alt. 34 m; 19 Nov. 2017; SF; M.R. Sharaf leg.; KSMA • 1 w; same collection data as for preceding; CASENT0922863; CASC • 6 w; Ayn Hamran; 17.086° N, 54.280° E; alt. 56 m; 22 Nov. 2017; SF; M.R. Sharaf leg.; KSMA • 1 w; Ayn Razat; 17.124° N, 54.238° E; alt. 98 m; 20 Nov. 2017; SF; M.R. Sharaf leg.; KSMA • 1 w; Dhalkout; 16.693° N, 53.156° E; alt. 628 m; 18 Nov. 2017; SF; M.R. Sharaf leg.; KSMA.

# **Ecological and biological notes**

Workers were collected in a shaded area with dense native grasses and shrubs, whereas several specimens were found nesting in moist soil under stones. A nest series was found also in leaf litter under a tree of *Ziziphus* sp.

# Geographic range

Although originally described from Italy, *H. ragusai* has spread worldwide into all zoogeographical regions (Bolton & Fisher 2011; Bharti *et al.* 2015). In the Arabian Peninsula, *H. ragusai* has been collected from KSA (Collingwood 1985), and UAE (Collingwood *et al.* 2011). The above specimens represent the first species record for Oman.

Genus Leptogenys Roger, 1861

*Leptogenys maxillosa* (Smith, 1858) Fig. 55

Ponera maxillosa Smith, 1858: 93 (w, m) Mauritius. Malagasy.

#### **Diagnosis**

Body opaque dark brown to black-brown; in full-face view hypostomal teeth visible, anterior clypeal margin makes an obtuse angle medially; anterior clypeal margin with 2 long setae; mandibles falcate; median portion of clypeus projects as a lobe; tarsal claws pectinate.

# **Material examined**

This species was not collected in the present study.

# **Ecological and biological notes**


This species has been found associated with roadside leaf litter under shrubs (Collingwood 1985). *Leptogenys maxillosa* has been reported as a specialized predator of isopods in Brazil (Lattke 2011), and nest entrances can be detected by exoskeletons of their prey (Freitas 1995). *Leptogenys maxillosa* is a pantropical tramp species adapted to inhabiting disturbed areas, and frequently found nesting in slots and cavities of buildings in urban areas (Freitas 1995).

# Geographic range

Leptogenys maxillosa was described originally from Mauritius and this ant is now recorded from the Afrotropical, the Neotropical (Bolton 1975) and the Malagasy (Rakotonirina & Fisher 2014) Regions. It was listed from KSA and Oman (Dhofar) by Collingwood (1985) and Collingwood & Agosti (1996).

# **Discussion**

With our new survey, we raise the number of known ant species in Dhofar from 21 to 53, and for Oman as a whole from 123 to 130 (see Appendix). We expect that there are still many ant species yet to be



**Fig. 55.** *Leptogenys maxillosa* (Smith, 1858), syntype, worker (CASENT0102266, AntWeb.org (April Nobile)). **A.** Body in profile. **B.** Head in full-face view. **C.** Distribution map.

found in Dhofar and Oman, through sampling additional habitats and using other methods such as pitfall traps, winkler extraction, baits, etc. An example of species missed in the current survey are species of *Cataglyphis*, commonly called desert ants. Although six species of *Cataglyphis* have been recorded from Dhofar (*C. adenensis*, *C. arenaria*, *C. isis*, *C. rubra*, *C. sabulosa*, and *C. urens*; Collingwood 1985; Collingwood & Agosti 1996), no *Cataglyphis* were collected during this study. The sampling methodology and the study sites were not well-suited for finding these fast-moving, generally desert-inhabiting ants, therefore, the use of pitfall traps in the inland desert areas is supposed to be useful to collect members of this genus.

Oman is situated at the confluence of three zoogeographical realms, the Afrotropical, the Palearctic, and the Indomalayan biogeographic realms, and harbors faunal elements of all three regions (Table 2; Guichard 1980; Larsen & Larsen 1980; Cowie 1989; Hausmann 2009). Our new collections and previous literature records indicate that 43% (23 species) of the known ant fauna of Dhofar is associated with the Afrotropical biogeographic realm. The remaining taxa are Palearctic (38%; 20 species), Indomalayan (8%; 4 species), and a single species from both the Malagasy and Neotropical Regions (1%). This Afrotropical preponderance has been documented in other taxa in Dhofar (Guichard 1980; Larsen & Larsen 1980; Cowie 1989; Waterston & Pittaway 1991; Schneider & Krupp 1993; Taiti *et al.* 2000; Weygoldt *et al.* 2002; Hausmann 2009; Polak & Verovnik 2009; Neubert & van Damme 2012; Ball 2014; Hájek & Reiter 2014; Sharaf & Aldawood 2019).

Dhofar, however, has a notable proportion of apparently endemic Omani species (9%) represented by five species: *Lepisiota dhofara*, *Lepisiota elbazi*, *Crematogaster jacindae*, *Meranoplus mosalahi*, and *Nesomyrmex micheleae*. Along with the Asir Mountains of southwestern KSA, Dhofar is one area of the Arabian Peninsula that has a high number of endemic taxa in various animal groups including amphibians (Arnold 1980), reptiles (Kooij 2001; Šmíd 2010; Melnikov & Pierson 2012), birds (Ball 2014; Ball *et al.* 2015), Isopoda (Taiti *et al.* 2000), Amblypygi (Weygoldt *et al.* 2002), Lepidoptera (Larsen & Larsen 1980; Hausmann 2009), Isoptera (Cowie 1989), Odonata (Waterston & Pittaway 1991; Schneider & Krupp 1993), Coleoptera (Hájek & Reiter 2014), and Hymenoptera (Collingwood & Agosti 1996; Pesenko & Pauly 2009; Sharaf & Aldawood 2019).

The great native biodiversity of Dhofar, however, is threatened by human activities (Mack *et al.* 2000), through habitat destruction (Rounaghi & Hosseinian 2018) and the introduction of invasive species (Clavero & García-Berthou 2005). Dhofar is one of the most important areas on the Arabian Peninsula regarding tourism. It is anticipated that the unique ecosystems will be impacted negatively by human activities and additional introductions of invasive species. Ten invasive non-native ant species are now known from Dhofar: *Tapinoma melanocephalum, Paratrechina longicornis, Cardiocondyla wroughtonii, Monomorium exiguum, M. floricola, Pheidole megacephala, Strumigenys membranifera, Tetramorium caldarium, T. lanuginosum*, and *Hypoponera ragusai*. The percentage of non-native species found in Dhofar compared to the total ant fauna is ~18%, which is a relatively high proportion. These species have adapted successfully to a wide range of habitats worldwide (Wetterer 2010a, 2012; Wetterer & Hita Garcia 2015), including countries of the Arabian Peninsula (Collingwood 1985; Collingwood & Agosti 1996; Collingwood *et al.* 2011; Sharaf *et al.* 2014, 2015b, 2017c, 2018a, 2018b).

For the ant fauna of Oman (Table 2) there is a prevalence of faunal elements from the Palearctic Region (68 species, 53%) followed by Afrotropical faunal elements (45 species, 34%), and five species, *C. maculatus*, *M. galla*, *T. sericeiventre*, *Tr. mayri*, and *B. sennaarensis*, are widely distributed throughout both the Palearctic and the Afrotropical Regions. Nine species (7%) are from the Indomalayan Region: *L. sericea* (Forel, 1892), *C. breviscapa* Seifert, 2003, *C. minutior* Forel, 1899, *C. wroughtonii* (Forel, 1890), *E. latinodis* (Mayr, 1872), *M. floricola* (Jerdon, 1851), *P. parva* Mayr, 1865, *T. lanuginosum* Mayr, 1870, *and Tr. destructor* (Jerdon, 1851). Two species from the Neotropical Region, *T. melanocephalum* 

**Table 2.** Faunal analysis of Oman.

Bioregion	No of species/130	Percentage
Afrotropic	45	34%
Palearctic	68	53%
Afrotropic & Palearctic	5	4%
Indomalaya	9	7%
Malagasy	1	1%
Neotropic	2	2%

and *C. emeryi* (2%), and a single species *Ph. megacephala* (1%) from the Malagasy Region. The number of endemic species (15 species/12%) is relatively low compared to the large geographical area of Oman and the broad diversity of habitats that characterizes the country.

All of the non-native ant species now known from Dhofar tend to be most common in human-disturbed environments. This habitat preference enables successful invasions into urban habitats worldwide (Harada 1990; Wetterer *et al.* 1999; Wetterer 2009). Several of these species are known to severely impact native species in areas where they invade, particularly when they reach high densities. Government-supported conservation programs are needed to protect the unique natural habitats of Dhofar from disturbance and maintain the remarkable flora and fauna of this special area of the Arabian Peninsula.

# **Acknowledgments**

We thank the following colleagues: Boris Kondratieff for critical editing; Barry Bolton for suggestions that improved the work; Francisco Hita Garcia (Paco) and Georg Fischer for valuable comments; Brian Fisher, Michele Esposito (California Academy of Sciences, San Francisco) for imaging the species and permission to use images of type material in AntWeb.org; Annette Patzelt and Saif Al-Hatmi (Oman Botanic Garden) for support during the field work in Oman; Brian Taylor for confirming identification of some species; Bernard Landry (MHNG), Isabelle Zuercher (NHMB) for the loan of type material. We are grateful to Hathal Al Dhafer and Ahmed Mostafa for valuable help in field work. Thanks also go to two anonymous reviewers for useful comments. Mostafa Sharaf thanks Stephen Judd, Shirley Judd, Tony Hunter (WMLC), and James Hogan (Oxford University Museum of Natural History) for kind hospitality during his visit to the UK. This work was supported by the Researchers Supporting Project number (RSP-2021/107), King Saud University, Riyadh, Saudi Arabia.

# References

Agavekar G., Hita Garcia F. & Economo E.P. 2017. Taxonomic overview of the hyperdiverse ant genus *Tetramorium* Mayr (Hymenoptera, Formicidae) in India with descriptions and X-ray microtomography of two new species from the Andaman Islands. *PeerJ* 5: e3800. https://doi.org/10.7717/peerj.3800

Aldawood A.S., Sharaf M.R. & Taylor B. 2011. First record of the myrmicine ant genus *Carebara* Westwood, 1840 (Hymenoptera, Formicidae) from Saudi Arabia with description of a new species, *C. abuhurayri* sp. n. *ZooKeys* 92: 61–69. https://doi.org/10.3897/zookeys.92.770

Al-Awadhi T., Al-Shukili A. & Al-Amri Q. 2011. The use of remote sensing & geographical information systems to identify vegetation: the case of Dhofar Governorate (Oman). 34<sup>th</sup> International Symposium on Remote Sensing, Sydney, Australia, 10–15 April, 2011.

Allen C.H. Jr 2016. "1: Land and People". *In: Oman: The Modernization of the Sultanate*: 1–8. Routledge, Abingdon, New York.

Andersen A.N. 2000. The Ants of Northern Australia: A Guide to the Monsoonal Fauna. CSIRO Publishing.

André E. 1881. Catalogue raisonné des Formicides provenant du voyage en Orient de M. Abeille de Perrin et description des espèces nouvelles. *Annales de la Société entomologique de France* (6) 1: 53–78.

AntWeb 2022. Version 8.8. California Academy of Science. Available from http://www.antweb.org [accessed 23 Aug. 2022].

Arnold E.N. 1980. The reptiles and amphibians of Dhofar, Southern Arabia. *Journal of Oman Studies Special Report* 2: 273–332.

Ball L. 2014. An investigation of odonate communities within Wadi Sayq, Dhofar province, Oman (Insecta: Odonata). *Check List* 10 (4): 857–863. https://doi.org/10.15560/10.4.857

Ball L., Al-Fazari W. & Borrell J.S. 2015. Birds of Wadi Sayq, Dhofar, Oman: British Exploring Society Expeditions January–March 2012 and 2013. *Sandgrouse* 37 (1): 2–12.

Baroni Urbani C. 1977. Materiali per una revisione della sottofamiglia Leptanillinae Emery (Hymenoptera: Formicidae). *Entomologica Basiliensia* 2: 427–488.

Bharti H., Akbar S.A., Wachkoo A.A. & Singh J. 2015. Taxonomic studies on ant genus *Hypoponera* (Hymenoptera: Formicidae: Ponerinae) from India. *Asian Myrmecology* 7: 37–51. https://doi.org/10.20362/am.007005

Bolton B. 1975. A revision of the ant genus *Leptogenys* Roger (Hymenoptera: Formicidae) in the Ethiopian region with a review of the Malagasy species. *Bulletin of the British Museum (Natural History)*. *Entomology* 31: 235–305. Available from https://www.biodiversitylibrary.org/page/2355462 [accessed 25 Jul. 2022].

Bolton B. 1976. The ant tribe Tetramoriini (Hymenoptera: Formicidae). Constituent genera, review of smaller genera and revision of *Triglyphothrix* Forel. *Bulletin of the British Museum (Natural History)*. *Entomology* 34: 281–379. Available from https://www.biodiversitylibrary.org/page/41005164 [accessed 25 Jul. 2022].

Bolton B. 1980. The ant tribe Tetramoriini (Hymenoptera: Formicidae). The genus *Tetramorium* Mayr in the Ethiopian zoogeographical region. *Bulletin of the British Museum (Natural History)*. *Entomology* 40: 193–384. Available from https://www.biodiversitylibrary.org/page/2330038 [accessed 25 Jul. 2022].

Bolton B. 1982. Afrotropical species of the myrmicine ant genera *Cardiocondyla*, *Leptothorax*, *Melissotarsus*, *Messor* and *Cataulacus* (Formicidae). *Bulletin of the British Museum (Natural History)*. *Entomology* 45: 307–370. Available from https://www.biodiversitylibrary.org/page/2304987 [accessed 25 Jul. 2022].

Bolton B. 1983. The Afrotropical dacetine ants (Formicidae). *Bulletin of the British Museum (Natural History)*. *Entomology* 46: 267–416. https://doi.org/10.5281/zenodo.26848

Bolton B. 1987. A review of the *Solenopsis* genus-group and revision of Afrotropical *Monomorium* Mayr (Hymenoptera: Formicidae). *Bulletin of the British Museum (Natural History)*. *Entomology* 54: 263–452. Available from https://www.biodiversitylibrary.org/page/41033255 [accessed 25 Jun. 2022].

Bolton B. 1994. *Identification Guide to the Ant Genera of the World*. Harvard University Press, Cambridge, MA.

Bolton B. 1995. *A New General Catalogue of the Ants of the World*. Harvard University Press, Cambridge, MA.

Bolton B. 2000. The ant tribe Dacetini. *Memoirs of the American Entomological Institute* 65: 1–1028.

Bolton B. 2021. *An Online Catalog of the Ants of the World*. Available from http://antcat.org [accessed 30 Dec. 2021].

Bolton B. & Fisher B.L. 2011. Taxonomy of Afrotropical and West Palaearctic ants of the ponerine genus *Hypoponera* Santschi (Hymenoptera: Formicidae). *Zootaxa* 2843: 1–118. https://doi.org/10.11646/zootaxa.2843.1.1

Borowiec L. & Salata S. 2013. Ants of Greece – additions and corrections (Hymenoptera: Formicidae). *Genus (Wrocław)* 24: 335–401. https://doi.org/10.5281/ZENODO.11430

Brandão C.R.F. 2000. Major regional and type collections of ants (Formicidae) of the world and sources for the identification of ant species. *In*: Agosti D., Majer J., Alonso L.E. & Schultz T.R. (eds) *Ants. Standard Methods for Measuring and Monitoring Biodiversity*. Biological diversity handbook series 3: 172–185. Smithsonian Institution Press, Washington D.C. and London.

Brown W.L. Jr & Wilson E.O. 1959. The evolution of the dacetine ants. *Quarterly Review of Biology* 34: 278–294.

CIAWF. 2020. Central Intelligence Agency. Available from <a href="https://theodora.com/wfbcurrent/oman/oman">https://theodora.com/wfbcurrent/oman/oman</a> geography.html [accessed 26 Dec. 2021].

Clavero M. & García-Berthou E. 2005. Invasive species are a leading cause of animal extinctions. *Trends in Ecology & Evolution* 20: 110. https://doi.org/10.1016/j.tree.2005.01.003

Collingwood C.A. 1985. Hymenoptera: Fam. Formicidae of Saudi Arabia. *Fauna of Saudi Arabia* 7: 230–302.

Collingwood C.A. & Agosti D. 1996. Formicidae (Insecta: Hymenoptera) of Saudi Arabia (part 2). *Fauna of Saudi Arabia* 15: 300–385.

Collingwood C.A. & van Harten A. 2001. Additions to the ant fauna of Yemen (Hymenoptera, Formicidae). *Esperiana. Buchreihe zur Entomologie* 8: 559–568.

Collingwood C.A., Tigar B.J. & Agosti D. 1997. Introduced ants in the United Arab Emirates. *Journal of Arid Environments* 37: 505–512. https://doi.org/10.1006/jare.1997.0309

Collingwood C.A., Pohl H., Guesten R., Wranik W. & van Harten A. 2004. The ants (Insecta: Hymenoptera: Formicidae) of the Socotra Archipelago. *Fauna of Arabia* 20: 473–495.

Collingwood C.A., Agosti D., Sharaf M.R. & van Harten A. 2011. Order Hymenoptera, family Formicidae. *Arthropod Fauna of the UAE* 4: 405–474.

Cowie R.H. 1989. The zoogeographical composition and distribution of the Arabian termite fauna. *Biological Journal of the Linnean Society* 36: 157–168. https://doi.org/10.1111/j.1095-8312.1989.tb00488.x

Dejean A. & Lachaud J.-P. 1994. Ecology and behavior of the seed-eating ponerine ant *Brachyponera* sennaarensis. *Insectes Sociaux* 41: 191–210. https://doi.org/10.1007/BF01240478

Dey D. & Coumar A. 2008. Report of a third *Camponotus* species with metapleural gland from the world and first from India (Hymenoptera: Formicidae: Formicinae: Camponotni). *Acta Entomologica Sinica* 51: 234–236. Available from https://www.antwiki.org/wiki/images/2/21/Dey\_&\_Coumar\_2008.pdf [accessed 18 Aug. 2022].

Diame L., Taylor B., Blatrix R., Vayssières J.F., Rey J.Y., Grechi I. & Diarra K. 2017. A preliminary checklist of the ant (Hymenoptera, Formicidae) fauna of Senegal. *Journal of Insect Biodiversity* 5 (15): 1–16. https://doi.org/10.12976/jib/2017.5.15

El-Sheikh M.A. 2013. Weed vegetation ecology of arable land in Salalah, Southern Oman. *Saudi Journal of Biological Sciences* 20 (3): 291–304. https://doi.org/10.1016/j.sjbs.2013.03.001

Emery C. 1869. Enumerazione dei formicidi che rinvengonsi nei contorni di Napoli con descrizioni di specie nuove o meno conosciute. *Annali dell'Accademia degli Aspiranti Naturalisti* Secunda Era 2: 1–26.

Emery C. 1877. Catalogo delle formiche esistenti nelle collezioni del Museo Civico di Genova. Parte prima. Formiche provenienti dal Viaggio dei signori Antinori, Beccari e Issel nel Mar Rosso e nel paese dei Bogos. [concl.]. *Annali del Museo Civico di Storia Naturale Giacomo Doria* 9: 363–381. https://doi.org/10.5281/zenodo.25409

Emery C. 1881a. Spedizione italiana nell'Africa equatoriale. Risultati zoologici. Formiche. *Annali del Museo Civico di Storia Naturale Giacomo Doria* 16: 270–276.

Emery C. 1881b. Viaggio ad Assab nel Mar Rosso dei Signori G. Doria ed O. Beccari con il R. Avviso "Esploratore" dal 16 novembre 1879 al 26 febbraio 1880. I. Formiche. *Annali del Museo Civico di Storia Naturale Giacomo Doria* 16: 525–535. https://doi.org/10.5281/zenodo.25414

Emery C. 1884. Materiali per lo studio della fauna Tunisina raccolti da G. e L. Doria. III. Rassegna delle formiche della Tunisia. [part]. *Annali del Museo Civico di Storia Naturale Giacomo Doria* 21 [(2) 1]: 373–384. https://doi.org/10.5281/zenodo.6293971

Emery C. 1892. Sopra alcune formiche raccolte dall'Ingegnere L. Bricchetti Robecchi nel paese dei Somali. Dummy reference. *Annali del Museo Civico di Storia Naturale Giacomo Doria* 32 [(2) 12]: 110–122. https://doi.org/10.5281/zenodo.25431

Emery C. 1894. Descrizione di una nuova Formica di Sicilia. Il Naturalista Siciliano 14: 28.

Emery C. 1897. Formiche raccolte da Don Eugenio dei Principi Ruspoli, durante l'ultimo suo viaggio nelle regioni dei Somali e dei Galla. *Annali del Museo Civico di Storia Naturale Giacomo Doria* 38 [(2) 18]: 595–605.

Emery C. 1898. Beiträge zur Kenntniss der palaearktischen Ameisen. Öfversigt af Finska Vetenskaps-Societetens Förhandlingar 20: 124–151. https://doi.org/10.5281/zenodo.14980

Emery C. 1901. Spicilegio mirmecologico. Bullettino della Società Entomologica Italiana 33: 57–63.

Emery C. 1915a. Sur le type de *Camponotus maculatus* (*Formica maculata* F.) (Hym. Formicidae). *Bulletin de la Société entomologique de France* 1915: 79–80. Available from https://www.biodiversitylibrary.org/page/9212999 [accessed 25 Jul. 2022].

Emery C. 1915b. Formiche raccolte nell'Eritrea dal Prof. F. Silvestri. *Bollettino del Laboratorio di Zoologia Generale e Agraria della Reale Scuola Superiore d'Agricoltura in Portici* 10: 3–26. Available from https://www.biodiversitylibrary.org/page/14972248 [accessed 25 Jul. 2022].

Espadaler X. 2007. The ants of El Hierro (Canary Islands). *In*: Snelling R.R., Fisher B.L. & Ward P.S. (eds) *Advances in Ant Systematics (Hymenoptera: Formicidae): Homage to E.O. Wilson - 50 Years of Contributions*: 113–127. Memoirs of the American Entomological Institute 80.

Espadaler X. & Bernal V. 2003. Exotic ants in the Canary Islands (Hymenoptera, Formicidae). *Vieraea* 31: 1–7.

Evenhuis N.L. 2019. The insect and spider collections of the world website. Available from http://hbs.bishopmuseum.org/codens/ [accessed 10 May 2019].

Fabricius J.C. 1793. Entomologia systematica emendata et aucta. Secundum classes, ordines, genera, species, adjectis synonimis, locis observationibus, descriptionibus. Tome 2. C.G. Proft, Hafniae [Copenhagen]. https://doi.org/10.5962/bhl.title.125869

Fabricius J.C. 1798. *Supplementum Entomologiae Systematicae*. Proft and Storch, Hafniae [Copenhagen]. https://doi.org/10.5962/bhl.title.122153

Finzi B. 1936. Risultati scientifici della spedizione di S.A.S. il Principe Alessandro della Torre e Tasso nell'Egitto e peninsola del Sinai. XI. Formiche. *Bulletin. Société entomologique d'Egypte* 20: 155–210.

Finzi B. 1940 ("1939"). Formiche della Libia. *Memorie della Società Entomologica Italiana* 18: 155–166.

Forel A. 1890. *Aenictus-Typhlatta* découverte de M. Wroughton. Nouveaux genres de Formicides. *Annales de la Société entomologique de Belgique* 34: cii—cxiv.

Forel A. 1892. Die Akazien-*Crematogaster* von Prof. Keller aus dem Somaliland. *Zoologischer Anzeiger* 15: 140–143.

Forel A. 1894. Abessinische und andere afrikanische Ameisen, gesammelt von Herrn Ingenieur Alfred Ilg, von Herrn Dr. Liengme, von Herrn Pfarrer Missionar P. Berthoud, Herrn Dr. Arth. Müller etc. *Mitteilungen der Schweizerischen Entomologischen Gesellschaft* 9: 64–100.

Forel A. 1899. Heterogyna (Formicidae). Fauna Hawaiiensis 1: 116–122.

Forel A. 1902. Myrmicinae nouveaux de l'Inde et de Ceylan. *Revue suisse de Zoologie* 10: 165–249. https://doi.org/10.5962/bhl.part.13792

Forel A. 1903. Mélanges entomologiques, biologiques et autres. *Annales de la Société entomologique de Belgique* 47: 249–268.

Forel A. 1904. Note sur les fourmis du Musée Zoologique de l'Académie Impériale des Sciences à St. Pétersbourg. *Ezhegodnik Zoologicheskago Muzeya* 8: 368–388.

Forel A. 1910. Ameisen aus der Kolonie Erythräa. Gesammelt von Prof. Dr. K. Escherich (nebst einigen in west-Abessinien von Herrn A. Ilg gesammelten Ameisen). Zoologische Jahrbücher. Abteilung für Systematik, Geographie und Biologie der Tiere 29: 243–274.

Forel A. 1913. Fourmis de la faune méditerranéenne récoltées par MM. U. et J. Sahlberg. *Revue suisse de Zoologie* 21: 427–438. Available from https://www.biodiversitylibrary.org/page/10712981 [accessed 25 Jul. 2022].

Freitas A. 1995. Nest relocation and prey specialization in the ant *Leptogenys propefalcigera* Roger (Formicidae: Hymenoptera) in an urban area in southeastern Brazil. *Insectes Sociaux* 42: 453–456. https://doi.org/10.1007/BF01242173

Gómez K. 2017. Two exotic ants (Hymenoptera: Formicidae) new to Malta. *Boletín de la Sociedad Entomológica Aragonesa* 61: 233–235.

Gómez K. & Espadaler X. 2006. Exotic ants in the Balearic Islands. *Myrmecologische Nachrichten* 8: 225–233.

Guichard K.M. 1980. A preliminary account of the sphecid wasps of Oman (Hymenoptera, Sphecidae). *The Journal of Oman Studies, Special Report* 2: 223–232.

Hájek J. & Reiter A. 2014. Adephagous water beetles (Coleoptera: Gyrinidae, Haliplidae, Noteridae, Dytiscidae) of Yemen and Dhofar region (Oman) with description of a new *Hyphydrus* from Socotra Island. *Acta Entomologica Musei Nationalis Pragae* 54: 63–99.

Harada Y. 1990. Ant pests of the Tapinomini Tribe. *In*: Vander Meer R.K., Jaffe K. & Cedeno A. (eds) *Applied Myrmecology. A World Perspective*: 298–315. Westview Press, Boulder.

Harris R.A. 1979. A glossary of surface sculpturing. Occasional Papers in Entomology 28: 1–31.

Hausmann A. 2009. New and interesting geometrid moths from Dhofar, southern Oman (Lepidoptera, Geometridae). *Mitteilungen der Münchner Entomologischen Gesellschaft* 99: 111–128.

Heterick B. 2006. A revision of the Malagasy ants belonging to genus *Monomorium* Mayr, 1855 (Hymenoptera: Formicidae). *Proceedings of the California Academy of Sciences* (4) 57: 69–202.

Hita Garcia F. & Fisher B.L. 2011. The ant genus *Tetramorium* Mayr (Hymenoptera: Formicidae) in the Malagasy region — introduction, definition of species groups, and revision of the *T. bicarinatum*, *T. obesum*, *T. sericeiventre* and *T. tosii* species groups. *Zootaxa* 3039: 1–72. https://doi.org/10.11646/zootaxa.3039.1.1

Hölldobler B. & Wilson E.O. 1990. The Ants. Harvard University Press, Cambridge, Mass.

Hölldobler B. & Wilson E.O. 1994. *Journey to the Ants: A Story of Scientific Exploration*. Belknap Press of Harvard University Press.

Ionescu A. & Eyer P.A. 2016. Notes on *Cataglyphis* Foerster, 1850 of the *bicolor* species-group in Israel, with description of a new species (Hymenoptera: Formicidae). *Israel Journal of Entomology* 46: 109–131.

Ionescu-Hirsch A. 2009. An annotated list of *Camponotus* of Israel (Hymenoptera: Formicidae), with a key and descriptions of new species. *Israel Journal of Entomology* 39: 57–98.

Jerdon T.C. 1851. A catalogue of the species of ants found in Southern India. *Madras Journal of Literature and Science* 17: 103–127.

Kempf W. 1972. Catálogo abreviado das formigas da Regiao Neotropical. *Studia Entomologica (N.S.)* 15: 3–344.

Kiran K. & Karaman C. 2012. First annotated checklist of the ant fauna of Turkey (Hymenoptera: Formicidae). *Zootaxa* 3548: 1–38. https://doi.org/10.11646/zootaxa.3548.1.1

Klotz J., Hansen L., Pospischil R. & Rust M. 2008. *Urban Ants of North America and Europe: Identification, Biology, and Management*. Comstock Publishing Associates, Ithaca and London.

Kooij J. 2001. The herpetofauna of the Sultanate of Oman: Part 3: The true lizards, skinks and monitor lizards. *Podarcis* 2 (1): 15–26.

Krombein K.V., Hurd P.D. Jr, Smith D.R. & Burks B.D. 1979. *Catalog of Hymenoptera in America North of Mexico 2 Apocrita (Aculeata)*. Smithsonian Institution Press, Washington. https://doi.org/10.5962/bhl.title.5074

Kugler J. 1981. A new species of *Cataglyphis* Förster (Hymenoptera: Formicidae) from Israel and Sinai. *Israel Journal of Entomology* 15: 83–88.

Kugler J. 1984. The males of *Cardiocondyla* Emery (Hymenoptera: Formicidae) with the description of the winged male of *Cardiocondyla wroughtoni* (Forel). *Israel Journal of Entomology* 17: 1–21.

Kuznetsov-Ugamsky N.N. 1929. Die Gattung *Acantholepis* in Turkestan. *Zoologischer Anzeiger* 82: 477–492.

LaPolla J.S., Hawkes P.G. & Fisher B.L. 2011. Monograph of *Nylanderia* (Hymenoptera: Formicidae) of the world, Part I: *Nylanderia* in the Afrotropics. *Zootaxa* 3110: 10–36. https://doi.org/10.11646/zootaxa.3110.1.2

Larsen T.B. & Larsen K. 1980. The Butterflies of Oman. Bartholomew, Edinburgh.

Latreille P.A. 1802. Histoire naturelle des fourmis, et recueil de mémoires et d'observations sur les abeilles, les araignées, les faucheurs, et autres insectes. Impr. Crapelet (chez T. Barrois), Paris. https://doi.org/10.5962/bhl.title.11138

Lattke J.E. 2011. Revision of the New world species of the genus *Leptogenys* Roger (Insecta: Hymenoptera: Formicidae: Ponerinae). *Arthropod Systematics & Phylogeny* 69: 127–264.

Lévieux J. 1972. Le rôle des fourmis dans les réseaux trophiques d'une savane préforestière de Côte d'Ivoire. *Annales de l'Université d'Abidjan*, sér. E 5: 143–240.

Mack R.N., Simberloff D., Mark Lonsdale W., Evans H., Clout M. & Bazzaz F.A. 2000. Biotic invasions: causes, epidemiology, global consequences, and control. *Ecological Applications* 10: 689–710. https://doi.org/10.1890/1051-0761(2000)010[0689:BICEGC]2.0.CO;2

Mayr G. 1862. Myrmecologische Studien. *Verhandlungen der Kaiserlich-Königlichen Zoologisch-Botanischen Gesellschaft in Wien* 12: 649–776. https://doi.org/10.5281/zenodo.25912

Mayr G. 1866. Diagnosen neuer und wenig gekannter Formiciden. *Verhandlungen der Kaiserlich-Königlichen Zoologisch-Botanischen Gesellschaft in Wien* 16: 885–908. https://doi.org/10.5281/zenodo.25847

Mayr G. 1870. Neue Formiciden. Verhandlungen der Kaiserlich-Königlichen Zoologisch-Botanischen Gesellschaft in Wien 20: 939–996.

Mayr G. 1904. Formiciden aus Ägypten und dem Sudan. *In*: Jägerskiöld L.A. (ed.) *Results of the Swedish Zoological Expedition to Egypt and the white Nile*, *1901* Part 1 (no. 9). Library of the Royal University of Uppsala, Uppsala. https://doi.org/10.5962/bhl.title.21727

Melnikov D. & Pierson T. 2012. A new species of *Pseudotrapelus* (Agamidae, Sauria) from Dhofar, Oman. *Current Herpetology* 12: 143–151.

Miller A.G. & Morris M. 1988. *Plants of Dhofar (The Southern Region of Oman; Traditional, Economic and Medicinal Uses)*. The office of the Adviser for Conservation of the Environment, Diwan of Royal Court, Sultanate of Oman.

Moradloo S., Fard R.N., Rad S.P. & Taylor B. 2015. Records of ants (Hymenoptera: Formicidae) from Northern Iran. *Zoology in the Middle East* 61: 168–173. https://doi.org/10.1080/09397140.2015.1020611

Mosti S., Raffaelli M. & Tardelli M. 2006. A contribution to the flora of Wadi Andur (Dhofar, Southern Oman). *Webbia* 61 (2): 253–260. https://doi.org/10.1080/00837792.2006.10670805

Mosti S., Raffaelli M. & Tardelli M. 2012. Contribution to the Flora of Central-Southern Dhofar (Sultanate of Oman). *Webbia* 67 (1): 65–91. https://doi.org/10.1080/00837792.2012.10670909

Neubert E. & van Damme D. 2012. Palaeogene continental molluscs of Oman. *Contributions to Natural History* 20: 1–21.

Paknia O., Radchenko A.G., Alipanah H. & Pfeiffer M. 2008. A preliminary checklist of the ants (Hymenoptera: Formicidae) of Iran. *Myrmecological News* 11: 151–159.

Patzelt A. 2014. *Oman Plant Red Data Book*. Oman Botanic Garden Publication No. 1, Diwan of Royal Court, Oman Botanic Garden, Sultanate of Oman.

Pederzani F. 2003. *Hydaticus satoi dhofarensis* n. ssp. from Oman (Insecta, Coleoptera, Dytiscidae). *Quaderno di Studi e Notizie di Storia Naturale della Romagna* 17: 17–24.

Pesenko Y.A. & Pauly A. 2009. A contribution to the fauna of the Nomioidine bees of the Arabian Peninsula (Hymenoptera: Halictidae). *Fauna of Arabia* 24: 217–236.

Pisarski B. 1965. Les fourmis du genre *Cataglyphis* Foerst. en Irak (Hymenoptera, Formicidae). *Bulletin de l'Académie polonaise des Sciences* 13: 417–422.

Platia G. & Schimmel R. 1997. Click-beetles (Coleoptera: Elateridae) from the Sultanate of Oman with additional new species and records from neighboring regions. *Fauna of Saudi Arabia* 16: 291–318.

Polak S. & Verovnik R. 2009. Second contribution to the knowledge of the butterfly fauna of the Sultanate of Oman (Lepidoptera: Rhopalocera). *Acta Entomologica Slovenica* 17 (1): 37–44.

Rad S.P., Taylor B., Torabi R., Aram E., Abolfathi G., Afshari R., Borjali F., Ghatei M., Hediary H., Jazini F., Kiah V.H., Mahmoudi F., Safariyan F. & Seiri M. 2018. Further records of ants (Hymenoptera: Formicidae) from Iran. *Zoology in the Middle East* 64: 145–149. https://doi.org/10.1080/09397140.2018.1442301

Radchenko A. 1997. Review of ants from the subgenera *Tanaemyrmex*, *Colobopsis*, *Myrmamblis*, *Myrmosericus*, *Orthonotomyrmex* and *Paramyrmamblis* from the genus *Camponotus* (Hymenoptera, Formicidae) in the Asian Palaearctic. *Zoologicheskii Zhurnal* 76 (6): 806–815. [in Russian, English summary.]

Rakotonirina J.C. & Fisher B.L. 2014. Revision of the Malagasy ponerine ants of the genus *Leptogenys* Roger (Hymenoptera: Formicidae). *Zootaxa* 3836: 1–163. https://doi.org/10.11646/zootaxa.3836.1.1

Roger J. 1857. Einiges über Ameisen. *Berliner entomologische Zeitschrift* 1: 10–20. https://doi.org/10.1002/mmnd.18570010106

Rounaghi I. & Hosseinian Y.S.S. 2018. Effects of climate change on niche shifts of *Pseudotrapelus dhofarensis* and *Pseudotrapelus jensvindumi* (Reptilia: Agamidae) in western Asia. *PLoS ONE* 13 (5): e0197884. https://doi.org/10.1371/journal.pone.0197884

Santschi F. 1911. Formicides de diverses provenances. *Annales de la Société entomologique de Belgique* 55: 278–287.

Santschi, F. 1920. Cinq nouvelles notes sur les fourmis. *Bulletin de la Société vaudoise des Sciences naturelles* 53: 163–186.

Santschi F. 1927. Revision des *Messor* du groupe *instabilis* Sm. (Hymenopt.). *Boletín de la Real Sociedad Española de Historia Natural* 27: 225–250. https://doi.org/10.5281/zenodo.14221

Sarnat E.M., Fischer G., Guénard B. & Economo E.P. 2015. Introduced *Pheidole* of the world: taxonomy, biology and distribution. *ZooKeys* 533: 1–109. https://doi.org/10.3897/zookeys.543.6050

Schneider W. & Krupp F. 1993. Dragonfly records from Saudi Arabia with an annotated checklist of the species from the Arabian Peninsula (Insecta: Odonata). *Fauna of Saudi Arabia* 13: 63–78.

Seifert B. 2003. The ant genus *Cardiocondyla* (Insecta: Hymenoptera: Formicidae) – a taxonomic revision of the *C. elegans*, *C. bulgarica*, *C. batesii*, *C. nuda*, *C. shuckardi*, *C. stambuloffii*, *C. wroughtonii*, *C. emeryi*, and *C. minutior* species groups. *Annalen des Naturhistorischen Museums in Wien. B, Botanik, Zoologie* 104: 203–338.

Sharaf M.R. 2006. *Taxonomic and Ecological Studies on Family Formicidae (Order: Hymenoptera) in Egypt Including Some Protectorates With a Study of Some Insect Fauna Associated With Ant Species.* PhD thesis [unpublished]. Ain Shams University, Faculty of Science, Entomology Department, Cairo.

- Sharaf M.R. & Aldawood A.S. 2013. Ants of the genus *Carebara* in the Arabian Peninsula with description of a new species. *ZooKeys* 357: 67–83. https://doi.org/10.3897/zookeys.357.5946
- Sharaf M.R. & Aldawood A.S. 2019. Review of the ant genus *Meranoplus* Smith, 1853 (Hymenoptera: Formicidae) in the Arabian Peninsula with description of a new species *M. mosalahi* sp. n. from Oman. *PeerJ* 7: e6287. https://doi.org/10.7717/peerj.6287
- Sharaf M.R., Abdeldayem M.S., Aldhafer H. & Aldawood A.S. 2013. The ants (Hymenoptera: Formicidae) of Rawdhat Khorim nature preserve, Saudi Arabia, with description of a new species of the genus *Tetramorium* Mayr. *Zootaxa* 3709 (6): 565–580. https://doi.org/10.11646/zootaxa.3709.6.6
- Sharaf M.R., Fisher B.L. & Aldawood A.S. 2014. Notes on Ants of the genus *Strumigenys* F. Smith, 1860 (Hymenoptera: Formicidae) in the Arabian Peninsula, with a key to species. *Sociobiology* 61 (3): 293–301. https://doi.org/10.13102/sociobiology.v61i3.293-299
- Sharaf M.R., Collingwood C.A., Al Dhafer H.M., Al Mutairi M.S. & Aldawood A.S. 2015a. New synonyms of two Arabian ants of the genus *Monomorium* Mayr, 1855 (Hymenoptera, Formicidae). *ZooKeys* 505: 51–58. https://doi.org/10.3897/zookeys.505.9441
- Sharaf M.R., Al-Hajri S.H. & Aldawood A.S. 2015b. First record of the ant genus *Strumigenys* S. Smith, 1860 (Hymenoptera: Formicidae) from Qatar by the invasive species *S. membranifera* Emery, 1869. *Zoology in the Middle East* 61: 362–367. https://doi.org/10.1080/09397140.2015.1095514
- Sharaf M.R., Monks J., Polaszek A. & Aldawood A.S. 2016a. A remarkable new species of the genus *Lepisiota* Santschi (Hymenoptera: Formicidae) from Oman and the United Arab Emirates, with a key to the Arabian species. *Journal of Natural History* 50 (29–30): 1875–1887. https://doi.org/10.1080/00222933.2016.1180722
- Sharaf M.R., Salman S., Al Dhafer H.M., Akbar S.A., Abdel-Dayem M.S. & Aldawood A.S. 2016b. Taxonomy and distribution of the genus *Trichomyrmex* Mayr, 1865 (Hymenoptera: Formicidae) in the Arabian Peninsula, with description of two new species. *European Journal of Taxonomy* 246: 1–38. https://doi.org/10.5852/ejt.2016.246
- Sharaf M.R., Monks J., Aldawood A.S. & Polaszek A. 2017a. *Anochetus* (Hymenoptera: Formicidae) in the Arabian Peninsula, with description of a new species from Oman. *The Proceedings of the Entomological Society of Washington* 119 (1): 78–98. https://doi.org/10.4289/0013-8797.119.1.78
- Sharaf M.R., Akbar S.A., Aldawood A.S. & Hita Garcia F. 2017b. Review of the ant genus *Nesomyrmex* Wheeler, 1910 (Hymenoptera, Formicidae, Myrmicinae) from the Arabian Peninsula. *African Invertebrates* 58 (2): 21–37. https://doi.org/10.3897/AfrInvertebr.58.12782
- Sharaf M.R., Fisher B.L., Collingwood C.A. & Aldawood S.A. 2017c. Ant fauna (Hymenoptera: Formicidae) of the Socotra Archipelago (Yemen): zoogeography, distribution and description of a new species. *Journal of Natural History* 51 (5–6): 317–378. https://doi.org/10.1080/00222933.2016.1271157
- Sharaf M.R., Fisher B.L., Al Dhafer H.M., Polaszek A. & Aldawood A.S. 2018a. Additions to the ant fauna (Hymenoptera: Formicidae) of Oman: an updated list, new records and a description of two new species. *Asian Myrmecology* 9: e010004. https://doi.org/10.20362/am.010004
- Sharaf M.R., Al Dhafer H.M., Aldawood A.S. & Hita Garcia F. 2018b. Ants of the *Monomorium monomorium* species-group (Hymenoptera: Formicidae) in the Arabian Peninsula with description of a new species from southwestern Saudi Arabia. *PeerJ* 6: e4277. https://doi.org/10.7717/peerj.4277
- Sharaf M.R., Aldawood A.S. & Hita Garcia F. 2019. Review of the Arabian *Crematogaster* Lund (Hymenoptera, Formicidae), synoptic list, distribution, and description of two new species from Oman and Saudi Arabia. *ZooKevs* 898: 27–81. https://doi.org/10.3897/zookeys.898.37531

Sharaf M.R., Aldawood A.S., Mohamed A.A. & Hita Garcia F. 2020a. The genus *Lepisiota* Santschi, 1926 of the Arabian Peninsula with the description of a new species, *Lepisiota elbazi* sp. nov. from Oman, an updated species identification key, and assessment of zoogeographic affinities. *Journal of Hymenoptera Research* 76: 127–152. https://doi.org/10.3897/jhr.76.50193

Sharaf M.R., Mohamed A.A., Al Dhafer H.M. & Aldawood A.S. 2020b. *Nesomyrmex micheleae*, a new ant species (Hymenoptera: Formicidae) in Dhofar, Oman, with a synoptic list, distribution map and key to the Arabian *Nesomyrmex*. *Journal of Natural History* 54: 351–365. https://doi.org/10.1080/00222933.2020.1762013

Sharaf M.R., Mohamed A.A., Boudinot B.E., Wetterer J.K., Hita Garcia F., Al Dhafer H.M. & Aldawood A.S. 2021. *Monomorium* (Hymenoptera: Formicidae) of the Arabian Peninsula with description of two new species, *M. heggyi* sp. n. and *M. khalidi* sp. n. *PeerJ* 9: e10726. https://doi.org/10.7717/peerj.10726

Šmíd J. 2010. New remarkable snake records from Oman. Herpetology Notes 3: 329–332.

Smith F. 1858. *Catalogue of Hymenopterous Insects in the Collection of the British Museum. Part VI. Formicidae*. British Museum, London. https://doi.org/10.5962/bhl.title.20858

Snelling R.R. 2005. Wasps, ants, and bees: aculeate Hymenoptera. *In*: Lazell J. (ed.) *Island: Fact and Theory in Nature*: 283–296. University of California Press, Berkeley, CA.

Sorger D.M., Booth W., Wassie Eshete A.M., Lowman M. & Moffett W. 2017. Outnumbered: a new dominant ant species with genetically diverse supercolonies in Ethiopia. *Insectes Sociaux* 64: 141–147. https://doi.org/10.1007/s00040-016-0524-9

Taheri A. & Reyes-López L. 2018. Exotic ants (Hymenoptera: Formicidae) in Morocco: checklist, comments and new faunistic data. *Transactions of the American Entomological Society* 144 (1): 99–107. https://doi.org/10.3157/061.144.0104

Taiti S., Ferrara F. & Davolos D. 2000. The terrestrial Isopoda (Crustacea: Oniscidea) of Oman. *Fauna of Arabia* 18: 145–163.

Taylor B. 2019. *The Ants of Sub-Saharan Africa*. Available from http://antsofafrica.org [accessed 13 Jun. 2019].

Taylor B., Yefremova Z.A., Kravchenko V.B. & Müller G.C. 2016. The ants of Mali (Hymenoptera: Formicidae – a historical review and new records. *Entomofauna* 37: 545–564.

Vail K., Davis L., Wojcik D., Koehler P. & Williams D. 1994. *Structure-Invading Ants of Florida*. Cooperative Extension Service Bulletin SP 164, University of Florida Institute of Food and Agricultural Sciences, Gainesville.

Vonshak M. & Ionescu-Hirsch A. 2009. A checklist of the ants of Israel (Hymenoptera: Formicidae). *Israel Journal of Entomology* 39: 33–55.

Waterston A.R. & Pittaway A.R. 1991. The Odonata or dragonflies of Oman and neighbouring territories. *Journal of Oman Studies* 10: 131–168.

Wetterer J.K. 2008. Worldwide spread of the longhorn crazy ant, *Paratrechina longicornis* (Hymenoptera: Formicidae). *Myrmecological News* 11: 137–149.

Wetterer J.K. 2009. Worldwide spread of the ghost ant, *Tapinoma melanocephalum* (Hymenoptera: Formicidae). *Myrmecological News* 12: 23–33.

Wetterer J.K. 2010a. Worldwide spread of the wooly ant, *Tetramorium lanuginosum* (Hymenoptera: Formicidae). *Myrmecological News* 13: 81–88.

Wetterer J.K. 2010b. Worldwide spread of the flower ant, *Monomorium floricola* (Hymenoptera: Formicidae). *Myrmecological News* 13: 19–27.

Wetterer J.K. 2011. Worldwide spread of the membraniferous dacetine ant, *Strumigenys membranifera* (Hymenoptera: Formicidae). *Myrmecological News* 14: 129–135.

Wetterer J.K. 2012. Worldwide spread of the African big-headed ant, *Pheidole megacephala* (Hymenoptera: Formicidae). *Myrmecological News* 17: 51–62.

Wetterer J.K. & Hita Garcia F. 2015. Worldwide spread of *Tetramorium caldarium* (Hymenoptera: Formicidae). *Myrmecological News* 21: 93–99.

Wetterer J.K., Miller S.E., Wheeler D.E., Olson C.A., Polhemus D.A., Pitts M., Ashton I.W., Himler A.G., Yospin M.M., Helms K.R., Harken E.L., Gallaher J., Dunning C.E., Nelson M., Litsinger J., Southern A. & Burgess T.L. 1999. Ecological dominance by *Paratrechina longicornis* (Hymenoptera: Formicidae) an invasive tramp ant, in Biosphere 2. *Florida Entomologist* 82: 381–388.

Weygoldt P., Pohl H. & Polak S. 2002. Arabian whip spiders: Four new species of the genera *Charinus* and *Phrynichus* (Chelicerata: Amblypygi) from Oman and Socotra. *Fauna of Arabia* 19: 289–309.

Wilson E.O. & Taylor R.W. 1967. The ants of Polynesia. Pacific Insects Monograph 14: 1–109.

Manuscript received: 21 February 2022 Manuscript accepted: 6 July 2022 Published on: 16 September 2022 Topic editor: Tony Robillard Section editor: Gavin Broad Desk editor: Pepe Fernández

Printed versions of all papers are also deposited in the libraries of the institutes that are members of the *EJT* consortium: Muséum national d'histoire naturelle, Paris, France; Meise Botanic Garden, Belgium; Royal Museum for Central Africa, Tervuren, Belgium; Royal Belgian Institute of Natural Sciences, Brussels, Belgium; Natural History Museum of Denmark, Copenhagen, Denmark; Naturalis Biodiversity Center, Leiden, the Netherlands; Museo Nacional de Ciencias Naturales-CSIC, Madrid, Spain; Leibniz Institute for the Analysis of Biodiversity Change, Bonn – Hamburg, Germany; National Museum, Prague, Czech Republic.

**Appendix** (continued on next three pages). Updated list of ant species of Oman, (#) species recorded from the Dhofar Governorate, (\*) species described from Oman, (§) new records for the Dhofar Governorate, (+) new records for Oman.

Subfamily		Species	Bioregion
Dolichoderinae	1.	Tapinoma melanocephalum (Fabricius, 1793) (#) (§)	Neotropic/invasive
	2.	Tapinoma simrothi Krausse, 1911	Palearctic
	3.	Technomyrmex montaseri Sharaf, Collingwood, Aldawood, 2011	Palearctic/Endemic
Formicinae	4.	Camponotus aegyptiacus Emery, 1915 (#)	Palearctic
	5.	Camponotus arabicus Collingwood, 1985 (#)	Afrotropic
	6.	Camponotus atlantis Forel, 1890	Palearctic
	7.	Camponotus carbo Emery, 1877	Afrotropic
	8.	Camponotus diplopunctatus Emery, 1915 (#) (+) (§)	Afrotropic
	9.	Camponotus fellah Dalla Torre, 1893	Palearctic
	10.	Camponotus flavomarginatus Mayr, 1862 (#) (§)	Afrotropic
	11.	Camponotus foraminosus Forel, 1879	Afrotropic
	12.	Camponotus gallagheri Collingwood & Agosti, 1996 (*)	Palearctic/Endemic
	13.	Camponotus hova Forel, 1891	Afrotropic
	14.	Camponotus ilgii Forel, 1894	Afrotropic
	15.	Camponotus maculatus (Fabricius, 1782)	Afrotropic/ Palearctic
	16.	Camponotus oasium Forel, 1890 (§)	Palearctic
	17.	Camponotus sericeus (Fabricius, 1798) (#)	Afrotropic
	18.	Camponotus somalinus Andre, 1887	Afrotropic
	19.	Camponotus thoracicus (Fabricius, 1804)	Palearctic
	<i>20</i> .	Camponotus xerxes Forel, 1904	Palearctic
	21.	Cataglyphis abyssinica (Forel, 1904)	Afrotropic
	<i>22</i> .	Cataglyphis acutinodis Collingwood & Agosti, 1996	Afrotropic
	<i>23</i> .	Cataglyphis adenensis (Forel 1904) (#)	Afrotropic
	24.	Cataglyphis arenaria Finzi, 1940 (#)	Palearctic
	<i>25</i> .	Cataglyphis diehlii (Forel, 1902)	Palearctic
	26.	Cataglyphis flavobrunnea Collingwood & Agosti, 1996	Palearctic
	<i>27</i> .	Cataglyphis holgerseni Collingwood & Agosti, 1996	Palearctic
	28.	Cataglyphis isis (Forel, 1913) (#)	Palearctic
	29.	Cataglyphis livida (André, 1881)	Palearctic
	<i>30</i> .	Cataglyphis nigra (André, 1881)	Palearctic
	31.	Cataglyphis rubra (Forel, 1903) (#)	Palearctic
	<i>32</i> .	Cataglyphis sabulosa Kugler, 1981 (#)	Palearctic
	<i>33</i> .	Cataglyphis savignyi (Dufour, 1862)	Palearctic
	<i>34</i> .	Cataglyphis urens Collingwood, 1985 (#) (*)	Palearctic
	<i>35</i> .	Lepisiota canescens (Emery, 1897) (#) (§)	Afrotropic
	<i>36</i> .	Lepisiota carbonaria (Emery, 1892) (#)	Afrotropic
	<i>37</i> .	Lepisiota dhofara Collingwood & Agosti, 1996 (#) (*)	Afrotropic/Endemic

Appendix (continued). Updated list of ant species of Oman.

Subfamily		Species	Bioregion
Formicinae	38.	Lepisiota elbazi Sharaf & Hita Garcia, 2020 (#) (*)	Afrotropic/Endemic
	<i>39</i> .	Lepisiota gracilicornis (Fore 1892)	Afrotropic
	40.	Lepisiota longinoda (Arnold, 1920)	Afrotropic
	41.	Lepisiota obtusa (Emery, 1901) (#) (§)	Afrotropic
	42.	Lepisiota omanensis Sharaf & Monks, 2016 (*)	Palearctic
	<i>43</i> .	Lepisiota opaciventris (Finzi, 1936) (#) (§)	Palearctic
	44.	Lepisiota sericea (Forel, 1892)	Indomalaya
	45.	Lepisiota spinisquama (Kuznetsov-Ugamsky, 1929) (#)	Palearctic
	46.	Nylanderia flavipes (Smith, 1874)	Palearctic
	47.	Nylanderia jaegerskioeldi (Mayr, 1904) (#) (§)	Palearctic
	48.	Paratrechina longicornis (Latreille, 1802) (#) (§)	Afrotropic
	49.	Plagiolepis barbara Santschi, 1911 (#)	Palearctic
	50.	Plagiolepis boltoni Sharaf, Aldawood & Taylor, 2011	Palearctic
	<i>51</i> .	Polyrhachis lacteipennis Smith, 1858	Afrotropic
Leptanillinae	<i>52</i> .	Leptanilla islamica Baroni Urbani, 1977 (#) (+)	Afrotropic
Myrmicinae	<i>53</i> .	Aphaenogaster asmaae Sharaf, 2018 (*)	Palearctic
	<i>54</i> .	Aphaenogaster sarae Sharaf, 2018 (*)	Palearctic
	<i>55</i> .	Cardiocondyla breviscapa Seifert, 2003	Indomalaya
	56.	Cardiocondyla emeryi Forel, 1881	Neotropic/Invasive
	<i>57</i> .	Cardiocondyla gallagheri Collingwood & Agosti, 1996 (*)	Palearctic/Endemic
	58.	Cardiocondyla mauritanica Forel, 1890	Palearctic
	59.	Cardiocondyla minutior Forel, 1899 (#) (+) (§)	Indomalaya/Invasive
	60.	Cardiocondyla wroughtonii (Forel, 1890) (#) (+) (§)	Indomalaya/Invasive
	61.	Cardiocondyla yemeni Collingwood & Agosti, 1996 (#) (§)	Afrotropic
	<i>62</i> .	Carebara arabica (Collingwood & van Harten, 2001) (#) (+) (§)	Afrotropic
	<i>63</i> .	Crematogaster acaciae Forel, 1892 (#)	Afrotropic
	64.	Crematogaster aegyptiaca Mayr, 1862	Palearctic
	65.	Crematogaster antaris Forel 1894	Palearctic
	66.	Crematogaster chiarinii Emery, 1881 (#)	Afrotropic
	67.	Crematogaster delagoensis Forel, 1894	Afrotropic
	68.	Crematogaster jacindae Sharaf & Hita Garcia, 2019 (#) (*)	Afrotropic/Endemic
	69.	Crematogaster melanogaster Emery, 1895	Afrotropic
	70.	Crematogaster mimosae Santschi, 1914	Afrotropic
	71.	Crematogaster oasium Santschi, 1911	Palearctic
	72.	Crematogaster senegalensis Roger, 1863	Afrotropic
	73.	Erromyrma latinodis (Mayr, 1872)	Indomalaya
	74.	Meranoplus mosalahi Sharaf, 2019 (#) (*)	Afrotropic/Endemic
	75.	Messor caviceps (Forel, 1902)	Palearctic
	76.	Messor ebeninus Santschi, 1927 (#) (§)	Palearctic

# Appendix (continued). Updated list of ant species of Oman.

Subfamily	Species	Bioregion
Myrmicinae	77. Messor foreli Santschi, 1923	Palearctic
	78. Messor galla (Mayr, 1904) (#) (§)	Afrotropic/Palearctic
	79. Messor meridionalis (André, 1883)	Palearctic
	80. Messor muscatus Collingwood & Agosti, 1996 (*)	Palearctic/Endemic
	81. Messor rufotestaceus (Foerster, 1850)	Palearctic
	82. Messor wasmanni Krausse, 1910	Palearctic
	83. Monomorium abeillei André, 1881	Palearctic
	84. Monomorium acutinode Collingwood & Agosti, 1996 (*)	Palearctic
	85. Monomorium aeyade Collingwood & Agosti, 1996 (*)	Palearctic/Endemic
	86. Monomorium areniphilum Santschi, 191	Palearctic
	87. Monomorium barbatulum Mayr, 1877	Palearctic
	88. Monomorium bicolor Emery, 1877	Afrotropic
	89. Monomorium brunneolucidulum Collingwood & Agosti, 1996 (*)	Palearctic
	90. Monomorium carbo Forel, 1910 (#)	Afrotropic
	91. Monomorium clavicorne André, 1881 (#) (+) (§)	Palearctic
	92. Monomorium dirie Collingwood & Agosti, 1996 (*)	Palearctic/Endemic
	93. Monomorium exiguum Forel, 1894 (#) (§)	Afrotropic
	94. Monomorium floricola (Jerdon, 1851) (#) (+) (§)	Indomalaya/Invasive
	95. Monomorium gallagheri Collingwood & Agosti, 1996 (*)	Palearctic/Endemic
	96. Monomorium jizane Collingwood & Agosti, 1996	Afrotropic
	97. Monomorium niloticum Emery, 1881 (#)	Palearctic
	98. Monomorium sahlbergi Emery, 1898 (#) (+) (§)	Palearctic
	99. Monomorium subopacum (Smith, 1858) (#) (§)	Palearctic
	100.Monomorium suleyile Collingwood & Agosti, 1996	Afrotropic
	101. Monomorium tumaire Collingwood & Agosti, 1996	Afrotropic
	102.Monomorium venustum (Smith, 1858) (#)	Palearctic
	103.Nesomyrmex angulatus (Mayr, 1862)	Palearctic
	104.Nesomyrmex micheleae Sharaf, 2020 (#) (*)	Afrotropic/Endemic
	105.Pheidole katonae Forel, 1907	Afrotropic
	106.Pheidole megacephala (Fabricius, 1793) (#) (§)	Malagasy/Invasive
	107.Pheidole parva Mayr, 1865	Indomalaya
	108. Pheidole rugaticeps Emery, 1877	Afrotropic
	109.Pheidole sculpturata Mayr, 1866 (#)	Afrotropic
	110. Pheidole sinaitica Mayr, 1862	Palearctic
	111. Solenopsis omana Collingwood & Agosti, 1996 (*)	Palearctic/Endemic
	112. Strumigenys membranifera Emery, 1869 (#) (+) (§)	Palearctic/Invasive
	113. Tetramorium biskrense Forel, 1904	Palearctic
	114. Tetramorium caldarium (Roger, 1857) (#) (§)	Palearctic
	115. Tetramorium calidum Forel, 1907	Palearctic/Endemic

Appendix (continued). Updated list of ant species of Oman.

Subfamily	Species	Bioregion
Myrmicinae	116. Tetramorium chefketi Forel, 1911	Palearctic
	117. Tetramorium depressiceps Menozzi, 1933	Palearctic
	118. Tetramorium lanuginosum Mayr, 1870 (#) (§)	Indomalaya/Invasive
	119. Tetramorium sericeiventre Emery, 1877 (#) (§)	Afrotropic/Palearctic
	120. Trichomyrmex destructor (Jerdon, 1851)	Indomalaya/Invasive
	121. Trichomyrmex mayri (Forel, 1902) (#)	Afrotropic/Palearctic
	122. Trichomyrmex robustior (Forel, 1892)	Afrotropic
Ponerinae	123. Anochetus annetteae Sharaf, 2017 (*)	Palearctic/Endemic
	124. Anochetus sedilloti Emery, 1884 (#) (+) (§)	Palearctic
	125.Brachyponera sennaarensis (Mayr, 1862) (#)	Afrotropic/Palearctic
	126. Hypoponera abeillei (André, 1881)	Palearctic
	127. Hypoponera punctatissima (Roger, 1859)	Palearctic
	128. Hypoponera ragusai (Emery, 1894) (#) (+) (§)	Palearctic
	129.Leptogenys maxillosa (Smith, 1858) (#)	Afrotropic
	130.Platythyrea modesta Emery, 1899	Afrotropic