EUROPEAN ORGANIZATION FOR NUCLEAR RESEARCH





Measurements of jet quenching using semi-inclusive hadron+jet distributions in pp and central Pb–Pb collisions at $\sqrt{s_{NN}} = 5.02$ TeV

ALICE Collaboration*

Abstract

The ALICE Collaboration reports measurements of the semi-inclusive distribution of charged-particle jets recoiling from a high transverse momentum (high p_T) charged hadron, in pp and central Pb–Pb collisions at center of mass energy per nucleon–nucleon collision $\sqrt{s_{NN}} = 5.02$ TeV. The large uncorrelated background in central Pb–Pb collisions is corrected using a data-driven statistical approach, which enables precise measurement of recoil jet distributions over a broad range in $p_{T,ch jet}$ and jet resolution parameter R. Recoil jet yields are reported for R = 0.2, 0.4, and 0.5 in the range $7 < p_{T,ch jet} < 140 \text{ GeV}/c$ and $\pi/2 < \Delta \varphi < \pi$, where $\Delta \varphi$ is the azimuthal angular separation between hadron trigger and recoil jet. The low $p_{T,ch jet}$ reach of the measurement explores unique phase space for studying jet quenching, the interaction of jets with the quark–gluon plasma generated in high-energy nuclear collisions. Comparison of $p_{T,ch jet}$ distributions from pp and central Pb–Pb collisions probes medium-induced jet energy loss and intra-jet broadening, while comparison of their acoplanarity distributions explores in-medium jet scattering and medium response. The measurements are compared to theoretical calculations incorporating jet quenching.

© 2023 CERN for the benefit of the ALICE Collaboration. Reproduction of this article or parts of it is allowed as specified in the CC-BY-4.0 license.

^{*}See Appendix A for the list of collaboration members

1 Introduction

Nuclear matter under conditions of extreme temperature and pressure forms a quark–gluon plasma (QGP), the deconfined state of matter whose dynamics are governed by interactions between sub-hadronic constitutents [1, 2]. The QGP filled the early universe a few microseconds after the Big Bang, and is generated and studied today using collisions of atomic nuclei at the CERN Large Hadron Collider (LHC) and the Brookhaven Relativistic Heavy Ion Collider (RHIC). Experimental measurements at these facilities, together with their comparison to theoretical calculations, have shown that the QGP is a fluid with very low specific viscosity [3–6] that is opaque to the passage of energetic color charges [7, 8].

In hadronic collisions, jets arise in hard (high-momentum-transfer Q^2) interactions of quarks and gluons (partons) from the projectiles. The scattered partons are initially virtual and come on-shell through gluon radiation, which generates a parton shower. The shower subsequently hadronizes, and the jet can be observed in a detector as a collimated spray of hadrons. Jet reconstruction algorithms have been developed which apply both to experimental data and to theoretical calculations based on perturbative quantum chromodynamics (pQCD), providing well-controlled theory/data comparisons [9]. Jet production and substructure have been measured extensively in proton–proton (pp) collisions, and pQCD calculations are found to be in excellent agreement with such measurements over a wide kinematic range [10–21]. Jets in pp collisions therefore provide incisive probes of QCD.

In heavy-ion collisions at collider energies, jets are generated concurrently with the QGP. Following a high- Q^2 partonic interaction, the evolving parton shower interacts with the expanding and cooling QGP. These secondary interactions proceed via elastic (collisional) and inelastic (radiative) processes, which modify jet production and structure relative to jets generated in vacuum ("jet quenching"). Experimentally observable consequences of jet quenching include energy transport out of the jet cone (energy loss); modification of intra-jet structure; and jet deflection. Extensive jet quenching measurements have been carried out with nuclear collisions at RHIC and the LHC (see [7, 8, 22, 23] and references therein).

The measurement of reconstructed jets in heavy-ion collisions is challenging, however, due to the large background in the complex environment of such collisions. Initial studies of jet quenching therefore utilized high- $p_{\rm T}$ hadron production and correlations [24–33], which are more readily measurable with high precision in such an environment. High- $p_{\rm T}$ hadrons are leading fragments of jets, and inclusive high- $p_{\rm T}$ hadron yield suppression is the hallmark of partonic energy loss due to jet quenching. Comparison of inclusive hadron suppression data with theoretical models has been used to constrain the in-medium jet transport parameter \hat{q} , which characterizes the magnitude of energy loss in jet quenching models [34–42]. However, observed high- $p_{\rm T}$ hadrons are expected to arise predominantly from jets which experience relatively little medium-induced energy loss, due to the interplay of the steeply falling inclusive jet energy spectrum shape, the hadron fragmentation function, and energy loss [43–46]. Deeper insight into the mechanisms underlying jet quenching and the response of the QGP to the passage of energetic partons requires measurements incorporating reconstructed jets.

Significant progress has been made over the past decade in the measurement of reconstructed jets in heavy-ion collisions in terms of inclusive jet production, di-jet correlations, and trigger–jet coincidence observables [17, 47–72]. Model studies incorporate both jet and hadronic observables, for a more comprehensive study of jet quenching (e.g. [8, 73, 74]).

In this manuscript and its companion Letter [75], the ALICE Collaboration reports new measurements of the semi-inclusive distribution of charged-particle jets recoiling from a high- p_T hadron ("h+jet") [50, 53, 70] in pp and central Pb–Pb collisions at center-of-mass energy per nucleon–nucleon collision $\sqrt{s_{NN}} = 5.02$ TeV. The analysis utilizes the approach developed in Ref. [50], which provides data-driven correction of the complex uncorrelated background for jet measurements in central collisions of nuclei (A–A). This approach enables systematically well-controlled jet measurements over a broad range, including low jet transverse momentum ($p_{T,jet}$) and large resolution parameter *R*. These measurements

extend significantly the $p_{T,jet}$ reach at both high and low $p_{T,jet}$ relative to that in Ref. [50], down to the lowest $p_{T,jet}$ values that are interpretable in terms of perturbatively generated jets ($p_{T,jet} \sim 10 \text{ GeV}/c$; see also [70]).

Corrected semi-inclusive recoil jet yields measured in pp and central Pb–Pb collisions are compared, in order to explore jet quenching. The *R* and $p_{T,jet}$ -dependence of recoil yields is reported, which is sensitive to jet energy loss and medium-induced intra-jet broadening [17, 50, 70, 71]. Distributions in $\Delta \varphi$, the trigger–recoil jet azimuthal separation (acoplanarity), are also reported, which probe in-medium multiple scattering [76–78], scattering from QGP quasi-particles [79, 80], or the response of the QGP medium to energy loss [35, 81, 82]. The measurements are also compared to theoretical models incorporating jet quenching.

The low $p_{T,jet}$ reach of this measurement, which to date is unique for reconstructed jet measurements in heavy-ion collisions at the LHC, is notable. Jet measurements in heavy-ion collisions, which impose a lower threshold in jet p_T of a few 10s of GeV/*c*, are subject to a selection bias in the reported jet population (for instance, in the relative fraction of quark and gluon jets), which complicates their interpretation in terms of jet quenching [83, 84]. The measurements reported here are much less affected by this bias, however, because of their much lower $p_{T,jet}$ threshold. For acoplanarity measurements, low $p_{T,jet}$ is advantageous because medium-induced effects are expected to be largest in relative terms in that range, and in-vacuum broadening due to Sudakov radiation is smallest at low $p_{T,jet}$ [76].

These measurements at low $p_{T,jet}$ and large *R* in Pb–Pb collisions require the determination of a triggercorrelated signal in a large and complex background. This paper details the data-driven procedures used to carry out such measurements and determine their uncertainties. However, it is also valuable to carry out a qualitative cross-check of the entire framework, to ascertain the degree to which the correlated signal reported at low $p_{T,jet}$ and large *R* is already present in the raw data, prior to application of the correction procedures, and is not generated solely by the corrections. This cross-check is also presented.

The manuscript is organized as follows: Sec. 2 presents the detector and datasets; Sec. 3 presents the analysis algorithms and observables; Sec. 4 and 5 present the raw distributions in Pb–Pb and pp collisions, respectively; Sec. 6 presents the theoretical models and simulations used for correction of the data and for physics studies; Sec. 7 presents the correction procedures; Sec. 8 presents the systematic uncertainties; Sec. 9 presents the closure test for the Pb–Pb analysis; Sec. 10 presents the results; and Sec. 11 presents a summary and outlook.

2 Detector and datasets

The ALICE experiment and its performance are described in Refs. [85, 86]. The ALICE central barrel consists of detectors for charged-particle tracking, particle identification, and electromagnetic calorimetry, inside a large solenoidal magnet a with field strength of 0.5 T. The tracking in this analysis is carried out by the Inner Tracking System (ITS) [87], a 6-layer silicon detector with radial distance 3.9–43 cm from the beamline, and the Time Projection Chamber (TPC) [88], a gaseous detector with radial distance 85–247 cm from the beamline. Both detectors provide precise charged-particle tracking for track $p_T > 0.2 \text{ GeV}/c$ within a pseudorapidity (η) coverage of $\eta < 0.9$.

2.1 Datasets

Online triggering for the datasets used in this analysis was based on signals in the V0A and V0C forward scintillation detectors [89], collectively referred to as V0. The V0A acceptance is $2.8 < \eta < 5.1$ and that of V0C is $-3.7 < \eta < -1.7$, over the full azimuth.

pp data: The data used in this analysis for pp collisions at $\sqrt{s} = 5.02$ TeV were recorded during the 2015 and 2017 LHC running periods, with a minimum bias (MB) trigger that required a coincidence

signal in V0A and V0C.

Offline event selection requires the presence of a primary vertex constructed from at least two tracklets, which are track segments formed by pairing hits in the Silicon Pixel Detector (SPD), the two layers of the ITS which are closest to the beam line; a primary vertex formed by tracks from the full tracking system with position in the beam direction $|z_{vtx}^{track}| < 10$ cm relative to the nominal center of ALICE; and consistency in the location of the two vertices, $|z_{vtx}^{track} - z_{vtx}^{SPD}| < 0.5$ cm. In-bunch event pileup is suppressed by rejecting events where multiple vertices are reconstructed, while out-of-bunch pileup is rejected based on V0 timing.

After event selection cuts, 100M pp collision events from the 2015 data taking period and 940M events from the 2017 data taking period are accepted. Detailed study of the features of the two datasets finds excellent consistency. They are combined and analyzed together, leading to a total of 1.04B pp events which corresponds to an integrated luminosity of 20 nb⁻¹.

Pb–Pb data: The data used in this analysis for Pb–Pb collisions at $\sqrt{s_{NN}} = 5.02$ TeV were recorded during the 2018 LHC heavy-ion run. Minimum-bias events were triggered online based on the coincidence of signals in the V0A and V0C detectors. A separate trigger class based on the V0 signal amplitude was used to collect a larger sample of central Pb–Pb collisions. Offline event selection requires $|z_{vtx}^{track}| < 10$ cm relative to the nominal center of ALICE. Same-bunch collision pileup is negligible in the Pb–Pb sample, while out-of-bunch pileup within the SPD readout time was removed using V0 timing information. Additional selection based on the correlation between the number of SPD tracklets and the number of TPC clusters was applied, to suppress pileup of collisions from different bunch crossings that occur within the TPC readout time [86].

Events are characterized offline by "centrality," which is defined in terms of the percentile of the Pb–Pb hadronic cross section using the summed V0A and V0C (V0) signal amplitudes [90]. The Pb–Pb analysis focuses on "central" collisions, corresponding to 10% of the Pb–Pb hadronic cross section with the largest V0 signal amplitude. After event selection, the central Pb–Pb dataset comprises 89M events, corresponding to an integrated luminosity of 0.12 nb^{-1} .

2.2 Track reconstruction

Charged-particle tracking is performed offline using hits in the ITS and TPC, both covering $|\eta| < 0.9$ over the full azimuth. The SPD had spatially non-uniform and time-varying coverage during the recording of these data. In order to ensure uniform and stable tracking efficiency in the analysis, "hybrid" tracks are therefore employed for both the pp and Pb–Pb analyses. The hybrid track population consists of two exclusive sets of tracks: "global tracks", which are tracks with at least one SPD hit and good track-fit residuals in the ITS, but without a primary vertex constraint; and "complementary" tracks, which do not have any SPD hits, are constrained by the primary vertex, and likewise have good track-fit residuals in the ITS. Both sets of tracks are required to have at least 70 crossed pad rows and at least 80% of the geometrically findable space-points in the TPC. Tracks accepted for the analysis have $|\eta| < 0.9$ over the full azimuth, and transverse momentum of $p_T > 0.15 \text{ GeV}/c$.

The tracking efficiency is estimated from a full detector simulation. For pp collisions, the tracking efficiency is 60% for $p_{\rm T} = 0.15$ GeV/*c*, increasing to 80% for $p_{\rm T} > 0.4$ GeV/*c* [56]. For central Pb–Pb collisions, the tracking efficiency is lower than that in pp collisions by up to 2%. The momentum resolution in pp collisions is better than 3% for hybrid tracks for $p_{\rm T} < 1$ GeV/*c*, increasing linearly to 10% at $p_{\rm T} = 100$ GeV/*c* [86]. In central Pb–Pb collisions, the momentum resolution worsens by 10-15% at high $p_{\rm T}$ relative to the momentum resolution in pp due to the high-multiplicity environment.

3 Analysis

The analysis strategy and procedures are based on those developed in Ref. [50]. Their main features are discussed in this section.

3.1 Event selection

Event selection requires the presence of a high- p_T charged-hadron trigger particle in a defined p_T interval, $p_{T,low} < p_T^{trig} < p_{T,high} \text{ GeV}/c$, denoted TT{ $p_{T,low}, p_{T,high}$ } ("Trigger Track"). If an event contains more than one hadron in the trigger interval, one is chosen at random. With this definition, the p_T dependence of the TT population is the same as that of the inclusive charged-hadron yield distribution.

The principal analysis is carried out using charged-hadron triggers in TT{20,50}(signal distribution, denoted TT_{sig}). Uncorrelated background yield is corrected using a lower- p_T^{trig} interval, corresponding to TT{5,7} (reference distribution, denoted TT_{ref}; see Sec. 3.4). The Pb–Pb and pp datasets are each divided randomly into two distinct subsets of unequal numbers of events, with one for selecting the TT_{sig} population and the other for TT_{ref}. The relative fraction of the population in each subset is chosen to maximize the statistical precision of the corrected distributions. For the Pb–Pb dataset, 95% of events are assigned to the TT_{sig} population and 5% are assigned to the TT_{ref} population, while for the pp dataset the corresponding fractions are 90% and 10%.

3.2 Jet reconstruction

Several types of jets are used in the analysis, which are distinguished by labelling their assigned $p_{\rm T}$ as follows [50]:

- For real data, $p_{T,ch jet}^{raw}$ refers to the raw output of the jet-reconstruction algorithm; $p_{T,ch jet}^{reco}$ denotes $p_{T,ch jet}^{raw}$ after event-wise subtraction for the uncorrelated background energy (Eq. 3); and $p_{T,ch jet}$ denotes p_T for fully corrected jet distributions.
- For simulations, $p_{T,ch jet}^{part}$ refers to jets reconstructed from generated charged particles (particle level), and $p_{T,ch jet}^{det}$ refers to jets built from reconstructed charged tracks from the simulated data (detector level);
- Generic reference to a jet without specification of its level of correction or simulation is denoted $p_{T,jet}$.

The measured distributions are two-dimensional functions of $p_{T,ch jet}$ and $\Delta \varphi$, so the same labelling likewise applies to $\Delta \varphi$ distributions. However, for simplicity the jet type label (reco, part, or det) of the $\Delta \varphi$ distributions is suppressed and can be deduced from context.

Jet reconstruction is carried out on TT-selected events. Jet reconstruction for both pp and Pb–Pb collisions is performed using charged-particle tracks with $|\eta| < 0.9$ and $p_T > 0.15$ GeV/c over the full azimuth, using the Fastjet implementation of the k_T and anti- k_T algorithms with boost-invariant p_T -recombination scheme [9, 91, 92]. The momentum resolution is limited for high- p_T tracks, and jet candidates containing a track constituent with $p_T > 100$ GeV/c are rejected. Less than 1% of jet candidates in the range $100 < p_{T,ch jet}^{reco} < 140$ GeV/c are rejected by this cut, with negligible effect on the corrected physics distributions.

For both collision systems, jet reconstruction is carried out twice on each event. The first reconstruction pass utilizes the $k_{\rm T}$ algorithm and accepts jets with $|\eta_{\rm jet}| < 0.9 - R$, where $\eta_{\rm jet}$ is the jet centroid calculated by the $p_{\rm T}$ -weighted vector sum of its constituent momenta. The first-pass jet population is used to

determine ρ , the event-wise estimate of the background energy density [93]. For Pb–Pb collisions, ρ is defined as

$$\rho = \text{median} \left\{ \frac{p_{\text{T,ch jet}}^{\text{raw},i}}{A_{\text{jet}}^{i}} \right\},\tag{1}$$

where $p_{T,ch jet}^{raw,i}$ and A_{jet}^{i} are the raw (uncorrected) jet p_{T} and area [94] of the *i*th jet in the event, respectively. Jet area is calculated using ghosts with area 0.005 [94]. For pp collisions a modified definition appropriate for sparse events [95] is utilized.

$$\rho = C \times \text{median} \left\{ \frac{p_{\text{T,ch jet}}^{\text{raw},i}}{A_{\text{jet}}^{i}} \right\}; \quad C = \frac{\sum_{i} A_{\text{jet}}^{i}}{A_{\text{total}}}, \quad (2)$$

in which *i* enumerates reconstructed jet candidates, and $A_{\text{total}} = 1.8 \times 2\pi$ corresponds to the total detector acceptance. The two hardest jets in the event are excluded from the median calculation [93] in both Eq. 1 and 2.

The second jet reconstruction pass utilizes the anti- $k_{\rm T}$ algorithm [9] with R = 0.2, 0.4, and 0.5. The jet centroid is likewise calculated as the $p_{\rm T}$ -weighted vector sum of constituents, with acceptance $|\eta_{\rm jet}| < 0.9 - R$ over the full azimuth. An additional selection on the jet area is applied to suppress unphysical jet candidates [50], requiring that $A_{\rm jet} > 0.07$ for R = 0.2, $A_{\rm jet} > 0.4$ for R = 0.4, and $A_{\rm jet} > 0.6$ for R = 0.5.

The raw jet $p_{\rm T}$ is then corrected event-wise for the estimated background density ρ according to [93]

$$p_{\mathrm{T,ch \, jet}}^{\mathrm{reco},i} = p_{\mathrm{T,ch \, jet}}^{\mathrm{raw},i} - \rho A_{\mathrm{jet}}^{i}, \qquad (3)$$

where ρ for the event is calculated using either Eq. 1 or 2. This adjustment accounts largely for eventwise variation in the overall level of background, which can be sizable for central Pb–Pb collisions due to the broad distribution of charged-particle multiplicity within the 0 – 10% centrality class. However, it does not account for local background fluctuations, which likewise are sizable. Such residual fluctuations are corrected by unfolding ensemble-level distributions, as discussed in Sec. 7.

3.3 Semi-inclusive distributions

For each TT-selected event set, recoil jet candidates are tabulated in bins of $p_{T,ch jet}^{reco}$ and $\Delta \varphi$, and the distribution is normalized to the number of triggers N_{trig} . This normalized distribution is semi-inclusive, since event selection is based solely upon the presence of an inclusively-distributed high- p_T trigger track, without requiring the presence of jets with specific properties in the recoil region. It is therefore equivalent to the ratio of hard cross sections [50],

$$\frac{1}{N_{\text{trig}}} \frac{d^2 N_{\text{jet}}^{\text{corr}}}{dp_{\text{T,jet}} d\Delta \varphi} \bigg|_{p_{\text{T}}^{\text{trig}} \in \text{TT}} = \left(\frac{1}{\sigma^{\text{AA} \to \text{h}}} \frac{d^2 \sigma^{\text{AA} \to \text{h}+\text{jet}}}{dp_{\text{T,jet}} d\Delta \varphi} \right) \bigg|_{p_{\text{T,h}} \in \text{TT}}, \tag{4}$$

where $d^2 N_{jet}^{corr}/dp_{T,jet} d\Delta \varphi$ represents the differential yield of recoil jets, AA denotes pp or Pb–Pb collisions, $\sigma^{AA\to h}$ is the cross section to generate a hadron within the p_T interval of the selected TT class, and $d^2 \sigma^{AA\to h+jet}/dp_{T,jet} d\Delta \varphi$ is the differential cross section for coincidence production of a hadron in the TT interval and a recoil jet. Both cross sections in the ratio are perturbatively calculable in pp collisions [50, 96].

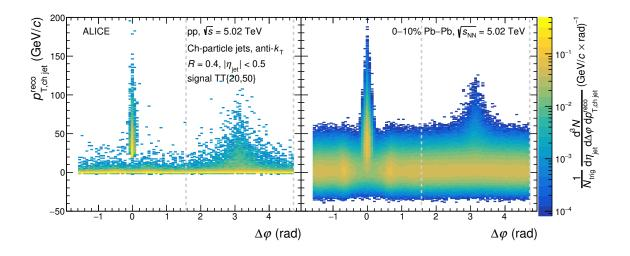


Figure 1: Trigger-normalized recoil jet distributions (R = 0.4) as a function of $\Delta \varphi$ and $p_{T,ch jet}^{reco}$, in pp collisions (left) and in Pb–Pb collisions (right) at $\sqrt{s_{NN}} = 5.02$ TeV, for TT{20,50} GeV/c. The azimuthal region of the analysis is indicated by the vertical dashed lines.

In central Pb–Pb collisions, the measured recoil jet population contains correlated jet candidates that originate from the same high- Q^2 interaction as the trigger track. In addition, the population contains uncorrelated combinatorial jet candidates arising from the random overlap of hadrons originating from multiple soft (low- Q^2) interactions, and uncorrelated but physical jet candidates arising from a different high- Q^2 interaction than the trigger (multi-partonic interactions) [50, 70]. The uncorrelated yield can be sizable, especially for jets with large *R* at low $p_{T,jet}$ in central Pb–Pb collisions.

Figure 1 shows the trigger-normalized recoil jet distributions for TT{20,50} in pp (left panel) and central Pb–Pb (right panel) collisions for R = 0.4. While the distributions are displayed over the full range in $\Delta \varphi$, this analysis focuses on the recoil region $\pi/2 < \Delta \varphi < 3\pi/2$, as indicated by the vertical dashed lines. In Pb–Pb collisions there is significant yield in the region $p_{T,ch jet}^{reco} < 0$. This yield arises because ρ is the median jet p_T -density in the event, i.e. approximately half of the acceptance has local p_T -density less than ρ . As discussed in Refs. [50, 70], this yield originates predominantly from background fluctuations and enables data-driven normalization of background yield. This population is therefore not rejected; all jet candidates are accepted in the analysis.

3.4 Definition of the Δ_{recoil} observable

The goal of this analysis is to measure the trigger-normalized recoil jet distribution over a broad phase space, including low $p_{T,jet}$ and large R. However, in practice the semi-inclusive yield contains both trigger-correlated and uncorrelated contributions to the recoil jet yield. Uncorrelated background yield is especially large relative to correlated signal for low $p_{T,jet}$ and large R in central Pb–Pb collisions. The uncorrelated background distribution cannot be modeled accurately, and well-controlled background correction requires a fully data-driven approach.

The choice of observable for this analysis is motivated by the observation that, by definition, the triggernormalized uncorrelated jet yield is independent of p_T^{trig} , and can therefore be removed by subtracting trigger-normalized recoil jet yields obtained with two different TT ranges. The observable Δ_{recoil} [50], which is designed for this purpose, is the difference between two semi-inclusive distributions with widely differing p_T^{trig} ranges: the signal distribution, denoted TT_{sig} , and the reference distribution, denoted TT_{ref} ,

$$\Delta_{\text{recoil}}(p_{\text{T,jet}},\Delta\varphi) = \frac{1}{N_{\text{trig}}} \frac{\mathrm{d}^2 N_{\text{jet}}}{\mathrm{d}p_{\text{T,jet}} \mathrm{d}\Delta\varphi} \bigg|_{p_{\text{T}}^{\text{trig}} \in \text{TT}_{\text{sig}}} - c_{\text{Ref}} \times \frac{1}{N_{\text{trig}}} \frac{\mathrm{d}^2 N_{\text{jet}}}{\mathrm{d}p_{\text{T,jet}} \mathrm{d}\Delta\varphi} \bigg|_{p_{\text{T}}^{\text{trig}} \in \text{TT}_{\text{ref}}},$$
(5)

where c_{Ref} is a normalization factor whose value is determined from the data. Scaling the TT_{ref} distribution by c_{Ref} is needed to account for the effect of the correlated recoil jet yield at large positive $p_{\text{T,ch}\text{ jet}}^{\text{reco}}$, which is smaller in the TT_{ref} population, on the magnitude of the normalized distribution at small and negative $p_{\text{T,ch}\text{ jet}}^{\text{reco}}$ [50] (see also Sec. 4.2). The $\Delta_{\text{recoil}}(p_{\text{T,jet}}, \Delta \varphi)$ is normalized to unit η_{jet} (notation not shown).

While the subtraction in Δ_{recoil} removes the large uncorrelated jet yield, the TT_{ref} population contains an admixture of trigger-correlated yield which is also removed from the measurement by the subtraction. As noted in Sec. 3.1, the TT_{ref} p_{T} -range is TT{5,7}. This p_{T} -interval is chosen to minimize the TT_{ref} correlated component, while still having high enough trigger p_{T} that its inclusive production cross section is perturbatively calculable in pp collisions. The Δ_{recoil} distribution is therefore not that of a single semi-inclusive recoil distribution, but rather the difference of two such distributions, both of which are perturbatively calculable; the Δ_{recoil} distribution is likewise perturbatively calculable.

In order to assess the effect of the subtraction of the TT_{ref} correlated yield for the choice $TT_{ref} = TT\{5,7\}$, the analysis was also carried out with $TT_{ref} = TT\{8,9\}$. While small differences are observed in the central values of the corrected results, all such differences are smaller than the systematic uncertainties of the measurement. This variation is however not an uncertainty; the choice of TT_{ref} defines the observable. This cross-check shows rather that the physics conclusions from the analysis are not significantly dependent upon the specific choice of TT_{ref} .

This manuscript reports the following projections of $\Delta_{\text{recoil}}(p_{\text{T,jet}}, \Delta \varphi)$:

- $\Delta_{\text{recoil}}(p_{\text{T,jet}})$: projection onto $p_{\text{T,jet}}$ for $|\Delta \varphi \pi| < 0.6$;
- $\Delta_{\text{recoil}}(\Delta \varphi)$: projection onto $\Delta \varphi$ for various intervals in $p_{\text{T,jet}}$.

4 Measurement of Δ_{recoil} : central Pb–Pb collisions

For jet measurements in central Pb–Pb collisions at low $p_{T,jet}$ and large *R*, where the uncorrelated background is much larger than the correlated signal yield, the two terms in Eq. 5 are similar in magnitude. Measurement of the correlated signal in this region therefore requires accurate determination of a small difference between two large numbers. This in turn requires precise *relative* calibration of the two terms, for both p_T -scale and yield.

This calibration is based on the observation, discussed above, that the jet yield in the region $p_{T,ch jet}^{reco} < 0$ is strongly dominated by background fluctuations, whose contribution is common to the two terms in Eq. 5.

Specifically, the calibrated distributions of the two terms in Eq. 5 are required to be consistent within statistical uncertainties over a significant range in the left-most part of the $p_{T,ch jet}^{reco}$ distribution [50, 70]. As shown in Fig. 3, the distributions vary significantly in this region; this requirement is therefore highly restrictive, providing strong and purely data-driven constraints on the calibration.

4.1 Relative p_T -scale calibration: $\Delta \rho$

The two terms in Eq. 5 correspond to different TT-selected populations, which have significantly different recoil jet p_T spectra (Figs. 3 and 8). Since the presence of correlated hard jets reduces the acceptance for uncorrelated, soft combinatorial jets [50], this difference can generate different ρ distributions

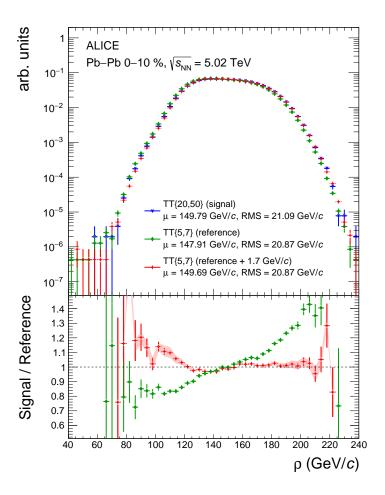


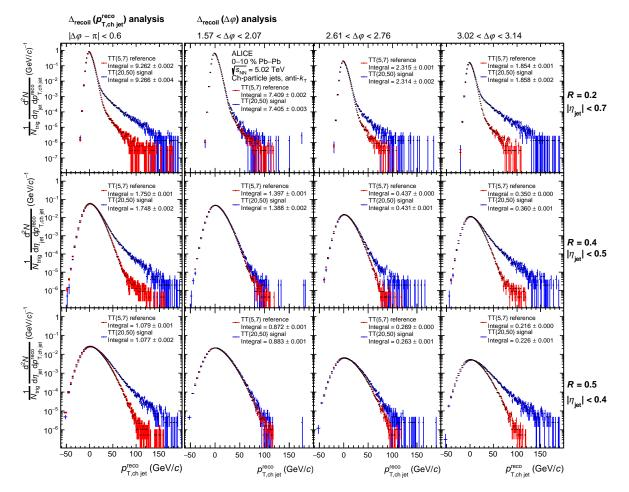
Figure 2: ρ distributions for central Pb–Pb collisions at $\sqrt{s_{NN}} = 5.02$ TeV. Upper panel: TT_{sig} and TT_{ref} distributions, and the TT_{ref} distribution shifted by $\Delta \rho = 1.7$ GeV/*c* (Sec. 4.1). Lower panel: ratio of TT_{ref} and shifted TT_{ref} to TT_{sig} distribution. The mean (μ) and RMS of the distributions are given in the legend. The vertical lines on the data points are the statistical uncertainties, and the shaded band on the ratio of the TT_{sig} over the shifted TT_{ref} distributions represents the systematic uncertainty of the procedure.

(Eq. 1) [70]. This in turn will affect the $p_{\rm T}$ -scale calibration, since Eq. 5 is a function of $p_{\rm T,ch jet}^{\rm reco}$, which includes the area-based adjustment $\rho A_{\rm jet}$ (Eq. 3).

In Ref. [70], comparison of the ρ distributions in the same event (SE) and mixed event (ME) populations shows that their shapes are similar but are displaced by a shift $\Delta \rho = 60$ MeV/c. Shifting the ME ρ distribution by $\Delta \rho = 60$ MeV/c significantly improves the agreement of the shapes of the SE and ME $p_{T,ch jet}^{reco}$ distributions in the region $p_{T,ch jet}^{reco} < 0$, thereby validating this procedure to calibrate the relative p_{T} -scale.

Figure 2 shows the ρ distributions for the TT_{sig} and TT_{ref} event selections in this analysis, for central Pb–Pb collisions. While the shapes are similar, the mean of the TT_{sig} -selected distribution is larger. Shifting the TT_{ref} -selected distribution to larger values uniformly by $\Delta \rho = 1.7 \text{ GeV}/c$ flattens the ratio of the TT_{sig} and TT_{ref} distributions with high precision over much of the measured range (Fig. 2, lower panel), and this flatness persists when applying additional shifts in the TT_{ref} distribution up to $\pm 0.1 \text{ GeV}/c$. A shift of $\Delta \rho = 1.7 \pm 0.1 \text{ GeV}/c$ is therefore the optimal ρ calibration for this analysis.

Note that this $\Delta \rho$ calibration procedure was not applied in the ALICE Run 1 analysis of this observable [50], thereby limiting its $p_{T,jet}$ range and precision.



4.2 Yield calibration: c_{Ref}

Figure 3: Trigger-normalized semi-inclusive recoil jet distributions for TT_{sig} and TT_{ref} -selected populations in central Pb–Pb collisions at $\sqrt{s_{NN}} = 5.02$ TeV, for R = 0.2 (upper panels), 0.4 (middle panels), and 0.5 (lower panels). The $\Delta \rho$ correction (Sec. 4.1) has been applied to the TT_{ref} distributions. The left column shows distributions in the $\Delta \varphi$ acceptance of the $\Delta_{recoil}(p_{T,jet})$ analysis. The remaining columns show distributions in selected $\Delta \varphi$ bins for the $\Delta_{recoil}(\Delta \varphi)$ analysis, with the second column having the largest deviation from $\Delta \varphi = \pi$ and the rightmost column at $\Delta \varphi \sim \pi$.

Figure 3 shows the trigger-normalized semi-inclusive recoil jet distributions for TT_{sig} and TT_{ref} -selected events in central Pb–Pb collisions for R = 0.2, 0.4, and 0.5, for a $\Delta \varphi$ interval corresponding to that of the $\Delta_{recoil}(p_{T,jet})$ analysis (left panels), and for selected $\Delta \varphi$ bins of the $\Delta_{recoil}(\Delta \varphi)$ analysis (middle and right panels). The TT_{sig} and TT_{ref}-selected distributions are similar in the region $p_{T,ch jet}^{reco} < 0$, even though a systematic difference is visible in all panels of Fig. 3. This is consistent with what has been found previously for central A–A collisions in Refs. [50, 70].

The integrals of the TT_{sig} and TT_{ref} -selected distributions reported in each panel are consistent to within a few percent, with many of them consistent at the per-mil level (see also Refs. [50, 70]). This invariance, combined with the harder tail of the TT_{sig} -selected recoil jet distribution at large positive $p_{T,ch jet}^{reco}$, implies that the TT_{sig} recoil distribution is lower than the TT_{ref} recoil distribution in the region $p_{T,ch jet}^{reco} < 0$. Figure 4 shows the ratio of the TT_{sig} and TT_{ref} -selected distributions for each panel of Fig. 3. The ratio in the negative $p_{T,ch jet}^{reco}$ region is indeed less than unity in all cases, as expected.

Notably, for R = 0.4 and 0.5, the ratio is independent of $p_{T,ch iet}^{reco}$ within statistical uncertainties for a

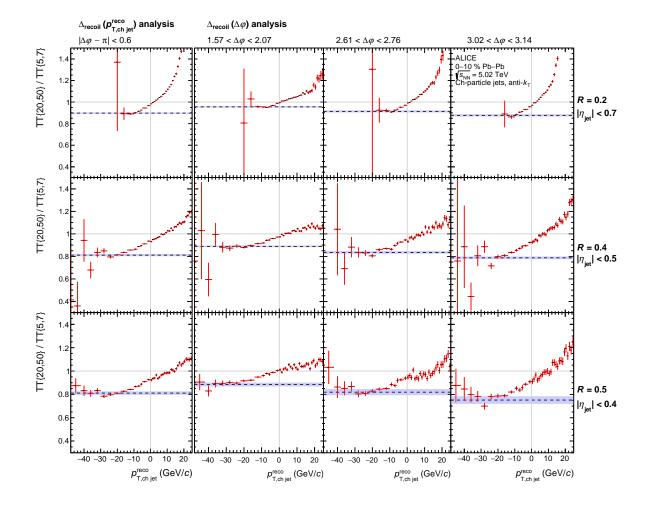


Figure 4: Ratio of TT_{sig} and TT_{ref} -selected distributions from Fig. 3, with the same panel layout. The horizontal dashed line and band show the value of c_{Ref} and its uncertainty. The vertical solid grey line is at $p_{T,ch jet}^{reco} = 0$, and horizontal solid grey line is at unity. See text for details.

significant range in $p_{T,ch jet}^{reco}$, i.e. the TT_{sig} and TT_{ref} -selected distributions have the same shape within uncertainties in this region, over which they each vary by several orders of magnitude. For R = 0.2, this invariance may also be present but cannot be observed clearly in the negative $p_{T,ch jet}^{reco}$ region because of the significantly smaller background fluctuations than for larger-*R* distributions.

Consistency in the shape of the TT_{sig} and TT_{ref} -selected distributions over a significant range in the negative $p_{T,ch jet}^{reco}$ region confirms that the yield in this region is dominated by uncorrelated background. To account for the difference in their overall magnitude, the TT_{ref} distribution is renormalized by a factor c_{Ref} , as indicated in Eq. 5 [50]. The value of c_{Ref} is determined for each $\Delta \varphi$ bin using a two-parameter linear fit to the left-most points of the ratio, up to a cutoff value of $p_{T,ch jet}^{reco}$. The cutoff value is varied and the slope and its error from the fit are determined. The procedure is terminated at the largest cutoff in $p_{T,ch jet}^{reco}$ for which the slope parameter is still consistent with zero within 2σ , indicating the range in $p_{T,ch jet}^{reco}$ over which the uncorrelated jet yield dominates both the TT_{sig} and TT_{ref} -selected distributions. The value of c_{Ref} is then determined by evaluating the fit function in the middle of its range.

Figure 5 shows the trend of c_{Ref} as a function of $\Delta \varphi$, which is used in the $\Delta_{\text{recoil}}(\Delta \varphi)$ analysis, for R = 0.2, 0.4, and 0.5. The value of c_{Ref} decreases as $\Delta \varphi$ approaches π . This is because the largest difference in the TT_{sig} and TT_{ref} distributions at high $p_{\text{T,ch} jet}^{\text{reco}}$ occurs at $\Delta \varphi = \pi$, where the largest correlated yield is present, resulting in a larger vertical offset between TT_{sig} and TT_{ref} at $p_{\text{T,ch} jet}^{\text{reco}} < 0$. Conversely, the smallest difference occurs at $\Delta \varphi = \pi/2$, where a smaller vertical offset between TT_{sig} and TT_{ref} at $p_{\text{T,ch} jet}^{\text{reco}} < 0$. Conversely, the smallest difference occurs. The c_{Ref} values for the $\Delta_{\text{recoil}}(p_{\text{T,jet}})$ analysis are indicated in the figure as horizontal bands.

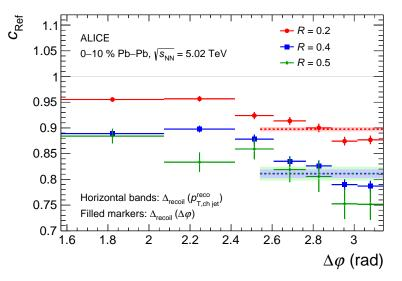


Figure 5: Scaling factor c_{Ref} of $\Delta_{\text{recoil}}(\Delta \varphi)$ for R = 0.2, 0.4, and 0.5. The vertical bars indicate the statistical uncertainties. The value of c_{Ref} for the $\Delta_{\text{recoil}}(p_{\text{T,jet}})$ analysis, which integrates over the region $|\Delta \varphi - \pi| < 0.6$, is displayed as a horizontal bar for each value of R, with shaded bands indicating statistical uncertainty.

4.3 Qualitative estimate of low-p_{T,chjet} kinematic reach

The measurement in central Pb–Pb collisions of recoil jet distributions at low $p_{T,jet}$, large *R*, and large azimuthal deviation from the back-to-back configuration $\Delta \phi \sim \pi$ is especially challenging, because of the especially small correlated signal relative to large uncorrelated background. The following sections detail the correction procedures and systematic uncertainties for such measurements. However, it is useful to first look at the raw data for a qualitative assessment of this analysis challenge. Specifically, to what extent can a non-zero correlated signal already be seen in the raw data, in the kinematic region expected to contribute to the low $p_{T,ch jet}$ region of the fully corrected recoil jet distribution?

Figure 4 can be used to address this question. In each panel, a statistically significant difference between the TT_{sig} and TT_{ref} -selected distributions is evident at negative values of $p_{T,ch jet}^{reco}$. However, $p_{T,ch jet}^{reco}$ still includes the effect of residual background fluctuations, which are subsequently corrected by unfolding (Sec. 7). The lowest value of $p_{T,ch jet}^{reco}$ at which this difference is significant therefore does not indicate directly the low- $p_{T,jet}$ range achievable in fully-corrected distributions. Nevertheless, that range can be estimated parametrically.

Section 7.2.2 describes the embedding procedure to quantify the magnitude of $p_{T,jet}$ smearing from residual background fluctuations. The $p_{T,jet}$ -smearing calculated by this procedure is characterized by an RMS of ~ 6 GeV/*c* for R = 0.2 and ~ 17 GeV/*c* for R = 0.5. In Fig. 4, statistically significant differences between TT_{sig} and TT_{ref}-selected distributions occur in the $p_{T,ch jet}^{reco}$ ranges [-10, -5] GeV/*c* for R = 0.2, and [-20, -15] GeV/*c* for R = 0.5. These values of $p_{T,ch jet}^{reco}$ are below zero by amounts similar to the RMS values of $p_{T,jet}$ -smearing, and therefore have contributions predominantly from yield in the true recoil jet distribution at very low (positive) values of $p_{T,jet}$. Based on these considerations of uncorrected data, significant measurements of the corrected recoil jet yield at low $p_{T,ch jet}$ are expected. Figs. 13 and 14 show that this is indeed achieved by the analysis employing the full correction procedure.

4.4 Δ_{recoil} distributions

Figure 6 shows the trigger-normalized recoil distributions for TT_{sig} and TT_{ref} -selected populations in central Pb–Pb collisions for R = 0.2, 0.4, and 0.5. The TT_{ref} distribution is fully calibrated, i.e. the $\Delta \rho$ correction is applied and its amplitude is scaled by c_{Ref} . The resulting $\Delta_{recoil}(p_{T,ch jet}^{reco})$ (left panels) and $\Delta_{recoil}(\Delta \varphi)$ (right panels) distributions are shown. The $\Delta_{recoil}(\Delta \varphi)$ distributions shown correspond to the $20 < p_{T,ch jet}^{reco} < 30 \text{ GeV}/c$ region. Since Δ_{recoil} is the difference between two terms, it can take negative values; however, the vertical axes of the left panels of Fig. 6 use a logarithmic scale and cannot display negative values. Points with negative values for Δ_{recoil} are consequently not shown, but in every case are consistent with zero within statistical uncertainties.

Because the TT_{sig} and TT_{ref} -selected distributions at low $p_{T,ch jet}^{reco}$ are closely similar in magnitude and vary rapidly, a mismatch in the $p_{T,ch jet}^{reco}$ scale of the two distributions would in turn generate a rapidly varying structure in their difference. However, the Δ_{recoil} distributions are seen to vary smoothly as a function of $p_{T,ch jet}^{reco}$, providing additional validation of the calibration techniques presented above.

5 Measurement of Δ_{recoil} : pp collisions

In this analysis, medium-induced effects are determined by comparing measurements of Pb–Pb collisions to those of pp collisions. The observable Δ_{recoil} was developed for precise, data-driven correction of the large background accompanying jet measurements in Pb–Pb collisions, which is not present in pp collisions, and a more conventional approach could suffice for the analysis of pp data. Nevertheless, for accurate comparison of the two systems, measurements of Δ_{recoil} and its projections are likewise reported for pp collisions. However, since the uncorrelated background is much smaller in pp than in central Pb–Pb collisions, the calibrations discussed in Sec. 4.1 and 4.2 are simpler. Specifically, the magnitude of ρ is much smaller in pp collisions, and the $\Delta \rho$ calibration is not required.

Figure 7 shows the uncorrected distribution of semi-inclusive recoil jet distributions for TT_{sig} and TT_{ref} -selected populations in pp collisions at $\sqrt{s} = 5.02$ TeV for R = 0.4, together with their ratio to determine the value of c_{Ref} . The principal value of c_{Ref} is determined using a two-parameter linear fit in a narrow range around $p_{T,ch jet}^{reco} = 0$. The fit range is varied to estimate the systematic uncertainty. The value of c_{Ref} obtained with this procedure varies between 0.92 and 1.0, depending on R. The dependence of c_{Ref} on $\Delta \varphi$ for the $\Delta_{recoil}(\Delta \varphi)$ analysis is negligible, and the same value of c_{Ref} is used for all $\Delta \varphi$ bins for pp collisions.

Figure 8 shows the trigger-normalized recoil distributions for TT_{sig} and TT_{ref}-selected populations, and

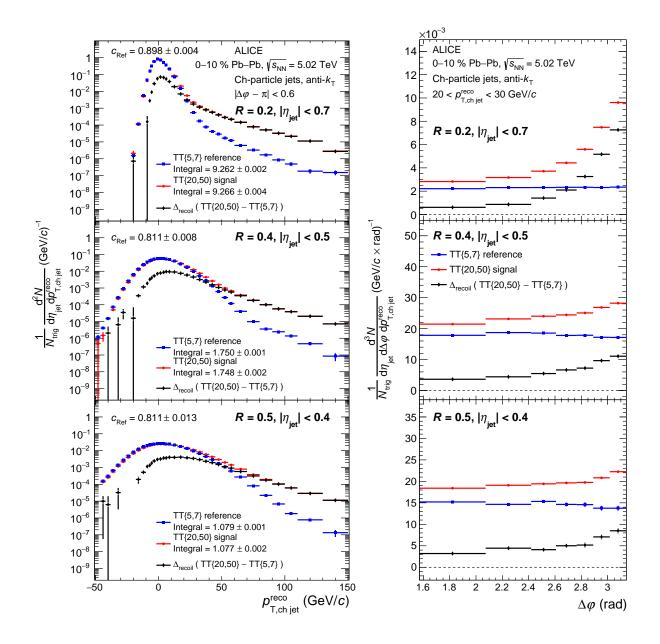


Figure 6: Trigger-normalized semi-inclusive recoil jet distributions for TT_{sig} and TT_{ref} -selected populations in central Pb–Pb collisions at $\sqrt{s_{NN}} = 5.02$ TeV, for R = 0.2 (top), 0.4 (middle), and 0.5 (bottom). The TT_{ref} distribution has the $\Delta \rho$ calibration applied and is scaled by c_{Ref} . The resulting Δ_{recoil} distribution is also shown. Left panels: Distributions as a function of $p_{T,ch jet}^{reco}$ in the $\Delta \phi$ acceptance of the $\Delta_{recoil}(p_{T,jet})$ analysis. Right panels: Distributions as a function of $\Delta \phi$, for $p_{T,ch jet}^{reco} \in [20, 30]$ GeV/*c*. Data points with a negative value for Δ_{recoil} are not shown, but all such points are consistent with zero within statistical error.

the corresponding $\Delta_{\text{recoil}}(p_{\text{T,ch jet}}^{\text{reco}})$ and $\Delta_{\text{recoil}}(\Delta \varphi)$ distributions, for pp collisions at $\sqrt{s} = 5.02$ TeV. The distributions correspond to the same $p_{\text{T,ch jet}}^{\text{reco}}$ and $\Delta \varphi$ regions as the Pb–Pb distributions shown in Fig. 6. The TT_{ref} component is negligible except in a narrow region around $p_{\text{T,ch jet}}^{\text{reco}} = 0$, so that the Δ_{recoil} distributions closely match those of the TT_{sig}-selected population.

6 Theoretical calculations

Monte Carlo (MC) event generators are used both for physics studies and for the simulation of the detector response to correct the measured distributions for instrumental effects.

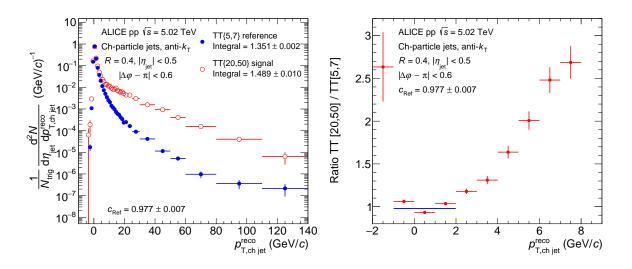


Figure 7: Left: trigger-normalized semi-inclusive recoil jet distributions with R = 0.4 for TT_{sig} and TT_{ref} -selected populations in pp collisions at $\sqrt{s} = 5.02$ TeV; Right: ratio of the two distributions. The horizontal blue line indicates the fit to the ratio close to $p_{T,ch jet}^{reco} = 0$ for the determination of c_{Ref} , the value of which is also given in the figures.

Simulations used to correct for instrumental effects are carried out with the PYTHIA8 MC generator (Monash 2013 tune) [97, 98]). The detector response is simulated using GEANT 3.21 [99]. In Pb–Pb collisions, additional corrections for the residual background fluctuations are carried out by embedding PYTHIA8 pp events into Pb–Pb data events, as explained in detail in Sect. 7.

For the simulation of pp collisions for physics studies, the following MC generators are used:

- PYTHIA8: leading order (LO) pQCD with logarithmic corrections;
- POWHEG [100–103] with CT14NLO PDFs [104]: calculation of scattering processes via jet pair production [105] up to next-to-leading order (NLO), matched to parton shower and hadronization from PYTHIA8;
- JETSCAPE PP19 tune [106]: based on PYTHIA8, with modified parton shower.

For model calculations in Pb–Pb collisions, the following predictions are used. These models are based on PYTHIA8 (except JEWEL which is based on PYTHIA6 [107]) to generate hard processes, but differ in their treatment of jet–medium interactions and response of the QGP medium to the traversing jet:

- JETSCAPE [108] with Pb–Pb tune [82]: multi-stage, modular MC generator for full simulation of heavy-ion collisions. Partonic evolution in the QGP is modelled using MATTER at high virtuality [109, 110] and LBT at low virtuality [111, 112];
- JEWEL [113, 114]: MC generator which includes both collisional and radiative parton energy loss mechanisms in a pQCD approach. Calculations are carried out in two different ways: (i) including recoiling partons from the medium in the jet finding and subtracting the recoil partons 4-momentum from *p*_{T,jet} [81]) ("recoils on, 4MomSub"); and (ii) not including recoiling partons in the jet response ("recoils off");
- Hybrid Model [35]: MC generator which incorporates both weakly- and strongly-coupled elements
 of jet quenching by describing the pQCD jet dynamics using DGLAP evolution, and the soft
 jet-medium interaction using a holographic description based on the AdS/CFT correspondence.
 Model predictions optionally include the effects of Molière elastic scattering [80] and wake effects.

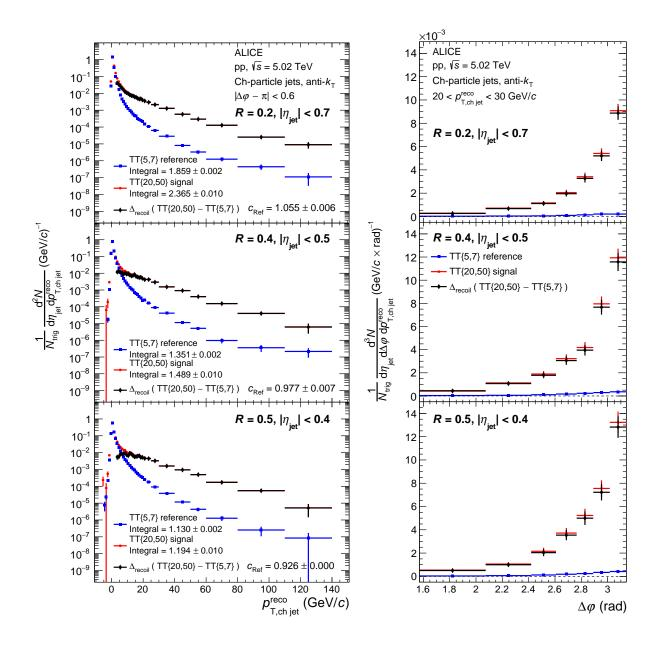


Figure 8: Trigger-normalized semi-inclusive recoil jet distributions for TT_{sig} and TT_{ref} -selected populations in pp collisions at $\sqrt{s} = 5.02$ TeV, for R = 0.2 (top), 0.4 (middle), and 0.5 (bottom). The TT_{ref} distribution is scaled by c_{Ref} . The resulting Δ_{recoil} distribution is also shown. Left panels: Distributions as a function of $p_{T,ch jet}^{reco}$ in the $\Delta \varphi$ acceptance of the $\Delta_{recoil}(p_{T,jet})$ analysis. Right panels: Distributions as a function of $\Delta \varphi$, for $p_{T,ch jet}^{reco} \in [20, 30]$ GeV/*c*. TT_{sig} and TT_{ref} distributions in left middle panel are the same as in Fig. 7, left panel.

The acoplanarity distributions are also compared to an analytical calculation:

- pQCD@LO: LO pQCD calculation with Sudakov resummation [76] based on the framework in Refs. [77, 115]. Azimuthal broadening due to gluon radiation in vacuum is treated separately from medium-induced broadening, with the latter controlled by the in-medium jet transport coefficient \hat{q} .

7 Corrections

This section presents the corrections for instrumental and background effects. The semi-inclusive distributions reported here have two components: the high- p_T trigger hadron, which is used for event selection, and the reconstructed jets in the selected events. The corrections for each component are discussed in the next subsections.

7.1 Trigger hadrons

As discussed in Ref. [50], high- p_T charged hadrons rather than jets are chosen as the trigger for this analysis because they are measured in central Pb–Pb collisions with high precision event-by-event, without the need for corrections to the complex accompanying background. Tracking efficiency at high- p_T is independent of p_T [116], so that the loss of tracks due to inefficiency is equivalent in this analysis simply to a reduction in integrated luminosity without imposing a bias on the hadron selection. Correction for the trigger hadron tracking efficiency is therefore not required. The effect of track momentum resolution on the selection of trigger hadrons near threshold was found to be negligible in Ref. [50], so is also not considered here.

A potential additional bias is the correlation of the high- p_T hadron distribution with that of the event plane (EP). However, for central Pb–Pb collisions at $\sqrt{s_{NN}} = 2.76$ TeV this bias was found to be negligible [50]. Its magnitude was rechecked for this analysis and again found to be negligible, and this effect is not considered further here.

The azimuthal angle (φ) resolution of charged tracks is better than 0.5 mrad for tracks with $p_{\rm T} > 5 \,\text{GeV}/c$, and as such no correction for angular smearing of the trigger track is warranted.

7.2 Reconstructed jet distributions

The measured charged-particle jet distributions are corrected for the effects of both detector response and residual background fluctuations. The detector response corresponds to the effects of tracking inefficiencies, track $p_{\rm T}$ -resolution, and weak-decay background, all of which modify the jet momentum and axis when the jet is reconstructed in both pp and Pb–Pb collisions. Local fluctuations in the background also smear the reconstructed jet $p_{\rm T}$ and $\Delta \phi$ in Pb–Pb collisions.

Corrections for detector response and residual background fluctuations are carried out using an unfolding procedure. For the $\Delta_{\text{recoil}}(p_{\text{T,jet}})$ analysis unfolding is done in one dimension, $p_{\text{T,jet}}$, while for the $\Delta_{\text{recoil}}(\Delta \varphi)$ analysis unfolding is done in two dimensions, $p_{\text{T,jet}}$ and $\Delta \varphi$. $I_{\text{AA}}(p_{\text{T,ch jet}})$ for the two cases (see Secs. 10.3 and 10.6) are consistent within experimental uncertainties for all *R*, when projected in a common $\Delta \varphi$ acceptance.

7.2.1 Parameterized detector performance

While the unfolding procedure is carried out using the full response matrices described below, key parameters that characterize the detector performance for jet reconstruction are summarized here for reference. These quantities are not used for correction of the data.

p_{T,jet} **resolution and median p**_{T,jet} **shift:** The detector effects which smear the $p_{T,jet}$ distribution are characterized in pp simulations with the relative difference between the $p_{T,jet}$ at detector level and particle level, $(p_{T,ch jet}^{det} - p_{T,ch jet}^{part})/p_{T,ch jet}^{part}$ [117]. Table 1 shows the width and median shift of this distribution for R = 0.2 and 0.5 in selected $p_{T,ch jet}^{part}$ intervals. Since a value of $p_{T,ch jet}^{det}$ larger than $p_{T,ch jet}^{part}$ can only arise from $p_{T,jet}$ resolution effects, and the distribution is not symmetric about zero, the $p_{T,jet}$ resolution is determined by fitting a Gaussian function to the distribution for $(p_{T,ch jet}^{det} - p_{T,ch jet}^{part})/p_{T,ch jet}^{part} > 0$ while fixing the mean of the fit to zero, since resolution effects are symmetric. The median relative $p_{T,ch jet}^{part}$

shift, which is non-zero due to detector inefficiencies, is also reported. These values are representative of the instrumental effects in both pp and Pb–Pb collisions.

Table 1: The resolution and median of the relative smearing of $p_{T,jet}$ due to detector effects, $S = (p_{T,ch jet}^{det} - p_{T,ch jet}^{part})/p_{T,ch jet}^{part}$, for R = 0.2 and 0.5 in selected $p_{T,ch jet}^{part}$ intervals. Values are expressed in percentages.

	<i>R</i> =	= 0.2	R = 0.5		
$p_{\rm T,ch~jet}^{\rm part}[{ m GeV}/c]$	$\sigma^{\text{RHS}}(S)$	median(S)	$\sigma^{\text{RHS}}(S)$	median(S)	
[5,10]	0.9%	-0.3%	0.7%	-3%	
[50, 100]	1.8%	-9%	1.7%	-10%	

 $\Delta \varphi$ resolution: The resolution in $\Delta \varphi$, denoted $\sigma_{\Delta \varphi}$, is the standard deviation of the difference between the detector-level and truth-level jet values of $\Delta \varphi$. Table 2 shows $\sigma_{\Delta \varphi}$ for R = 0.2 and R = 0.5 jets for selected $p_{T,jet}$ intervals in simulations of Pb–Pb and pp collisions. The resolution is due to detector effects in pp collisions, and to both detector effects and background fluctuations in Pb–Pb collisions. The resolution is finer for high $p_{T,ch jet}^{part}$ and small R. Note that $\sigma_{\Delta \varphi}$ is smaller than the width of the $\Delta \varphi$ bins in the analysis, and therefore corresponds to only a small correction in $\Delta \varphi$.

Table 2: Azimuthal difference resolution $\sigma_{\Delta\varphi}$ for R = 0.2 and 0.5 in pp and Pb–Pb collisions in selected $p_{T,ch jet}^{part}$ intervals. Values are expressed in radians.

	R = 0	.2	R = 0.5		
$p_{\rm T,ch\ jet}^{\rm part}[{\rm GeV}/c]$	$\sigma_{\Delta \phi}$ (Pb–Pb)	$\sigma_{\Delta \varphi} \ (\mathrm{pp})$	$\sigma_{\Delta \varphi}$ (Pb–Pb)	$\sigma_{\Delta \phi}$ (pp)	
[10, 20]	0.05	0.020	0.13	0.05	
[50, 100]	0.013	0.015	0.09	0.03	

7.2.2 Unfolding

In the pp analysis, the response matrix for unfolding is constructed using pp events simulated using the PYTHIA8 [97] event generator and the GEANT3 [99] transport code. Detector-level jets are matched to particle-level jets based on their relative separation in rapidity and azimuth, $\Delta R = \sqrt{\Delta \eta^2 + \Delta \varphi^2}$, and requiring ΔR to be less than 0.15 for R = 0.2 jets, 0.25 for R = 0.4 jets, and 0.35 for R = 0.5.

For Pb–Pb collisions, the response matrix accounts for both background fluctuations and detector response. It is constructed by embedding detector-level pp events simulated with PYTHIA8 into real Pb–Pb data, and matching the PYTHIA8 detector-level jets with jets reconstructed from the combined event. The matching procedure requires the PYTHIA8 detector-level jet to share constituents carrying at least 50% of its total p_T with the PYTHIA8+Pb–Pb detector-level jet.

Unfolding is carried out using the iterative Bayesian algorithm implemented in the RooUnfold package [118]. For the $\Delta_{\text{recoil}}(p_{\text{T,jet}})$ analysis, unfolding is carried out in one dimension to correct $p_{\text{T,ch jet}}^{\text{reco}}$, taking advantage of the fact that the $\Delta \varphi$ resolution correction is small. For the $\Delta_{\text{recoil}}(\Delta \varphi)$ analysis, two-dimensional unfolding is used to correct both $p_{\text{T,ch jet}}^{\text{reco}}$ and $\Delta \varphi$. Crucial to this analysis is the ability to include the full $p_{\text{T,ch jet}}^{\text{reco}}$ range in the unfolding, which is enabled by the subtraction of the entire combinatorial background yield; the full Δ_{recoil} range shown in Figs. 6 and 8 is therefore used in the unfolding.

The regularization parameter, which for iterative Bayesian unfolding is the number of iterations, is optimized using both a consistency test between the raw and back-folded distributions, and the requirement that unfolded distributions from successive iterations have minimal variation. The optimal regularization parameters lie between 4 and 8, depending on collision system and jet R.

A key element of the unfolding procedure is the choice of prior. For the Pb–Pb analysis the prior is based on the Δ_{recoil} distribution calculated with JEWEL (recoils off), and for the pp analysis the prior is based on the Δ_{recoil} distribution calculated with PYTHIA8. The distributions are fitted with a smooth function to remove the effect of finite statistical precision in the MC generation.

For the one-dimensional $\Delta_{\text{recoil}}(p_{\text{T,jet}})$ analysis, the prior $\Delta_{\text{recoil}}(p_{\text{T,jet}})$ distribution is fitted with an exponential function $\Delta(p_{\text{T,jet}}) = p_1 \exp(-p_2 \times p_{\text{T,jet}} + p_3 \times (p_{\text{T,jet}})^{p_4})$, where $p_{1,2,3,4}$ are fit parameters. In the pp analysis, this function is used as the prior, $P(p_{\text{T,jet}})$. In the Pb–Pb analysis, at low $p_{\text{T,jet}}$ the prior is less constrained in models and significant discrepancies between the prior and unfolded solution can lead to unstable unfolding. For this reason, additional regulation to $P(p_{\text{T,jet}})$ is required. The prior in the Pb–Pb analysis is therefore defined as $P(p_{\text{T,jet}}) = K \times (1 - f(p_{\text{T,jet}})) + \Delta(p_{\text{T,jet}}) \times f(p_{\text{T,jet}})$, where *K* is a constant defining the magnitude of the prior at low $p_{\text{T,jet}}$ and $f(p_{\text{T,jet}}) \approx 10.5 \times (\tanh[(p_{\text{T,jet}} - a)/b] + 1)$, where *a* and *b* are constants. This function allows the prior to tend towards *K* for $p_{\text{T,jet}} < a$ and towards $\Delta_{\text{recoil}}(\text{JEWEL})$ for $p_{\text{T,jet}} > a$. This definition takes into account that jets with radius *R* subtend finite area and their total number in the acceptance is limited in practice. The three constants is varied independently, and the values that provide good convergence of unfolding are chosen.

For the $\Delta_{\text{recoil}}(\Delta \varphi)$ pp and Pb–Pb analyses, the $\Delta \varphi$ projections of the prior are parameterized with a function defined as $g(\Delta \varphi) = q_1 \times \exp(\frac{\Delta \varphi - \pi}{\sigma}) + q_2$, where $q_{1,2}$ and σ are fit parameters. The function $g(\Delta \varphi)$ is used to fit the $\Delta \varphi$ distribution for each $p_{\text{T,jet}}$ bin separately. The function $g(\Delta \varphi)$ in each $p_{\text{T,jet}}$ interval is then scaled such that the integral of $g(\Delta \varphi)$ in the region $|\Delta \varphi - \pi| < 0.6$ is equal to $P(p_{\text{T,jet}})$ in the same $p_{\text{T,jet}}$ region.

The unfolding procedure is validated through a full closure test in simulation, detailed in Sec. 9.

7.2.3 Jet-finding efficiency

An efficiency correction, which is a function of $p_{T,ch jet}$ and $\Delta \varphi$, is applied to the unfolded spectrum to account for the loss of jets outside the measured range due to smearing effects. In Pb–Pb collisions, this efficiency is calculated using PYTHIA8-generated pp events embedded into Pb–Pb data. For the $\Delta_{recoil}(p_{T,jet})$ analysis, for R = 0.2 the efficiency is greater than 99% over the full $p_{T,ch jet}$ range, while for R = 0.5 the efficiency is around 92% at $p_{T,ch jet} = 10 \text{ GeV}/c$, rising to unity at $p_{T,ch jet} = 100 \text{ GeV}/c$ and dropping to 96% at $p_{T,ch jet} = 130 \text{ GeV}/c$. For the $\Delta_{recoil}(\Delta \varphi)$ analysis, this efficiency is around 93% for R = 0.2 and above 70% for R = 0.5 in the region $\Delta \varphi \sim \pi/2$, increasing as $\Delta \varphi$ approaches π . In pp collisions, the efficiency is calculated using PYTHIA8 simulations. For the $\Delta_{recoil}(p_{T,jet})$ analysis, the efficiency for all R is greater than 97% for $p_{T,ch jet} = 10 \text{ GeV}/c$, and consistent with unity at $p_{T,ch jet} =$ 140 GeV/c. For the $\Delta_{recoil}(\Delta \varphi)$ analysis, the efficiency is about 97% for R = 0.2 (95% for R = 0.5) at $\Delta \varphi \sim \pi/2$, increasing to 99% for R = 0.2 (96% for R = 0.5) at $\Delta \varphi \sim \pi$.

An additional efficiency correction is applied after unfolding to account for the probability of reconstructing a particle-level jet, i.e. for the matching efficiency when constructing the response matrix. This factor is calculated using PYTHIA8 simulations of pp events, as the ratio of detector-level and particle-level jet yield. It is found to be independent of $\Delta \varphi$. In Pb–Pb collisions, this efficiency is around 90% at $p_{\text{T,ch jet}} = 10 \text{ GeV}/c$ and around 98% at $p_{\text{T,ch jet}} = 100 \text{ GeV}/c$. In pp collisions, it is approximately 92% at $p_{\text{T,ch jet}} = 10 \text{ GeV}/c$ and 100% at $p_{\text{T,ch jet}} = 100 \text{ GeV}/c$.

8 Systematic Uncertainties

For the pp and Pb–Pb analyses, the systematic uncertainties are due to the tracking-efficiency uncertainty, the uncertainty on the scaling factor c_{Ref} , and the unfolding uncertainties, which include uncertainties due to the choice of prior, the choice of regularization parameter, the $p_{\text{T,jet}}$ binning choice, and the unfolding method. For the Pb–Pb analysis, additional sources include the uncertainty due to the $\Delta \rho$ correction, the jet matching, and the unfolding non-closure. Tables 3 and 4 present a summary of the systematic uncertainties in pp and Pb–Pb collisions, respectively.

Table 3: Relative systematic uncertainties (in %) for the analysis of pp collision data for $\Delta_{\text{recoil}}(p_{\text{T,jet}})$ and $\Delta_{\text{recoil}}(\Delta \varphi)$ at $\Delta \varphi = \pi$ and $\pi/2$. Uncertainties are given for the lowest and highest measured values of $p_{\text{T,ch jet}}$. Where the uncertainty is less than 0.1%, it is specified as 'negl.' in the table. Where the uncertainty is not applicable, it is specified as 'X'.

	$\Delta_{ m recoil}(p_{ m T,jet})$		$\Delta_{\text{recoil}}(\Delta \varphi); \Delta \varphi \sim \pi/2$		$\Delta_{ m recoil}(\Delta \varphi); \Delta \varphi \sim \pi$	
R = 0.2	[7, 10] GeV/c	[110, 140]	[10, 20]	[50, 100]	[10, 20]	[50, 100]
Tracking efficiency	0.2%	8.6	14.5	7.9	4.1	17.2
c _{Ref}	1.0	negl.	0.8	0.5	0.4	negl.
Prior	8.1	7.5	negl.	0.5	negl.	0.3
Regularization parameter	0.3	1.0	0.3	4.4	0.1	0.3
Binning	1.0	0.2	negl.	3.3	1.9	0.9
Unfolding method	0.6	6.0	Х	Х	Х	Х
Total uncertainty	8.2	12.3	14.6	9.7	4.6	17.3
R = 0.4	[7, 10] GeV/c	[110, 140]	[10, 20]	[50, 100]	[10, 20]	[50, 100]
Tracking efficiency	3.5%	10.0	11.9	10.9	3.7	14.0
c _{Ref}	0.1	negl.	0.2	0.2	0.2	negl.
Prior	5.9	15.9	negl.	1.7	0.1	0.9
Regularization parameter	2.4	4.8	0.2	5.4	0.8	0.6
Binning	1.7	1.8	0.9	0.9	1.4	0.5
Unfolding method	6.0	6.0	Х	Х	Х	Х
Total uncertainty	9.5	20.4	11.9	12.3	4.1	14.1
R = 0.5	[7, 10] GeV/c	[110, 140]	[10, 20]	[50, 100]	[10, 20]	[50, 100]
Tracking efficiency	3.3%	10.0	8.2	18.1	8.6	7.5
c _{Ref}	0.4	negl	1.4	negl.	1.8	0.2
Prior	6.9	13.6	0.1	0.9	negl.	1.0
Regularization parameter	12.5	6.4	1.0	3.0	0.3	0.9
Binning	0.7	0.8	0.6	0.8	3.7	0.2
Unfolding method	4.4	5.9	Х	Х	Х	Х
Total uncertainty	15.3	19.0	8.4	18.4	9.5	7.6

The tracking-efficiency uncertainty is estimated by modifying the response matrix used in the unfolding procedure via random rejection of a given fraction of tracks prior to jet finding, with the fraction corresponding to the uncertainty of the single-track efficiency. The single-track efficiency and its corresponding uncertainty is the combination of two contributions. The first contribution originates from the track selection criteria in the TPC. The second contribution originates from the matching of TPC tracks to the ITS hits. In pp collisions, the single-track efficiency uncertainty is approximately 3%, while in

	$\Delta_{ m recoil}(p_{ m T,jet})$		$\Delta_{ m recoil}(\Delta arphi);\Delta arphi \sim \pi/2$		$\Delta_{ m recoil}(\Delta arphi);\Delta arphi \sim \pi$	
R = 0.2	[7, 10] GeV/c	[110, 140]	[10, 20]	[50, 100]	[10, 20]	[50, 100]
Tracking efficiency	1.3%	6.7	4.1	7.8	3.3	5.5
c _{Ref}	1.7	negl.	3.5	1.3	2.2	0.4
Prior	36.2	0.3	28.1	6.4	29.6	1.7
Regularization parameter	0.8	4.2	3.2.	3.6	7.3	5.0
Binning	10.3	negl.	5.6	5.1	4.7	1.4
Unfolding method	6.5	16.0	Х	Х	Х	Х
Jet matching	10.1	0.6	11.9	0.7	4.2	0.6
Δho	1.5	negl.	2.8	2.5	0.4	0.3
Closure	Х	Х	Х	Х	Х	Х
Total uncertainty	39.6	17.9	31.8	12.2	31.4	7.8
R = 0.4	[7, 10] GeV/c	[110, 140]	[10, 20]	[50, 100]	[10, 20]	[50, 100]
Tracking efficiency	1.0%	7.2	2.1	10.5	0.8	5.1
c _{Ref}	0.1	negl.	2.8	1.5	5.4	1.4
Prior	5.4	2.7	14.1	54.4	5.8	9.7
Regularization parameter	0.6	1.3	2.5	12.9	1.0	5.0
Binning	9.7	0.8	8.4	6.9	6.2	1.8
Unfolding method	4.4	13.8	Х	Х	Х	Х
Jet matching	1.0	0.7	6.6	0.2	4.2	3.9
Δho	5.8	0.4	8.1	3.8	3.4	0.9
Closure	22.6	Х	Х	Х	Х	Х
Total uncertainty	26.3	16.0	19.9	57.4	11.5	12.9
R = 0.5	[7, 10] GeV/c	[110, 140]	[10, 20]	[50, 100]	[10, 20]	[50, 100]
Tracking efficiency	9.1%	9.2	14.9	8.8	1.0	3.5
c _{Ref}	5.8	0.4	11.1	19.7	11.2	5.8
Prior	11.3	12.6	19.6	19.1	7.2	4.1
Regularization parameter	1.2	8.6	2.8	21.8	1.6	2.1
Binning	5.9	0.4	5.4	7.8	4.0	1.6
Unfolding method	5.6	11.7	Х	Х	Х	Х
Jet matching	2.0	0.9	2.9	2.3	0.3	5.3
Δho	11.9	0.5	10.5	3.1	6.2	2.2
Closure	20.5	Х	Х	Х	Х	Х
Total uncertainty	29.6	21.3	29.7	37.1	15.4	10.1

Table 4: Same as Table 3, for Pb–Pb collisions. Where the uncertainty is less than 0.1%, it is specified as 'negl.' in the table. Where the uncertainty is not applicable, it is specified as 'X'.

central Pb–Pb collisions, its value is approximately 6% for tracks with $p_T = 1 \text{ GeV}/c$, decreasing to approximately 3% for tracks with $p_T = 15 \text{ GeV}/c$ and above. The systematic uncertainty is the relative change in the unfolded result obtained with the modified response matrix with respect to the principal analysis.

The uncertainty in c_{Ref} in Pb–Pb collisions is estimated by varying the minimum and maximum values of $p_{\text{T,ch jet}}^{\text{reco}}$ used in the fit of the ratios in Fig. 4, as well as the $p_{\text{T,ch jet}}^{\text{reco}}$ value used to determine c_{Ref} . The fit range is varied by $\pm 2 \text{ GeV}/c$ for R = 0.2, $\pm 3 \text{ GeV}/c$ for R = 0.4, and $\pm 4 \text{ GeV}/c$ for R = 0.5, with the larger range for larger R accounting for the wider c_{Ref} fit range. For pp collisions, the uncorrelated background is smaller and the fit range to extract c_{Ref} is narrower. The c_{Ref} uncertainty is evaluated by varying the range of $\Delta \varphi$ in the vicinity of $p_{\text{T}} = 0$. In both pp and Pb–Pb collisions, the uncertainty reduces as $p_{\text{T,ch jet}}^{\text{reco}}$ increases due to the fact that the subtraction of the TT_{ref}-selected distribution is a smaller relative correction at large $p_{\text{T,ch iet}}^{\text{reco}}$.

The uncertainties due to the unfolding are assessed by varying its configuration. For pp collisions, the systematic uncertainty due to the prior utilized in the unfolding is determined by varying the value of the power in the functional form used to fit the prior. For Pb–Pb collisions, the prior knowledge of the yield at low $p_{T,ch jet}$ is not well constrained, and thus the largest uncertainty in the prior arises from the shape of the low- $p_{T,ch iet}$ distribution within the function used fit it (see Sec. 7.2.2). The uncertainty on the prior is therefore assessed by varying the value of the parameters a and K, while also requiring convergent unfolding without a substantial increase in the required number of iterations with respect to the principle analysis. For both collision systems, the unfolding algorithm uncertainty is assessed by utilizing SVD [119] as an alternative algorithm (where possible when performing 1-dimensional unfolding), and by varying the regularization parameter in the iterative Bayesian unfolding by ± 2 . The uncertainty related to the binning choice was assessed by varying the detector-level $p_{T,iet}$ binning, and by varying the minimum and maximum particle-level $p_{T,iet}$ bin limits. For the Pb–Pb analysis, there is an additional source of systematic uncertainty related to the jet matching criteria when matching the PYTHIA8 detector-level jets with the PYTHIA8+Pb-Pb detector-level jets. This is estimated by varying the matching distance between the PYTHIA8 and PYTHIA8+Pb-Pb detector-level jets between 0.5R and 0.6R.

In Pb–Pb collisions, the ρ correction parameter $\Delta\rho$ (introduced in Sec. 4.1) is determined based on a fit to the ratio of the ρ distributions for TT_{sig} and TT_{ref} -selected data. However, there remain residual differences between the two distributions. The systematic uncertainty due to $\Delta\rho$ is determined by varying the shift by $\pm 0.1 \text{ GeV}/c$.

The closure test for the $\Delta_{\text{recoil}}(p_{\text{T,jet}})$ analysis in Pb–Pb collisions also demonstrates moderate non-closure at low $p_{\text{T,jet}}$ (see Sec. 9 for details). In the regions where the closure discrepancy is not covered by the systematic uncertainties listed above, the relative discrepancy is considered as an additional systematic uncertainty. For the $\Delta_{\text{recoil}}(p_{\text{T,jet}})$ and $\Delta_{\text{recoil}}(\Delta \varphi)$ analyses in pp collisions the unfolding closure is successful for all $p_{\text{T,jet}}$ and $\Delta \varphi$, so no uncertainty is assigned.

In pp collisions, the effect of the underlying event subtraction is checked by performing the analysis with and without underlying event subtraction. For $p_{T,ch jet}^{reco} > 5 \text{ GeV}/c$, the Δ_{recoil} distributions with and without this subtraction are fully consistent within the statistical uncertainties, and no uncertainty is therefore assigned.

The total uncertainty is the quadrature sum of the systematic uncertainties from each distinct source. For the yield ratios $I_{AA}(p_{T,ch jet})$ (presented in Sec. 10.3) and $I_{AA}(\Delta \varphi)$ (discussed in Sec. 10.6), the systematic uncertainties in the Pb–Pb and pp measurements are assumed to be uncorrelated, and the uncertainty of $I_{AA}(p_{T,ch jet})$ is computed as their quadrature sum.

9 Closure test

A closure test is carried out on the Pb–Pb analysis to validate the full correction procedure and systematic uncertainties presented in Secs. 7 and 8. The closure test utilizes hybrid events, in which detector-level pp collisions generated by PYTHIA8 are embedded into real Pb–Pb data events. The raw pseudo-data distributions from the hybrid events are then modified bin-by-bin to introduce the statistical precision of the real data, by adding jitter to the central value using a Gaussian-distributed random function whose σ is the statistical uncertainty of data in the bin.

A full analysis is carried out on these events, with the trigger track required to originate from the PYTHIA8 pp event. Recoil jets are reconstructed, and the ρ correction and $\Delta \rho$ calibration are applied using tracks from the full hybrid event. The raw distributions are then unfolded, the efficiency corrections are applied, and the systematic uncertainties are determined as in the analysis of real data. However, the systematic uncertainty due to the tracking efficiency is not included, since the tracking efficiency entering the raw-level distribution and the response matrix are both from the PYTHIA8 simulation, and therefore are consistent by definition.

This smearing procedure is carried out 20 times. The mean value of the resulting distribution of unfolded solutions is assigned as the central value of the unfolded result, and the RMS of the unfolded solutions is assigned as the statistical uncertainty. The quality of the closure is then judged by comparing the fully-corrected Δ_{recoil} distributions with the particle-level Δ_{recoil} distribution used as input.

Figure 9 shows the result of the closure test for the $\Delta_{\text{recoil}}(\Delta \varphi)$ analysis of central Pb–Pb collisions, comparing the unfolded result with the PYTHIA8-generated particle-level distribution. Each panel shows χ^2 /NDF from the comparison of the unfolded and particle-level distributions. While moderate discrepancies occur in the tail of the $\Delta \varphi$ distribution, farthest from $\Delta \varphi \sim \pi$, the distributions are in agreement within uncertainties, indicating successful closure.

Figure 10 shows the result of the closure test for the $\Delta_{\text{recoil}}(p_{\text{T,jet}})$ analysis of central Pb–Pb collisions. Good closure is likewise achieved over most of the $p_{\text{T,jet}}$ range. However, for R = 0.5 and R = 0.4 at low- $p_{\text{T,jet}}$, the distribution falls outside of the uncertainty of the unfolded result; in this case the relative magnitude of the discrepancy is included as a source of systematic uncertainty, as reported in Tab. 4.

10 Results

This section presents corrected $\Delta_{\text{recoil}}(p_{\text{T,ch jet}}, \Delta \varphi)$ distributions for pp and central Pb–Pb collisions and physics results from their comparison. Key results are presented in the companion Letter [75].

10.1 $\Delta_{\text{recoil}}(p_{\text{T,ch jet}})$ in pp collisions

Figure 11, upper panels, show fully-corrected $\Delta_{\text{recoil}}(p_{\text{T,ch jet}})$ distributions for R = 0.2, 0.4, and 0.5 measured in pp collisions at $\sqrt{s} = 5.02$ TeV, together with comparison to model calculations based on PYTHIA8 Monash 2013 tune [97, 98], JEWEL (vacuum) [114, 120], JETSCAPE (vacuum) [106], and POWHEG [105]. Figure 11, lower panels, show the ratio of the distributions in the upper panels to the fit of a smooth function to the data, in order to suppress fluctuations in the data for comparison purposes. The same smoothing procedure is used in the lower panels of Figs. 12, 13, and 14.

The PYTHIA8 and JETSCAPE calculations agree with the data within experimental uncertainties over the full $p_{\text{T,ch jet}}$ range. These calculations are related, since JETSCAPE utilizes PYTHIA8 for hard process generation and string fragmentation, with independent procedures for final-state parton showering and hadronization. These independent processes are expected to have little effect on jet distributions, however. The POWHEG calculations likewise describe the data well over the full $p_{\text{T,ch jet}}$ range. The JEWEL calculation does not describe $p_{\text{T,ch jet}}$ -dependence of $\Delta_{\text{recoil}}(p_{\text{T,ch jet}})$ well, overestimating the data for $p_{\text{T,ch jet}} > 30 \text{ GeV}/c$, with ~40% disagreement at high $p_{\text{T,ch jet}}$.

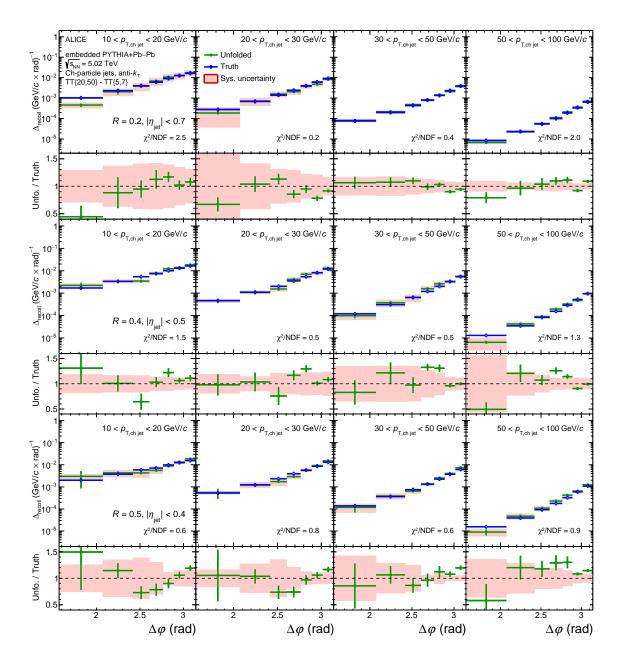


Figure 9: Closure test of $\Delta_{\text{recoil}}(\Delta \varphi)$ analysis for central Pb–Pb collisions, for R = 0.2, 0.4, and 0.5 in selected $p_{\text{T,ch jet}}$ bins.

Figure 12 shows corrected $\Delta_{\text{recoil}}(\Delta \varphi)$ distributions for R = 0.2, 0.4, and 0.5 measured in pp collisions at $\sqrt{s} = 5.02$ TeV in various $p_{\text{T,ch jet}}$ bins, together with comparisons to theoretical calculations. The JETSCAPE calculation agrees with the data within uncertainties in all panels. The other calculations also agree with the data within uncertainties except for $\Delta \varphi \lesssim 2.5$ in the ranges $p_{\text{T,ch jet}} > 30$ GeV/*c* for R = 0.2 (PYTHIA8, POWHEG, JEWEL), and $p_{\text{T,ch jet}} > 50$ GeV/*c* for R = 0.5 (POWHEG, JEWEL). These pp data provide the reference for comparison to same distributions measured in Pb–Pb collisions, to explore medium-induced effects.

10.2 $\Delta_{\text{recoil}}(p_{\text{T,ch jet}})$ in Pb–Pb collisions

Figure 13 shows the corrected $\Delta_{\text{recoil}}(p_{\text{T,ch jet}})$ distributions measured in Pb–Pb collisions at $\sqrt{s_{\text{NN}}} = 5.02$ TeV, with comparison to theoretical calculations from JETSCAPE and JEWEL (both recoils on and

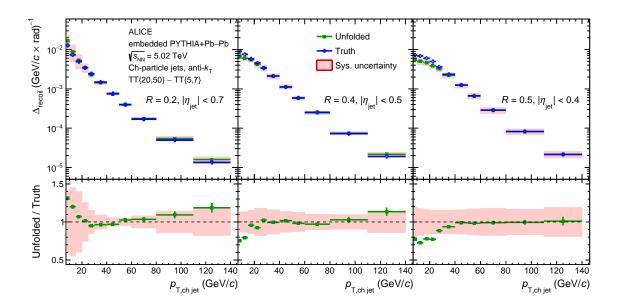


Figure 10: Closure test of $\Delta_{\text{recoil}}(p_{\text{T,jet}})$ analysis for central Pb–Pb collisions.

recoils off). JETSCAPE reproduces the measurements well over the full $p_{T,ch jet}$ range for R = 0.2 and 0.4, and underpredicts the data for R = 0.5. JEWEL (recoils off) agrees with the data at high $p_{T,ch jet}$ for all R, while it underpredicts the data at low $p_{T,ch jet}$ for R = 0.4 and 0.5. JEWEL (recoils on) describes the data better in the lowest $p_{T,ch jet}$ region of the measurement for R = 0.2 and 0.4, while it tends to overshoot the data at low- $p_{T,ch jet}$ for R = 0.5. Overall, these models provide a reasonable description of the $\Delta_{\text{recoil}}(p_{T,ch jet})$ distribution in Pb–Pb collisions for R = 0.2, while for R = 0.4 and R = 0.5, JEWEL (recoils on) best captures the main features of the data. However, none of the models quantitatively describes the data over the full $p_{T,ch jet}$ range for all values of R.

Figure 14 shows the corrected $\Delta_{\text{recoil}}(\Delta \varphi)$ distributions for Pb–Pb collisions at $\sqrt{s_{\text{NN}}} = 5.02$ TeV for R = 0.2, 0.4, and 0.5 in selected $p_{\text{T,ch jet}}$ bins, with comparison to model calculations. JETSCAPE describes the $\Delta \varphi$ distributions fairly well in the ranges $p_{\text{T,ch jet}} > 20 \text{ GeV}/c$ for R = 0.2 and $p_{\text{T,ch jet}} > 30 \text{ GeV}/c$ for R = 0.4, underpredicting the data in $20 < p_{\text{T,ch jet}} < 30 \text{ GeV}/c$ for R = 0.4 and $p_{\text{T,ch jet}} > 20 \text{ GeV}/c$ for R = 0.4 and $p_{\text{T,ch jet}} > 20 \text{ GeV}/c$ for R = 0.5. JEWEL (recoils off) describes the data well only for $10 < p_{\text{T,ch jet}} < 30 \text{ GeV}/c$ for R = 0.2 and $50 < p_{\text{T,ch jet}} < 100 \text{ GeV}/c$ for R = 0.5, with poorer agreement in all other panels. JEWEL (recoils on) describes the data well except for the range $30 < p_{\text{T,ch jet}} < 100 \text{ GeV}/c$ for R = 0.2 and 0.4.

Overall, JETSCAPE provides the best description of the data for high $p_{T,ch jet}$ and small *R*. JEWEL (recoils on) does best for low $p_{T,ch jet}$ and large *R*, while JEWEL (recoils off) and JETSCAPE significantly underestimate the tails of these distributions. These features indicate that the observable is sensitive to treatment of the medium response, which differs between the models. Further insight into in-medium jet modification can be gained by direct comparison of the Pb–Pb and pp distributions, which is presented next.

10.3 $I_{AA}(p_{T,ch jet})$

Medium-induced yield modification is measured by $I_{AA}(p_{T,ch jet}) = \Delta_{recoil}(Pb-Pb)/\Delta_{recoil}(pp)$, the ratio of the $\Delta_{recoil}(p_{T,jet})$ distributions measured in Pb–Pb and pp collisions. Figure 15 shows $I_{AA}(p_{T,ch jet})$, determined using the $\Delta_{recoil}(p_{T,ch jet})$ measurements in Figs. 11 and 13.

The $I_{AA}(p_{T,ch jet})$ distributions have significant dependence on $p_{T,ch jet}$ and R. For $p_{T,ch jet} < 20 \text{ GeV}/c$, $I_{AA}(p_{T,ch jet})$ either increases above or is consistent with unity for all R. For R = 0.2 and 0.4, $I_{AA}(p_{T,ch jet})$

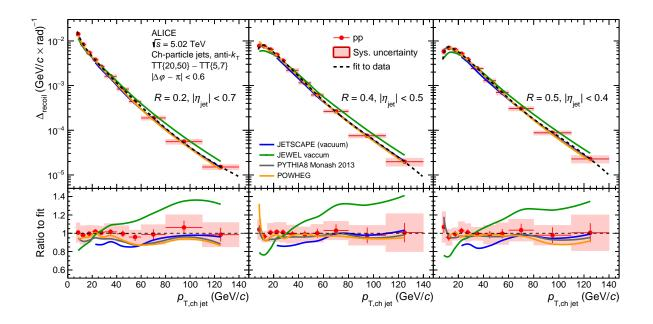


Figure 11: Upper panels: corrected $\Delta_{\text{recoil}}(p_{\text{T,ch jet}})$ distributions measured for R = 0.2 (left), 0.4 (middle), and 0.5 (right) in pp collisions at $\sqrt{s} = 5.02$ TeV, compared to calculations from JETSCAPE [108], JEWEL [113, 114], PYTHIA8 [97, 98], and POWHEG [100–103]. Lower panels: ratio of the data and calculations to a functional fit of the measured $\Delta_{\text{recoil}}(p_{\text{T,ch jet}})$ distributions.

is lower than unity in the region $20 < p_{T,ch jet} < 60 \text{ GeV}/c$, corresponding to medium-induced yield suppression due to energy loss, rising towards larger $p_{T,ch jet}$. In contrast, $I_{AA}(p_{T,ch jet})$ for R = 0.5 is consistent with unity over the range $7 < p_{T,ch jet} < 110 \text{ GeV}/c$, indicating that the angular scale of medium-induced energy loss is less than 0.5 rad.

The JETSCAPE calculation describes well the measured $I_{AA}(p_{T,ch jet})$ distributions for R = 0.2 and 0.4 in $p_{T,ch jet} > 20 \text{ GeV}/c$, including the rising trend for $p_{T,ch jet} > 60 \text{ GeV}/c$. JETSCAPE predicts a similar $p_{T,ch jet}$ -dependence of $I_{AA}(p_{T,ch jet})$ for R = 0.5, which however is not consistent with the measurement.

The JEWEL calculations, both recoils-off and recoils-on, describe the $I_{AA}(p_{T,ch jet})$ distribution for R = 0.2 at low $p_{T,ch jet}$, but do not capture the $p_{T,ch jet}$ dependence of the data and underpredict them at higher $p_{T,ch jet}$. For R = 0.4, both versions underestimate the data at high $p_{T,ch jet}$. For R = 0.4 and 0.5, JEWEL (recoils on) shows a significant increase in $I_{AA}(p_{T,ch jet})$ towards low $p_{T,ch jet}$ for $p_{T,ch jet} < 20$ GeV/c, similar to the trend in the data for R = 0.4. This increase is not seen for recoils-off. The larger value of $I_{AA}(p_{T,ch jet})$ in $20 < p_{T,ch jet} < 60$ GeV/c for R = 0.5 seen in the data is reproduced by JEWEL with recoils-on but not recoils-off. This R-dependence is due to the implementation of medium response in JEWEL, in which energy is carried by recoiling partons at large angles to the jet centroid [81].

Hybrid Model calculations of $I_{AA}(p_{T,ch jet})$ are presented for R = 0.2 and 0.4. The model underestimates the magnitude of the data for all settings, although it reproduces the rising trend with increasing $p_{T,ch jet}$ seen in the data for $p_{T,ch jet} > 20 \text{ GeV}/c$. The model likewise captures the sharply rising trend with decreasing $p_{T,ch jet}$ at low $p_{T,ch jet}$ for R = 0.4 with wake turned on, while no rising trend is seen when the wake is turned off, independent of the elastic scattering component.

Overall, JETSCAPE most accurately describes both the magnitude and $p_{T,ch jet}$ dependence of $I_{AA}(p_{T,ch jet})$ in the range $p_{T,ch jet} > 20 \text{ GeV}/c$ for R = 0.2 and R = 0.4, while JEWEL most accurately describes it in the same $p_{T,ch jet}$ region for R = 0.5. The rising trend in data towards low $p_{T,ch jet}$ for $p_{T,ch jet} < 20 \text{ GeV}/c$ is described by both the Hybrid Model and JEWEL, but only with the inclusion of medium-response ef-

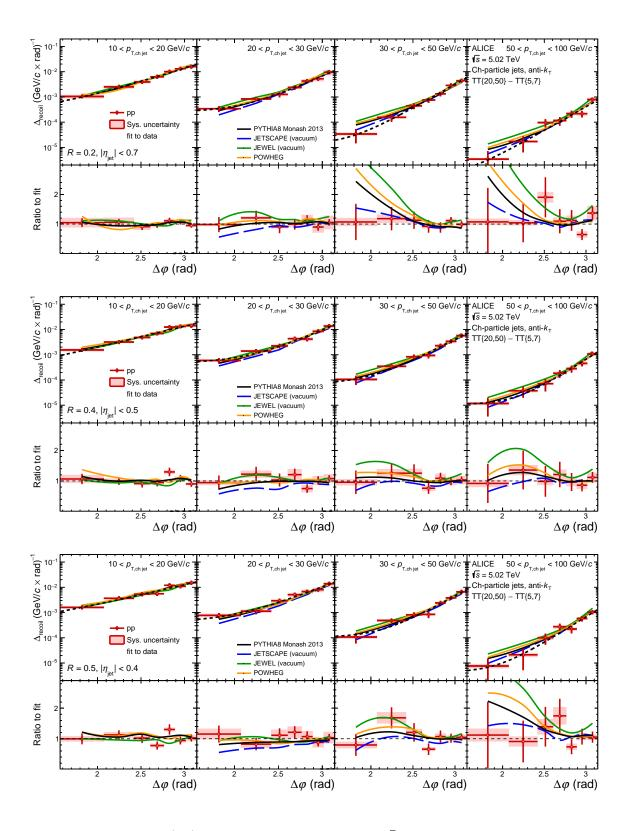


Figure 12: Corrected $\Delta_{\text{recoil}}(\Delta \varphi)$ distributions for pp collisions at $\sqrt{s} = 5.02$ TeV for R = 0.2 (top), 0.4 (middle), and 0.5 (bottom) in $p_{\text{T,ch jet}}$ bins (left to right): [10,20], [20,30], [30,50], and [50,100] GeV/c. JETSCAPE, JEWEL, PYTHIA8, and POWHEG calculations are also shown. Upper sub-panels show the individual distributions, while lower sub-panels show their ratio to a functional fit of the measured data.

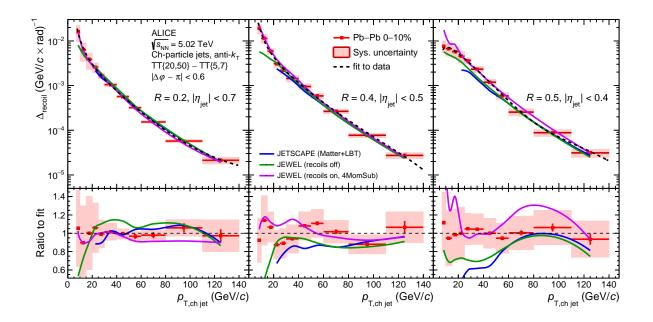


Figure 13: Upper panels: corrected $\Delta_{\text{recoil}}(p_{\text{T,ch jet}})$ distributions measured for R = 0.2 (left), 0.4 (middle), and 0.5 (right) in Pb–Pb collisions at $\sqrt{s_{\text{NN}}} = 5.02$ TeV, compared to theoretical calculations from JETSCAPE and JEWEL. Lower panels: ratio of the data and calculations to a functional fit of the measured $\Delta_{\text{recoil}}(p_{\text{T,ch jet}})$ distributions.

fects.

10.4 $I_{AA}(p_{T,ch jet})$ and trigger bias

A common picture of inclusive high- p_T hadron production in the presence of jet quenching in central A–A collisions is that the geometric distribution of vertices which generate such hadrons is biased, due to the interplay of jet energy loss and the shapes of the jet p_T spectrum and fragmentation function [43–46, 50]. In this picture, observed high- p_T hadrons arise predominantly from jets generated in hard partonic scattering processes occuring at the surface of the hot QGP, headed outward ("surface bias"). For the semi-inclusive observable in this measurement, this surface bias implies a longer average path length for the jet population recoiling from a high- p_T hadron trigger than for the unbiased inclusive jet population.

This analysis indeed selects events based on the presence of a trigger hadron, which is a leading fragment of a "trigger" jet. To characterize this measurement the observable \tilde{z} is defined as

$$\tilde{z} = \frac{p_{\rm T}^{\rm trig}}{p_{\rm T,ch jet}},\tag{6}$$

which is the ratio between the trigger hadron p_T and the recoiling charged-particle jet p_T . Dijet production at LO is a 2 \rightarrow 2 process, generating a jet pair that is azimuthally back-to-back at the same value of $p_{T,ch jet}$. If LO processes dominate hadron production, and the measurement includes the full (rather than charged-particle) energy of the recoil jet, then $\tilde{z} < 1$ for all jets contributing to the I_{AA} distribution. However, higher-order processes are in general not negligible, and the recoil jets in this measurement are based on charged particles only. Initial-state k_T effects can also modify \tilde{z} . Nevertheless, \tilde{z} provides a useful qualitative categorization of different kinematic regions in Fig. 15.

The surface-bias argument outlined above is based on the shape of the high-z (high momentum fraction) tail of the fragmentation function. However, for $p_T^{trig} = 20 \text{ GeV}/c$, which is the lower bound of the TT_{sig}

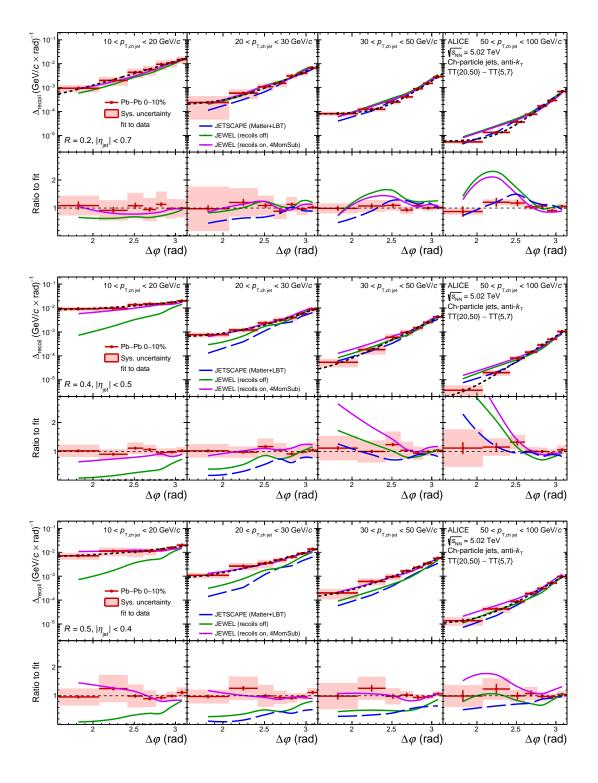


Figure 14: Corrected $\Delta_{\text{recoil}}(\Delta \varphi)$ distributions for Pb–Pb collisions at $\sqrt{s_{\text{NN}}} = 5.02$ TeV, for R = 0.2 (top), 0.4 (middle), and 0.5 (bottom) in $p_{\text{T,ch jet}}$ bins (left to right): [10,20], [20,30], [30,50], and [50,100] GeV/c. JETSCAPE and JEWEL calculations are also shown. Upper sub-panels show the individual distributions, while lower sub-panels show their ratio to a functional fit of the data.

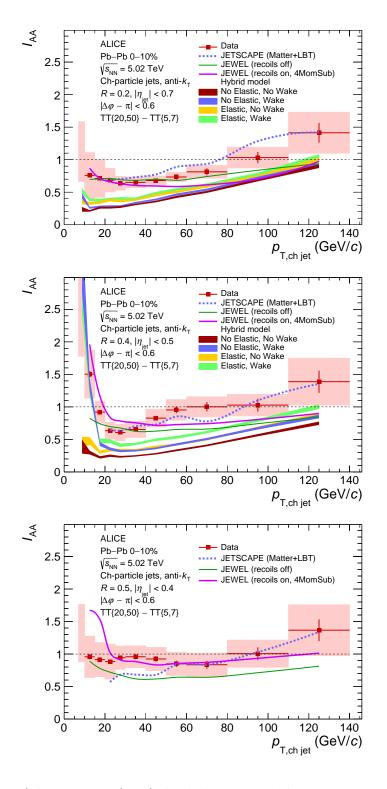


Figure 15: $I_{AA}(p_{T,ch jet})$ from the $\Delta_{recoil}(p_{T,jet})$ distributions measured for R = 0.2 (top), 0.4 (middle), and 0.5 (bottom) in central Pb–Pb (Fig. 13) and pp collisions (Fig. 11). JETSCAPE, JEWEL, and the Hybrid Model calculations are also shown.

trigger interval TT{20,50}, $p_{T,ch jet} = 100 \text{ GeV}/c$ corresponds to $\tilde{z} = 0.2$, and its value would be yet smaller if the fully-reconstructed jet energy were used. It is evident that, for events containing jets that contribute to the highest $p_{T,ch jet}$ bins in Fig. 15, the assumptions underlying the surface-bias argument may not pertain; in particular, the trigger hadron that satisfies the TT{20,50} selection may not be a leading fragment of its parent ("trigger") jet.

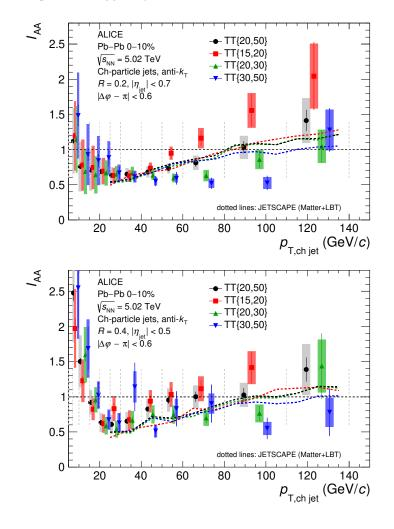


Figure 16: $I_{AA}(p_{T,ch jet})$ for R = 0.2 and 0.4, for various TT_{sig} selections. The data points have been displaced for clarity, and the vertical dashed grey lines indicate the bin edges. JETSCAPE predictions for the corresponding TT_{sig} selections are also shown.

Further insight into the rising trend of $I_{AA}(p_{T,ch jet})$ at large $p_{T,ch jet}$ seen in Fig. 15 can be obtained by varying the hadron trigger p_T range for the TT_{sig} -selected event population, i.e. by varying the distribution of \tilde{z} for fixed recoil $p_{T,ch jet}$. Figure 16 shows the $I_{AA}(p_{T,ch jet})$ distribution for R = 0.2 and 0.4 measured for several choices of p_T^{trig} interval for the TT_{sig} event selection. A higher p_T^{trig} threshold corresponds to larger \tilde{z} , where the assumptions underlying the surface-bias picture may better apply. The results show that, as the lower p_T^{trig} bound is raised, the rate of increase in $I_{AA}(p_{T,ch jet})$ at large $p_{T,ch jet}$ diminishes.

As noted above, large \tilde{z} may correspond to larger average in-medium path length of the recoiling jet, with corresponding larger recoil yield suppression due to quenching. Figure 16 shows that increasing \tilde{z} indeed results in larger recoil yield suppression, consistent with this geometrical picture. The figure also shows JETSCAPE calculations, which exhibit a slightly slower rise in $I_{AA}(p_{T,ch jet})$ at large $p_{T,ch jet}$ for higher p_T^{trig} intervals (larger \tilde{z}), although the variation is quantitatively smaller than that seen in the data. The results in Fig. 16 provide new insight into the conjecture of surface bias for inclusive high- p_T hadron production, and the interplay of jet quenching effects as observed via hadronic and reconstructed jet observables.

10.5 Jet shape modification: *R*-dependence of $\Delta_{\text{recoil}}(p_{\text{T,ch jet}})$

The ratio of inclusive jet cross sections or semi-inclusive jet yields at different values of *R* provides a precise probe of jet shape, since there is significant cancellation of correlated uncertainties in the ratio for both experimental measurements and theoretical calculations [17, 121–123]. In pp collisions, *R*-dependent ratios are sensitive to high-order pQCD effects [17, 122, 124, 125]. In A–A collisions, such ratios provide experimentally robust probes of medium-induced modification of jet shapes over a broad kinematic range, including low $p_{T,jet}$ [50, 70, 71].

10.5.1 pp collisions

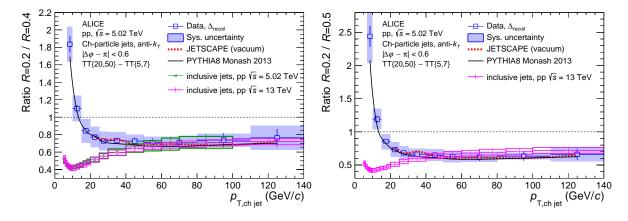


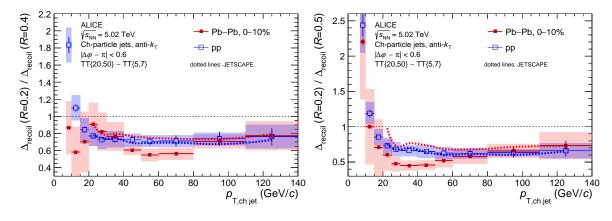
Figure 17: Ratio of $\Delta_{\text{recoil}}(p_{\text{T,ch jet}})$ distributions in pp collisions at $\sqrt{s} = 5.02$ TeV using the data from Fig. 11, for R = 0.2/R = 0.4 (left) and R = 0.2/R = 0.5 (right), compared to calculations from PYTHIA8 and JETSCAPE. The corresponding ratios of cross sections for inclusive jets are also shown for pp collisions at $\sqrt{s} = 5.02$ TeV [56] and $\sqrt{s} = 13$ TeV [126]. The uncertainties in the ratio take into account the correlation of uncertainties between numerator and denominator.

Figure 17 shows the ratio of $\Delta_{\text{recoil}}(p_{\text{T,ch jet}})$ distributions for R = 0.2 over that for R = 0.4 or R = 0.5in pp collisions at $\sqrt{s} = 5.02$ TeV, using the data in Fig. 11. The ratio is below unity for $p_{\text{T,ch jet}} > 15$ GeV/*c*, consistent with the expected intra-jet energy distribution in which significant energy is carried at distances larger than 0.2 radians relative to the jet axis. The ratio rises towards low $p_{\text{T,ch jet}}$ and crossing unity at $p_{\text{T,ch jet}} \sim 10 \text{ GeV}/c$. The measured distributions are well-reproduced by PYTHIA8 and JETSCAPE (vacuum) calculations. This $p_{\text{T,ch jet}}$ -dependence and the good agreement of this observable with PYTHIA8 were also observed in Ref. [50], where an NLO pQCD calculation was likewise shown to reproduce the measured $p_{\text{T,ch jet}}$ -dependence of the ratio, although not its absolute magnitude.

Figure 17 also shows the ratios of the inclusive charged-jet cross sections for different values of *R* in pp collisions at $\sqrt{s} = 5.02$ TeV [56] and $\sqrt{s} = 13$ TeV [126]. At high $p_{\text{T,ch jet}}$ these ratios are consistent within uncertainties with the corresponding $\Delta_{\text{recoil}}(p_{\text{T,ch jet}})$ ratios. However, the observed increase in the $\Delta_{\text{recoil}}(p_{\text{T,ch jet}})$ ratio with decreasing $p_{\text{T,ch jet}}$ is opposite to the behavior of the ratios for inclusive jet cross sections, which decrease with decreasing $p_{\text{T,ch jet}}$. Note that the inclusive charged jet cross section ratios are also well-described by pQCD and Monte Carlo model calculations [56, 126]. Since PYTHIA8 accurately reproduces the *R*-dependent ratios for both populations, this difference evidently originates in QCD processes that are incorporated in PYTHIA8.

The difference in low- $p_{T,ch jet}$ behavior of the inclusive and coincidence channel *R*-ratios may be understood in terms of the \tilde{z} observable defined in Eq. 6. Since the lower bound of the TT_{sig} selection is $p_T^{trig} = 20 \text{ GeV}/c$, the region $p_{T,ch jet} < 20 \text{ GeV}/c$ in Fig. 17 corresponds to $\tilde{z} > 1$, where LO processes are suppressed and jet production is dominated by higher-order processes that incorporate hard gluon radiation. For an NLO process in which hard radiation is emitted at angles $\sim 0.2 - 0.4$ rad relative to the jet axis, jet reconstruction may result in two rather than one jet (jet splitting) preferentially for R = 0.2 relative to R = 0.4. In this semi-inclusive analysis, in which the number of jets in a triggered event is simply counted, such splittings will enhance the *R*-dependent $\Delta_{\text{recoil}}(p_{T,jet})$ ratio at low $p_{T,ch jet}$, consistent with Fig. 17. The inclusive population is not subject to a bias like that induced by p_T^{trig} for the coincidence population, and its *R*-dependent inclusive cross section ratio at low $p_{T,jet}$ therefore reflects the ensemble-averaged shape of the unbiased jet distribution.

This picture can be further explored using model calculations. If LO production processes indeed are suppressed in the phase space $\tilde{z} > 1$, this may provide a new tool for controlled generation of a population of "wide" jets, which are predicted to interact differently on average with the QGP as compared to a more inclusive population [127].



10.5.2 Pb–Pb collisions

Figure 18: Ratio of $\Delta_{\text{recoil}}(p_{\text{T,ch jet}})$ distributions with different *R* for Pb–Pb collisions at $\sqrt{s_{\text{NN}}} = 5.02$ TeV from the data in Fig. 13, together with the ratios for pp collisions from Fig. 17, for R = 0.2/R = 0.4 (left) and R = 0.2/R = 0.5 (right). The uncertainty in the ratio takes into account the correlation of uncertainties between numerator and denominator. JETSCAPE calculations for pp and Pb–Pb collisions are also shown.

Figure 18 shows the *R*-dependent ratio of $\Delta_{\text{recoil}}(p_{\text{T,ch jet}})$ distributions for Pb–Pb collisions at $\sqrt{s_{\text{NN}}} = 5.02$ TeV, using the data from Fig. 13, compared to the same ratios for pp collisions shown in Fig. 17. At intermediate values of $p_{\text{T,ch jet}}$ the ratios for Pb–Pb collisions are lower than those for pp collisions, indicating significant medium-induced intra-jet broadening in that region. However, the results of JETSCAPE calculations incorporating jet quenching in Pb–Pb collisions are larger than those in pp collisions, in contrast to the data. This indicates that medium-induced intra-jet broadening is not accurately modeled in JETSCAPE.

The medium-induced suppression of the *R*-dependent ratio in Fig. 18, corresponding to medium-induced intra-jet broadening, is in contrast to a similar measurement of the inclusive jet population [72] which finds medium-induced jet narrowing in a similar kinematic range. The jet populations of these two measurements differ, however, and they cannot be compared directly. Exploration of this difference requires the calculation of both observables within the same model framework.

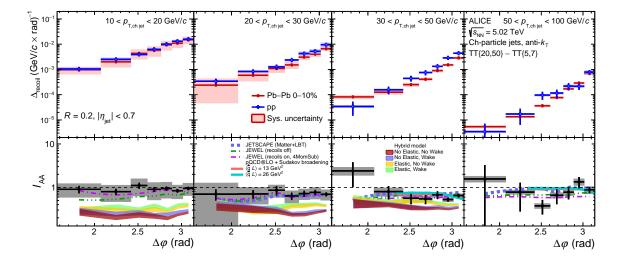


Figure 19: Distributions as a function of $\Delta \varphi$ for R = 0.2. Upper panels: $\Delta_{\text{recoil}}(\Delta \varphi)$ in intervals of $p_{\text{T,ch jet}}$ measured in pp and Pb–Pb collisions. Lower panels: $I_{\text{AA}}(p_{\text{T,ch jet}})$, the ratio of the pp and Pb–Pb distributions in the corresponding upper panel. Predictions from JETSCAPE, JEWEL, Hybrid model, and a pQCD calculation are also shown.

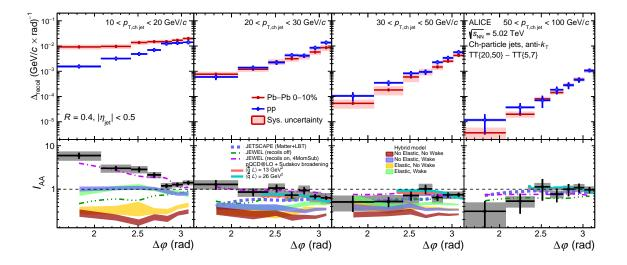


Figure 20: Same as Fig. 19, for *R* = 0.4.

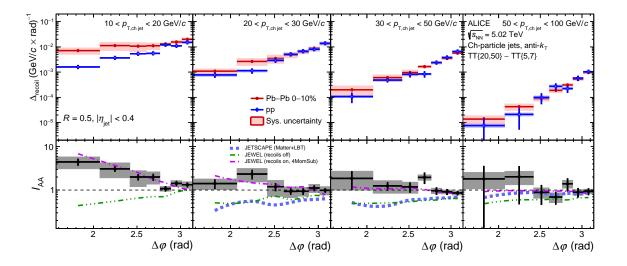


Figure 21: Same as Fig. 19, for *R* = 0.5.

10.6 Acoplanarity

Figures 19, 20, and 21 show $\Delta_{\text{recoil}}(\Delta \varphi)$ (acoplanarity) distributions measured in different $p_{\text{T,ch jet}}$ intervals for pp and Pb–Pb collisions, together with their ratio $I_{\text{AA}}(\Delta \varphi)$, for R = 0.2, 0.4, and 0.5, respectively. The key physics conclusions from these results, including phenomenological discussion and model comparisons for R = 0.4, are presented in the companion Letter [75]. This paper additionally reports acoplanarity distributions in the range $50 < p_{\text{T,ch jet}} < 100 \text{ GeV}/c$, and comparison to model calculations for R = 0.2 and R = 0.5.

Suppression of $I_{AA}(\Delta \varphi)$ below unity can be seen in some $p_{T,ch jet}$ regions, consistent with the yield suppression in Fig. 15. In the range $p_{T,ch jet} > 10 \text{ GeV}/c$ for R = 0.2, and the range $p_{T,ch jet} > 20 \text{ GeV}/c$ for R = 0.4 and R = 0.5, the shape of the Pb–Pb $\Delta_{recoil}(\Delta \varphi)$ distributions are consistent with that of the pp distributions, corresponding to no significant in-medium acoplanarity broadening within the experimental uncertainties. In contrast, significant enhancement in $I_{AA}(\Delta \varphi)$ at $\Delta \varphi$ values far from π is observed in the region $10 < p_{T,ch jet} < 20 \text{ GeV}/c$ for R = 0.4 and 0.5, corresponding to medium-induced broadening of the acoplanarity distribution.

While these figures present fully-corrected distributions in regions of small signal to background at low $p_{T,ch jet}$, it is important to determine whether significant correlated signal in these regions is already evident in the raw data distributions, and is not introduced primarily by the correction procedures. This point is discussed in Sec. 4.3. As an additional cross check, the pp unfolded distributions were folded with the Pb–Pb response and compared to the corresponding raw Pb–Pb distributions. Significant broadening of the $\Delta \varphi$ distribution with respect to this reference was also observed at low $p_{T,ch jet}$.

Figures 19, 20, and 21 also compare the measured $I_{AA}(\Delta \varphi)$ to theoretical calculations. The JETSCAPE calculation describes the R = 0.2 data for $p_{T,ch jet} > 20 \text{ GeV}/c$, where the results of the calculation are available, while it underestimates the R = 0.4 data for $20 < p_{T,ch jet} < 30 \text{ GeV}/c$ and R = 0.5 data for $20 < p_{T,ch jet} < 50 \text{ GeV}/c$, with larger discrepancy farther from $\Delta \varphi = \pi$. The JEWEL calculation (both options) also describes the R = 0.2 data for all $p_{T,ch jet}$ intervals, with minimal difference between recoils-on and recoils-off. For larger R, JEWEL (recoils on) describes the data for all $p_{T,ch jet} < 20 \text{ GeV}/c$ for R = 0.4 and $p_{T,jet} < 50 \text{ GeV}/c$ for R = 0.5, most significantly in the tails of the distributions. The Hybrid model underpredicts the magnitude of the $I_{AA}(\Delta \varphi)$ for R = 0.2 and R = 0.4, for all model settings. The inclusion of wake effects increases the $I_{AA}(\Delta \varphi)$ at low $p_{T,ch jet}$ for R = 0.2 and R = 0.4, while

the inclusion of elastic scattering moderately increases the prediction close to $\Delta \varphi = \pi$ in all $p_{\text{T,ch jet}}$ intervals for R = 0.2, and for $p_{\text{T,ch jet}} > 20 \text{ GeV}/c$ for R = 0.4, bringing the predictions closer to data. However, the significant azimuthal broadening seen at low $p_{\text{T,ch jet}}$ for R = 0.4 is not reproduced. The pQCD calculations at LO reproduce the measured $I_{\text{AA}}(p_{\text{T,ch jet}})$ distributions in the range $p_{\text{T,ch jet}} > 20 \text{ GeV}/c$ for R = 0.2 and 0.4, though over a restricted range in acoplanarity, $2.4 < \Delta \varphi < \pi$. The data do not discriminate between the two values of quenching parameter in calculation, $\langle \hat{q}L \rangle = 13$ and 26 GeV². A higher-order calculation is required to extend the range of $\Delta \varphi$, with correspondingly greater discrimination of quenching parameters.

Overall, JEWEL (recoils on) describes the data the best over the full *R* and $p_{T,ch jet}$ range, including the significant azimuthal broadening for low $p_{T,ch jet}$ and large *R*. However, none of the models considered successfully describes the full set of measured data. The physics consequences of the systematic dependencies of medium-induced effects on $p_{T,ch jet}$ and *R*, and the comparison of models to these data, are discussed in Ref. [75]

11 Summary and Outlook

This paper reports measurements of semi-inclusive distributions of charged-particle jets recoiling from a high- p_T hadron trigger in pp and central Pb–Pb collisions at $\sqrt{s_{NN}} = 5.02$ TeV, using the large data samples recorded with the ALICE detector during LHC Run 2. The results are reported as a function of both $p_{T,jet}$, the recoil jet transverse momentum, and $\Delta \varphi$, the azimuthal separation between the trigger and recoil jet. A statistical, data-driven method previously developed by the ALICE Collaboration is used to mitigate the large uncorrelated background jet yield in central Pb–Pb collisions, enabling measurements of jet quenching in a kinematic region previously unexplored by reconstructed jets at the LHC, including low $p_{T,jet} \sim 10 \text{ GeV}/c$ with jet resolution parameter R = 0.5. The observed phenomena explore several different aspects of jet production in pp and Pb–Pb collisions.

The $p_{T,jet}$ and azimuthal distributions measured in pp collisions provide a precise reference to explore medium-induced modifications to jet production in central Pb–Pb collisions, and are well described by pQCD-based calculations over the entire measured ranges. The ratio of recoil jet yields in pp collisions for R = 0.2 to that for R = 0.4 or 0.5 is below unity at high p_T , reflecting the well-established transverse profile of energy within a jet in vacuum. However, this ratio is observed to increase as $p_{T,jet}$ is reduced below the value of p_T^{trig} , the trigger hadron p_T , in marked contrast to the behavior of a similar ratio measured for inclusive jet cross sections. Both sets of measurements are well described by pQCD calculations, suggesting that these opposing effects may arise from different jet production mechanisms, in particular suppression of leading order processes for the semi-inclusive population of jets recoiling from a high- p_T hadron trigger, in which p_T^{trig} provides an additional scale.

The measured values of $I_{AA}(p_{T,ch jet})$, the ratio of recoil yield for Pb–Pb and pp collisions for the same jet *R* as a function of $p_{T,ch jet}$, exhibit a dependence on $p_{T,jet}$ and *R*. For R = 0.5, the ratio is consistent with unity within uncertainties over the entire measured range, indicating that medium-induced jet modifications as probed by this observable are largely constrained to angular scales less than 0.5 radians. The ratio of recoil jet yield in Pb–Pb collisions for R = 0.2 to that for R = 0.4 or 0.5 is below that for pp collisions at intermediate $p_{T,jet}$, indicating medium-induced intra-jet broadening within this angular scale.

For R = 0.2 and 0.4, the value of $I_{AA}(p_{T,ch jet})$ is below unity at intermediate $p_{T,jet}$, increasing to unity at both lower and higher $p_{T,jet}$. For R = 0.4, $I_{AA}(p_{T,ch jet})$ exceeds unity at the lowest value of $p_{T,jet}$ reported here. Comparison to models indicates that the low- $p_{T,jet}$ behavior may be due to the recovery of energy lost to the medium by higher- $p_{T,jet}$ jets that are likewise correlated with the trigger. The high- $p_{T,jet}$ behavior may arise from the interplay between the energy loss due to jet quenching and the geometric bias induced by using a hadron trigger. The measured values of $I_{AA}(\Delta \varphi)$, the ratio of recoil yield for Pb–Pb and pp collisions for the same jet *R* as a function of $\Delta \varphi$, provide the first measurement of significant in-medium jet acoplanarity broadening in Pb–Pb collisions, for R = 0.4 and 0.5 at low $p_{T,ch jet}$.

These measurements and model calculations are discussed further in the companion Letter. Global analyses incorporating these data will enable quantitative, multi-messenger studies to further elucidate the nature of the QGP as probed by jets.

Acknowledgements

We thank Daniel Pablos, Krishna Rajagopal, and Zachary Hulcher for providing the Hybrid Model calculations, Shuyi Wei and Guangyou Qin for providing the pQCD@LO calculations, the JETSCAPE collaboration for guidance in using the JETSCAPE framework, and Raghav Kunnawalkam Elayavalli for providing the medium parameters for JEWEL simulations.

The ALICE Collaboration would like to thank all its engineers and technicians for their invaluable contributions to the construction of the experiment and the CERN accelerator teams for the outstanding performance of the LHC complex. The ALICE Collaboration gratefully acknowledges the resources and support provided by all Grid centres and the Worldwide LHC Computing Grid (WLCG) collaboration. The ALICE Collaboration acknowledges the following funding agencies for their support in building and running the ALICE detector: A. I. Alikhanyan National Science Laboratory (Yerevan Physics Institute) Foundation (ANSL), State Committee of Science and World Federation of Scientists (WFS), Armenia; Austrian Academy of Sciences, Austrian Science Fund (FWF): [M 2467-N36] and Nationalstiftung für Forschung, Technologie und Entwicklung, Austria; Ministry of Communications and High Technologies, National Nuclear Research Center, Azerbaijan; Conselho Nacional de Desenvolvimento Científico e Tecnológico (CNPq), Financiadora de Estudos e Projetos (Finep), Fundação de Amparo à Pesquisa do Estado de São Paulo (FAPESP) and Universidade Federal do Rio Grande do Sul (UFRGS), Brazil; Bulgarian Ministry of Education and Science, within the National Roadmap for Research Infrastructures 2020–2027 (object CERN), Bulgaria; Ministry of Education of China (MOEC), Ministry of Science & Technology of China (MSTC) and National Natural Science Foundation of China (NSFC), China; Ministry of Science and Education and Croatian Science Foundation, Croatia; Centro de Aplicaciones Tecnológicas y Desarrollo Nuclear (CEADEN), Cubaenergía, Cuba; Ministry of Education, Youth and Sports of the Czech Republic, Czech Republic; The Danish Council for Independent Research — Natural Sciences, the VILLUM FONDEN and Danish National Research Foundation (DNRF), Denmark; Helsinki Institute of Physics (HIP), Finland; Commissariat à l'Energie Atomique (CEA) and Institut National de Physique Nucléaire et de Physique des Particules (IN2P3) and Centre National de la Recherche Scientifique (CNRS), France; Bundesministerium für Bildung und Forschung (BMBF) and GSI Helmholtzzentrum für Schwerionenforschung GmbH, Germany; General Secretariat for Research and Technology, Ministry of Education, Research and Religions, Greece; National Research, Development and Innovation Office, Hungary; Department of Atomic Energy Government of India (DAE), Department of Science and Technology, Government of India (DST), University Grants Commission, Government of India (UGC) and Council of Scientific and Industrial Research (CSIR), India; National Research and Innovation Agency - BRIN, Indonesia; Istituto Nazionale di Fisica Nucleare (INFN), Italy; Japanese Ministry of Education, Culture, Sports, Science and Technology (MEXT) and Japan Society for the Promotion of Science (JSPS) KAKENHI, Japan; Consejo Nacional de Ciencia (CONACYT) y Tecnología, through Fondo de Cooperación Internacional en Ciencia y Tecnología (FONCICYT) and Dirección General de Asuntos del Personal Academico (DGAPA), Mexico; Nederlandse Organisatie voor Wetenschappelijk Onderzoek (NWO), Netherlands; The Research Council of Norway, Norway; Commission on Science and Technology for Sustainable Development in the South (COMSATS), Pakistan; Pontificia Universidad Católica del Perú, Peru; Ministry of Education and Science, National Science Centre and WUT ID-UB, Poland; Korea Institute of Science and Technology Information and National

Research Foundation of Korea (NRF), Republic of Korea; Ministry of Education and Scientific Research, Institute of Atomic Physics, Ministry of Research and Innovation and Institute of Atomic Physics and University Politehnica of Bucharest, Romania; Ministry of Education, Science, Research and Sport of the Slovak Republic, Slovakia; National Research Foundation of South Africa, South Africa; Swedish Research Council (VR) and Knut & Alice Wallenberg Foundation (KAW), Sweden; European Organization for Nuclear Research, Switzerland; Suranaree University of Technology (SUT), National Science and Technology Development Agency (NSTDA), Thailand Science Research and Innovation (TSRI) and National Science, Research and Innovation Fund (NSRF), Thailand; Turkish Energy, Nuclear and Mineral Research Agency (TENMAK), Turkey; National Academy of Sciences of Ukraine, Ukraine; Science and Technology Facilities Council (STFC), United Kingdom; National Science Foundation of the United States of America (NSF) and United States Department of Energy, Office of Nuclear Physics (DOE NP), United States of America. In addition, individual groups or members have received support from: European Research Council, Strong 2020 - Horizon 2020 (grant nos. 950692, 824093), European Union; Academy of Finland (Center of Excellence in Quark Matter) (grant nos. 346327, 346328), Finland;

References

- [1] W. Busza, K. Rajagopal, and W. van der Schee, "Heavy Ion Collisions: The Big Picture, and the Big Questions", *Ann. Rev. Nucl. Part. Sci.* 68 (2018) 339–376, arXiv:1802.04801 [hep-ph].
- [2] J. W. Harris and B. Müller, ""QGP Signatures" Revisited", arXiv:2308.05743 [hep-ph].
- [3] U. Heinz and R. Snellings, "Collective flow and viscosity in relativistic heavy-ion collisions", Ann. Rev. Nucl. Part. Sci. 63 (2013) 123-151, arXiv:1301.2826 [nucl-th].
- [4] JETSCAPE Collaboration, D. Everett *et al.*, "Phenomenological constraints on the transport properties of QCD matter with data-driven model averaging", *Phys. Rev. Lett.* **126** (2021) 242301, arXiv:2010.03928 [hep-ph].
- [5] **JETSCAPE** Collaboration, D. Everett *et al.*, "Multisystem Bayesian constraints on the transport coefficients of QCD matter", *Phys. Rev. C* **103** (2021) 054904, arXiv:2011.01430 [hep-ph].
- [6] G. Nijs, W. van der Schee, U. Gürsoy, and R. Snellings, "Bayesian analysis of heavy ion collisions with the heavy ion computational framework Trajectum", *Phys. Rev. C* 103 (2021) 054909, arXiv:2010.15134 [nucl-th].
- [7] A. Majumder and M. Van Leeuwen, "The Theory and Phenomenology of Perturbative QCD Based Jet Quenching", *Prog. Part. Nucl. Phys.* 66 (2011) 41–92, arXiv:1002.2206 [hep-ph].
- [8] L. Cunqueiro and A. M. Sickles, "Studying the QGP with Jets at the LHC and RHIC", *Prog. Part. Nucl. Phys.* **124** (2022) 103940, arXiv:2110.14490 [nucl-ex].
- [9] M. Cacciari, G. P. Salam, and G. Soyez, "FastJet User Manual", Eur. Phys. J. C 72 (2012) 1896, arXiv:1111.6097 [hep-ph].
- [10] **STAR** Collaboration, B. I. Abelev *et al.*, "Longitudinal double-spin asymmetry and cross section for inclusive jet production in polarized proton collisions at $\sqrt{s} = 200$ GeV", *Phys. Rev. Lett.* **97** (2006) 252001, arXiv:hep-ex/0608030.
- [11] **STAR** Collaboration, L. Adamczyk *et al.*, "Measurement of the cross section and longitudinal double-spin asymmetry for di-jet production in polarized pp collisions at $\sqrt{s} = 200 \text{ GeV}$ ", *Phys. Rev. D* **95** (2017) 071103, arXiv:1610.06616 [hep-ex].

- [12] ALICE Collaboration, B. Abelev *et al.*, "Measurement of the inclusive differential jet cross section in pp collisions at $\sqrt{s} = 2.76$ TeV", *Phys. Lett. B* **722** (2013) 262–272, arXiv:1301.3475 [nucl-ex].
- [13] **ATLAS** Collaboration, G. Aad *et al.*, "Measurement of the inclusive jet cross-section in proton-proton collisions at $\sqrt{s} = 7$ TeV using 4.5 fb⁻¹ of data with the ATLAS detector", *JHEP* **02** (2015) 153, arXiv:1410.8857 [hep-ex]. [Erratum: JHEP 09, 141 (2015)].
- [14] **CMS** Collaboration, V. Khachatryan *et al.*, "Measurement and QCD analysis of double-differential inclusive jet cross sections in pp collisions at $\sqrt{s} = 8$ TeV and cross section ratios to 2.76 and 7 TeV", *JHEP* **03** (2017) 156, arXiv:1609.05331 [hep-ex].
- [15] **CMS** Collaboration, V. Khachatryan *et al.*, "Measurement of the double-differential inclusive jet cross section in proton–proton collisions at $\sqrt{s} = 13$ TeV", *Eur. Phys. J. C* **76** (2016) 451, arXiv:1605.04436 [hep-ex].
- [16] ATLAS Collaboration, M. Aaboud *et al.*, "Measurement of inclusive jet and dijet cross-sections in proton-proton collisions at $\sqrt{s} = 13$ TeV with the ATLAS detector", *JHEP* **05** (2018) 195, arXiv:1711.02692 [hep-ex].
- [17] ALICE Collaboration, S. Acharya *et al.*, "Measurements of inclusive jet spectra in pp and central Pb–Pb collisions at $\sqrt{s_{\text{NN}}} = 5.02$ TeV", *Phys. Rev. C* **101** (2020) 034911, arXiv:1909.09718 [nucl-ex].
- [18] **ATLAS** Collaboration, G. Aad *et al.*, "Measurement of the jet fragmentation function and transverse profile in proton-proton collisions at a center-of-mass energy of 7 TeV with the ATLAS detector", *Eur. Phys. J. C* **71** (2011) 1795, arXiv:1109.5816 [hep-ex].
- [19] ALICE Collaboration, S. Acharya *et al.*, "Charged jet cross section and fragmentation in proton-proton collisions at $\sqrt{s} = 7$ TeV", *Phys. Rev. D* **99** (2019) 012016, arXiv:1809.03232 [nucl-ex].
- [20] ATLAS Collaboration, G. Aad *et al.*, "Properties of jet fragmentation using charged particles measured with the ATLAS detector in *pp* collisions at $\sqrt{s} = 13$ TeV", *Phys. Rev. D* 100 (2019) 052011, arXiv:1906.09254 [hep-ex].
- [21] ALICE Collaboration, S. Acharya *et al.*, "Jet fragmentation transverse momentum distributions in pp and p-Pb collisions at \sqrt{s} , $\sqrt{s_{NN}} = 5.02 \text{ TeV}$ ", *JHEP* **09** (2021) 211, arXiv:2011.05904 [nucl-ex].
- [22] L. Apolinário, Y.-J. Lee, and M. Winn, "Heavy quarks and jets as probes of the QGP", *Prog. Part. Nucl. Phys.* **127** (2022) 103990, arXiv:2203.16352 [hep-ph].
- [23] ALICE Collaboration, "The ALICE experiment A journey through QCD", arXiv:2211.04384 [nucl-ex].
- [24] **PHENIX** Collaboration, K. Adcox *et al.*, "Suppression of hadrons with large transverse momentum in central Au+Au collisions at $\sqrt{s_{NN}} = 130$ GeV", *Phys. Rev. Lett.* **88** (2002) 022301, arXiv:nucl-ex/0109003.
- [25] **PHENIX** Collaboration, S. S. Adler *et al.*, "Suppressed π^0 production at large transverse momentum in central Au+Au collisions at $\sqrt{s_{NN}} = 200$ GeV", *Phys. Rev. Lett.* **91** (2003) 072301, arXiv:nucl-ex/0304022.

- [26] **PHENIX** Collaboration, S. S. Adler *et al.*, "Absence of suppression in particle production at large transverse momentum in $\sqrt{s_{NN}} = 200 \text{ GeV d} + \text{Au collisions}$ ", *Phys. Rev. Lett.* **91** (2003) 072303, arXiv:nucl-ex/0306021.
- [27] PHENIX Collaboration, S. S. Adler *et al.*, "High p_T charged hadron suppression in Au + Au collisions at √s_{NN} = 200 GeV", *Phys. Rev. C* 69 (2004) 034910, arXiv:nucl-ex/0308006.
- [28] **PHENIX** Collaboration, A. Adare *et al.*, "Suppression pattern of neutral pions at high transverse momentum in Au+Au collisions at $\sqrt{s_{NN}} = 200$ GeV and constraints on medium transport coefficients", *Phys. Rev. Lett.* **101** (2008) 232301, arXiv:0801.4020 [nucl-ex].
- [29] **STAR** Collaboration, C. Adler *et al.*, "Centrality dependence of high $p_{\rm T}$ hadron suppression in Au+Au collisions at $\sqrt{s_{\rm NN}} = 130$ GeV", *Phys. Rev. Lett.* **89** (2002) 202301, arXiv:nucl-ex/0206011.
- [30] STAR Collaboration, J. Adams *et al.*, "Transverse momentum and collision energy dependence of high p_T hadron suppression in Au+Au collisions at ultrarelativistic energies", *Phys. Rev. Lett.* 91 (2003) 172302, arXiv:nucl-ex/0305015.
- [31] **STAR** Collaboration, C. Adler *et al.*, "Disappearance of back-to-back high p_T hadron correlations in central Au+Au collisions at $\sqrt{s_{NN}} = 200$ GeV", *Phys. Rev. Lett.* **90** (2003) 082302, arXiv:nucl-ex/0210033.
- [32] STAR Collaboration, J. Adams *et al.*, "Evidence from d + Au measurements for final state suppression of high p_T hadrons in Au+Au collisions at RHIC", *Phys. Rev. Lett.* 91 (2003) 072304, arXiv:nucl-ex/0306024.
- [33] **STAR** Collaboration, J. Adams *et al.*, "Direct observation of dijets in central Au+Au collisions at $\sqrt{s_{\text{NN}}} = 200 \text{ GeV}$ ", *Phys. Rev. Lett.* **97** (2006) 162301, arXiv:nucl-ex/0604018.
- [34] JET Collaboration, K. M. Burke *et al.*, "Extracting the jet transport coefficient from jet quenching in high-energy heavy-ion collisions", *Phys. Rev. C* 90 (2014) 014909, arXiv:1312.5003 [nucl-th].
- [35] J. Casalderrey-Solana, D. C. Gulhan, J. G. Milhano, D. Pablos, and K. Rajagopal, "A Hybrid Strong/Weak Coupling Approach to Jet Quenching", JHEP 10 (2014) 019, arXiv:1405.3864 [hep-ph]. [Erratum: JHEP 09, 175 (2015)].
- [36] Y.-T. Chien, A. Emerman, Z.-B. Kang, G. Ovanesyan, and I. Vitev, "Jet Quenching from QCD Evolution", *Phys. Rev. D* 93 (2016) 074030, arXiv:1509.02936 [hep-ph].
- [37] C. Andrés, N. Armesto, M. Luzum, C. A. Salgado, and P. Zurita, "Energy versus centrality dependence of the jet quenching parameter *q̂* at RHIC and LHC: a new puzzle?", *Eur. Phys. J. C* 76 (2016) 475, arXiv:1606.04837 [hep-ph].
- [38] J. Noronha-Hostler, B. Betz, J. Noronha, and M. Gyulassy, "Event-by-event hydrodynamics + jet energy loss: A solution to the R_{AA} ⊗ v₂ puzzle", Phys. Rev. Lett. **116** (2016) 252301, arXiv:1602.03788 [nucl-th].
- [39] D. Zigic, I. Salom, J. Auvinen, M. Djordjevic, and M. Djordjevic, "DREENA-B framework: first predictions of R_{AA} and v₂ within dynamical energy loss formalism in evolving QCD medium", *Phys. Lett. B* **791** (2019) 236–241, arXiv:1805.04786 [nucl-th].
- [40] P. Ru, Z.-B. Kang, E. Wang, H. Xing, and B.-W. Zhang, "Global extraction of the jet transport coefficient in cold nuclear matter", *Phys. Rev. D* 103 (2021) L031901, arXiv:1907.11808 [hep-ph].

- [41] M. Xie, S.-Y. Wei, G.-Y. Qin, and H.-Z. Zhang, "Extracting jet transport coefficient via single hadron and dihadron productions in high-energy heavy-ion collisions", *Eur. Phys. J. C* 79 (2019) 589, arXiv:1901.04155 [hep-ph].
- [42] JETSCAPE Collaboration, S. Cao *et al.*, "Determining the jet transport coefficient q̂ from inclusive hadron suppression measurements using Bayesian parameter estimation", *Phys. Rev. C* 104 (2021) 024905, arXiv:2102.11337 [nucl-th].
- [43] R. Baier, "Jet quenching", Nucl. Phys. A 715 (2003) 209-218, arXiv:hep-ph/0209038.
- [44] H. Zhang, J. F. Owens, E. Wang, and X.-N. Wang, "Dihadron tomography of high-energy nuclear collisions in NLO pQCD", *Phys. Rev. Lett.* 98 (2007) 212301, arXiv:nucl-th/0701045.
- [45] T. Renk, "Biased showers: A common conceptual framework for the interpretation of high-p_T observables in heavy-ion collisions", *Phys. Rev. C* 88 (2013) 054902, arXiv:1212.0646 [hep-ph].
- [46] S. A. Bass, C. Gale, A. Majumder, C. Nonaka, G.-Y. Qin, T. Renk, and J. Ruppert, "Systematic Comparison of Jet Energy-Loss Schemes in a realistic hydrodynamic medium", *Phys. Rev. C* 79 (2009) 024901, arXiv:0808.0908 [nucl-th].
- [47] ALICE Collaboration, B. Abelev *et al.*, "Measurement of charged jet suppression in Pb–Pb collisions at $\sqrt{s_{\text{NN}}} = 2.76 \text{ TeV}$ ", *JHEP* **03** (2014) 013, arXiv:1311.0633 [nucl-ex].
- [48] ALICE Collaboration, J. Adam *et al.*, "Measurement of jet suppression in central Pb–Pb collisions at $\sqrt{s_{NN}} = 2.76$ TeV", *Phys. Lett. B* **746** (2015) 1–14, arXiv:1502.01689 [nucl-ex].
- [49] ALICE Collaboration, J. Adam *et al.*, "Measurement of charged jet production cross sections and nuclear modification in p–Pb collisions at $\sqrt{s_{\text{NN}}} = 5.02 \text{ TeV}$ ", *Phys. Lett. B* **749** (2015) 68–81, arXiv:1503.00681 [nucl-ex].
- [50] ALICE Collaboration, J. Adam *et al.*, "Measurement of jet quenching with semi-inclusive hadron-jet distributions in central Pb–Pb collisions at $\sqrt{s_{\text{NN}}} = 2.76$ TeV", *JHEP* **09** (2015) 170, arXiv:1506.03984 [nucl-ex].
- [51] ALICE Collaboration, J. Adam *et al.*, "Centrality dependence of charged jet production in p–Pb collisions at $\sqrt{s_{NN}} = 5.02$ TeV", *Eur. Phys. J. C* **76** (2016) 271, arXiv:1603.03402 [nucl-ex].
- [52] ALICE Collaboration, S. Acharya et al., "First measurement of jet mass in Pb-Pb and p-Pb collisions at the LHC", Phys. Lett. B 776 (2018) 249-264, arXiv:1702.00804 [nucl-ex].
- [53] ALICE Collaboration, S. Acharya *et al.*, "Constraints on jet quenching in p–Pb collisions at $\sqrt{s_{\text{NN}}} = 5.02$ TeV measured by the event-activity dependence of semi-inclusive hadron-jet distributions", *Phys. Lett. B* **783** (2018) 95–113, arXiv:1712.05603 [nucl-ex].
- [54] ALICE Collaboration, S. Acharya *et al.*, "Medium modification of the shape of small-radius jets in central Pb–Pb collisions at $\sqrt{s_{NN}} = 2.76 \text{ TeV}$ ", *JHEP* **10** (2018) 139, arXiv:1807.06854 [nucl-ex].
- [55] ALICE Collaboration, S. Acharya *et al.*, "Exploration of jet substructure using iterative declustering in pp and Pb–Pb collisions at LHC energies", *Phys. Lett. B* 802 (2020) 135227, arXiv:1905.02512 [nucl-ex].

- [56] ALICE Collaboration, S. Acharya *et al.*, "Measurement of charged jet cross section in pp collisions at $\sqrt{s} = 5.02$ TeV", *Phys. Rev. D* **100** (2019) 092004, arXiv:1905.02536 [nucl-ex].
- [57] **ATLAS** Collaboration, G. Aad *et al.*, "Observation of a Centrality-Dependent Dijet Asymmetry in Lead-Lead Collisions at $\sqrt{s_{NN}} = 2.77$ TeV with the ATLAS Detector at the LHC", *Phys. Rev. Lett.* **105** (2010) 252303, arXiv:1011.6182 [hep-ex].
- [58] **ATLAS** Collaboration, G. Aad *et al.*, "Measurement of the jet radius and transverse momentum dependence of inclusive jet suppression in lead-lead collisions at $\sqrt{s_{NN}} = 2.76$ TeV with the ATLAS detector", *Phys. Lett. B* **719** (2013) 220–241, arXiv:1208.1967 [hep-ex].
- [59] **ATLAS** Collaboration, G. Aad *et al.*, "Centrality and rapidity dependence of inclusive jet production in $\sqrt{s_{\text{NN}}} = 5.02$ TeV proton-lead collisions with the ATLAS detector", *Phys. Lett. B* **748** (2015) 392–413, arXiv:1412.4092 [hep-ex].
- [60] **ATLAS** Collaboration, G. Aad *et al.*, "Measurements of the Nuclear Modification Factor for Jets in Pb+Pb Collisions at $\sqrt{s_{NN}} = 2.76$ TeV with the ATLAS Detector", *Phys. Rev. Lett.* **114** (2015) 072302, arXiv:1411.2357 [hep-ex].
- [61] **ATLAS** Collaboration, M. Aaboud *et al.*, "Measurement of jet p_T correlations in Pb+Pb and pp collisions at $\sqrt{s_{NN}} = 2.76$ TeV with the ATLAS detector", *Phys. Lett. B* **774** (2017) 379–402, arXiv:1706.09363 [hep-ex].
- [62] ATLAS Collaboration, M. Aaboud *et al.*, "Measurement of photon-jet transverse momentum correlations in 5.02 TeV Pb + Pb and pp collisions with ATLAS", *Phys. Lett. B* 789 (2019) 167–190, arXiv:1809.07280 [nucl-ex].
- [63] **ATLAS** Collaboration, M. Aaboud *et al.*, "Measurement of the nuclear modification factor for inclusive jets in Pb+Pb collisions at $\sqrt{s_{NN}} = 5.02$ TeV with the ATLAS detector", *Phys. Lett. B* **790** (2019) 108–128, arXiv:1805.05635 [nucl-ex].
- [64] ATLAS Collaboration, G. Aad *et al.*, "Measurements of the suppression and correlations of dijets in Pb+Pb collisions at sNN=5.02 TeV", *Phys. Rev. C* 107 (2023) 054908, arXiv:2205.00682 [nucl-ex].
- [65] CMS Collaboration, S. Chatrchyan *et al.*, "Observation and studies of jet quenching in PbPb collisions at nucleon-nucleon center-of-mass energy = 2.76 TeV", *Phys. Rev. C* 84 (2011) 024906, arXiv:1102.1957 [nucl-ex].
- [66] **CMS** Collaboration, S. Chatrchyan *et al.*, "Studies of jet quenching using isolated-photon+jet correlations in PbPb and pp collisions at $\sqrt{s_{NN}} = 2.76$ TeV", *Phys. Lett. B* **718** (2013) 773–794, arXiv:1205.0206 [nucl-ex].
- [67] **CMS** Collaboration, S. Chatrchyan *et al.*, "Jet momentum dependence of jet quenching in PbPb collisions at $\sqrt{s_{NN}} = 2.76$ TeV", *Phys. Lett. B* **712** (2012) 176–197, arXiv:1202.5022 [nucl-ex].
- [68] **CMS** Collaboration, V. Khachatryan *et al.*, "Measurement of transverse momentum relative to dijet systems in PbPb and pp collisions at $\sqrt{s_{\text{NN}}} = 2.76 \text{ TeV}$ ", *JHEP* **01** (2016) 006, arXiv:1509.09029 [nucl-ex].
- [69] **CMS** Collaboration, V. Khachatryan *et al.*, "Measurement of inclusive jet cross sections in pp and PbPb collisions at $\sqrt{s_{\text{NN}}} = 2.76 \text{ TeV}$ ", *Phys. Rev. C* **96** (2017) 015202, arXiv:1609.05383 [nucl-ex].

- [70] **STAR** Collaboration, L. Adamczyk *et al.*, "Measurements of jet quenching with semi-inclusive hadron+jet distributions in Au+Au collisions at $\sqrt{s_{NN}} = 200 \text{ GeV}$ ", *Phys. Rev. C* **96** (2017) 024905, arXiv:1702.01108 [nucl-ex].
- [71] **STAR** Collaboration, J. Adam *et al.*, "Measurement of inclusive charged-particle jet production in Au + Au collisions at $\sqrt{s_{NN}} = 200 \text{ GeV}$ ", *Phys. Rev. C* **102** (2020) 054913, arXiv:2006.00582 [nucl-ex].
- [72] ALICE Collaboration, "Measurement of the radius dependence of charged-particle jet suppression in Pb–Pb collisions at $\sqrt{s_{\text{NN}}} = 5.02 \text{ TeV}$ ", arXiv:2303.00592 [nucl-ex].
- [73] J. Casalderrey-Solana, Z. Hulcher, G. Milhano, D. Pablos, and K. Rajagopal, "Simultaneous description of hadron and jet suppression in heavy-ion collisions", *Phys. Rev. C* 99 (2019) 051901, arXiv:1808.07386 [hep-ph].
- [74] JETSCAPE Collaboration, R. Ehlers, "Bayesian Analysis of QGP Jet Transport Using Multi-scale Modeling Applied to Inclusive Hadron and Reconstructed Jet Data", Acta Phys. Polon. Supp. 16 (2023) 62, arXiv:2208.07950 [hep-ph].
- [75] ALICE Collaboration, S. Acharya *et al.*, "Observation of medium-induced yield enhancement and acoplanarity broadening of low- p_T jets from measurements in pp and central Pb–Pb collisions at $\sqrt{s_{NN}} = 5.02$ TeV", https://cds.cern.ch/record/2868705. CERN-EP-2023-189.
- [76] L. Chen, G.-Y. Qin, S.-Y. Wei, B.-W. Xiao, and H.-Z. Zhang, "Probing Transverse Momentum Broadening via Dihadron and Hadron-jet Angular Correlations in Relativistic Heavy-ion Collisions", *Phys. Lett. B* 773 (2017) 672–676, arXiv:1607.01932 [hep-ph].
- [77] A. H. Mueller, B. Wu, B.-W. Xiao, and F. Yuan, "Probing Transverse Momentum Broadening in Heavy Ion Collisions", *Phys. Lett. B* **763** (2016) 208–212, arXiv:1604.04250 [hep-ph].
- [78] V. Vaidya and X. Yao, "Transverse momentum broadening of a jet in quark-gluon plasma: an open quantum system EFT", JHEP 10 (2020) 024, arXiv:2004.11403 [hep-ph].
- [79] F. D'Eramo, M. Lekaveckas, H. Liu, and K. Rajagopal, "Momentum Broadening in Weakly Coupled Quark-Gluon Plasma (with a view to finding the quasiparticles within liquid quark-gluon plasma)", JHEP 05 (2013) 031, arXiv:1211.1922 [hep-ph].
- [80] F. D'Eramo, K. Rajagopal, and Y. Yin, "Molière scattering in quark-gluon plasma: finding point-like scatterers in a liquid", JHEP 01 (2019) 172, arXiv:1808.03250 [hep-ph].
- [81] R. Kunnawalkam Elayavalli and K. C. Zapp, "Medium response in JEWEL and its impact on jet shape observables in heavy ion collisions", JHEP 07 (2017) 141, arXiv:1707.01539 [hep-ph].
- [82] JETSCAPE Collaboration, A. Kumar et al., "Inclusive jet and hadron suppression in a multistage approach", Phys. Rev. C 107 (2023) 034911, arXiv:2204.01163 [hep-ph].
- [83] J. Brewer, J. G. Milhano, and J. Thaler, "Sorting out quenched jets", Phys. Rev. Lett. 122 (2019) 222301, arXiv:1812.05111 [hep-ph].
- [84] Y.-L. Du, D. Pablos, and K. Tywoniuk, "Jet Tomography in Heavy-Ion Collisions with Deep Learning", Phys. Rev. Lett. 128 (2022) 012301, arXiv:2106.11271 [hep-ph].
- [85] ALICE Collaboration, K. Aamodt *et al.*, "The ALICE experiment at the CERN LHC", *JINST* 3 (2008) S08002.

- [86] ALICE Collaboration, B. Abelev et al., "Performance of the ALICE Experiment at the CERN LHC", Int. J. Mod. Phys. A 29 (2014) 1430044, arXiv:1402.4476 [nucl-ex].
- [87] ALICE Collaboration, K. Aamodt *et al.*, "Alignment of the ALICE Inner Tracking System with cosmic-ray tracks", JINST 5 (2010) P03003, arXiv:1001.0502 [physics.ins-det].
- [88] J. Alme et al., "The ALICE TPC, a large 3-dimensional tracking device with fast readout for ultra-high multiplicity events", Nuclear Instruments and Methods A 622 (2010) 316. http://dx.doi.org/10.1016/j.nima.2010.04.042.
- [89] ALICE Collaboration, E. Abbas et al., "Performance of the ALICE VZERO system", JINST 8 (2013) P10016, arXiv:1306.3130 [nucl-ex].
- [90] ALICE Collaboration, "Centrality determination in heavy ion collisions",. https://cds.cern.ch/record/2636623. ALICE-PUBLIC-2018-011.
- [91] http://fastjet.fr/repo/doxygen-3.1.3/.
- [92] M. Cacciari, G. P. Salam, and G. Soyez, "The anti-k_t jet clustering algorithm", JHEP 04 (2008) 063, arXiv:0802.1189 [hep-ph].
- [93] M. Cacciari and G. P. Salam, "Pileup subtraction using jet areas", Phys. Lett. B 659 (2008) 119-126, arXiv:0707.1378 [hep-ph].
- [94] M. Cacciari, G. P. Salam, and G. Soyez, "The Catchment Area of Jets", JHEP 04 (2008) 005, arXiv:0802.1188 [hep-ph].
- [95] **CMS** Collaboration, S. Chatrchyan *et al.*, "Measurement of the Underlying Event Activity in pp Collisions at $\sqrt{s} = 0.9$ and 7 TeV with the Novel Jet-Area/Median Approach", *JHEP* **08** (2012) 130, arXiv:1207.2392 [hep-ex].
- [96] D. de Florian, "Next-to-leading order QCD corrections to hadron+jet production in pp collisions at RHIC", *Phys. Rev. D* **79** (2009) 114014, arXiv:0904.4402 [hep-ph].
- [97] T. Sjöstrand et al., "An introduction to PYTHIA 8.2", Comput. Phys. Commun. 191 (2015) 159–177, arXiv:1410.3012 [hep-ph].
- [98] P. Skands, S. Carrazza, and J. Rojo, "Tuning PYTHIA 8.1: the Monash 2013 Tune", *Eur. Phys. J. C* 74 (2014) 3024, arXiv:1404.5630 [hep-ph].
- [99] R. Brun et al., GEANT: Detector Description and Simulation Tool; Oct 1994. CERN Program Library. CERN, Geneva, 1993. http://cds.cern.ch/record/1082634. Long Writeup W5013.
- [100] P. Nason, "A New method for combining NLO QCD with shower Monte Carlo algorithms", JHEP 11 (2004) 040, arXiv:hep-ph/0409146.
- [101] S. Frixione, P. Nason, and C. Oleari, "Matching NLO QCD computations with Parton Shower simulations: the POWHEG method", JHEP 11 (2007) 070, arXiv:0709.2092 [hep-ph].
- [102] S. Alioli, P. Nason, C. Oleari, and E. Re, "A general framework for implementing NLO calculations in shower Monte Carlo programs: the POWHEG BOX", JHEP 06 (2010) 043, arXiv:1002.2581 [hep-ph].
- [103] A. Buckley and D. Bakshi Gupta, "Powheg-Pythia matching scheme effects in NLO simulation of dijet events", arXiv:1608.03577 [hep-ph].

- [104] S. Dulat *et al.*, "New parton distribution functions from a global analysis of quantum chromodynamics", *Phys. Rev. D* 93 (2016) 033006, arXiv:1506.07443 [hep-ph].
- [105] S. Alioli, K. Hamilton, P. Nason, C. Oleari, and E. Re, "Jet pair production in POWHEG", JHEP 04 (2011) 081, arXiv:1012.3380 [hep-ph].
- [106] JETSCAPE Collaboration, A. Kumar *et al.*, "JETSCAPE framework: *p* + *p* results", *Phys. Rev. C* 102 (2020) 054906, arXiv:1910.05481 [nucl-th].
- [107] T. Sjostrand, S. Mrenna, and P. Z. Skands, "PYTHIA 6.4 Physics and Manual", JHEP 05 (2006) 026, arXiv:hep-ph/0603175.
- [108] J. H. Putschke et al., "The JETSCAPE framework", arXiv:1903.07706 [nucl-th].
- [109] A. Majumder, "Incorporating Space-Time Within Medium-Modified Jet Event Generators", *Phys. Rev. C* 88 (2013) 014909, arXiv:1301.5323 [nucl-th].
- [110] A. Majumder, "The in-medium scale evolution in jet modification", arXiv:0901.4516 [nucl-th].
- [111] Y. He, T. Luo, X.-N. Wang, and Y. Zhu, "Linear Boltzmann Transport for Jet Propagation in the Quark-Gluon Plasma: Elastic Processes and Medium Recoil", *Phys. Rev. C* 91 (2015) 054908, arXiv:1503.03313 [nucl-th]. [Erratum: Phys.Rev.C 97, 019902 (2018)].
- [112] X.-N. Wang and Y. Zhu, "Medium Modification of γ-jets in High-energy Heavy-ion Collisions", *Phys. Rev. Lett.* **111** (2013) 062301, arXiv:1302.5874 [hep-ph].
- [113] K. Zapp, G. Ingelman, J. Rathsman, J. Stachel, and U. A. Wiedemann, "A Monte Carlo Model for 'Jet Quenching", Eur. Phys. J. C 60 (2009) 617–632, arXiv:0804.3568 [hep-ph].
- [114] K. C. Zapp, "JEWEL 2.0.0: directions for use", Eur. Phys. J. C 74 (2014) 2762, arXiv:1311.0048 [hep-ph].
- [115] A. H. Mueller, B. Wu, B.-W. Xiao, and F. Yuan, "Medium Induced Transverse Momentum Broadening in Hard Processes", *Phys. Rev. D* 95 (2017) 034007, arXiv:1608.07339 [hep-ph].
- [116] ALICE Collaboration, S. Acharya *et al.*, "Transverse momentum spectra and nuclear modification factors of charged particles in pp, p–Pb and Pb–Pb collisions at the LHC", *JHEP* 11 (2018) 013, arXiv:1802.09145 [nucl-ex].
- [117] ALICE Collaboration, S. Acharya *et al.*, "Measurement of charged jet cross section in pp collisions at $\sqrt{s} = 5.02$ TeV", *Phys. Rev. D* 100 (2019) 092004, arXiv:1905.02536 [nucl-ex].
- [118] T. Adye, "Unfolding algorithms and tests using RooUnfold", in PHYSTAT 2011, pp. 313–318. CERN, Geneva, 2011. arXiv:1105.1160 [physics.data-an].
- [119] A. Hocker and V. Kartvelishvili, "SVD approach to data unfolding", Nucl. Instrum. Meth. A 372 (1996) 469–481, arXiv:hep-ph/9509307 [hep-ph].
- [120] K. C. Zapp, F. Krauss, and U. A. Wiedemann, "A perturbative framework for jet quenching", *JHEP* 03 (2013) 080, arXiv:1212.1599 [hep-ph].
- [121] G. Soyez, "A Simple description of jet cross-section ratios", Phys. Lett. B 698 (2011) 59–62, arXiv:1101.2665 [hep-ph].

- [122] ALICE Collaboration, B. Abelev *et al.*, "Measurement of the inclusive differential jet cross section in pp collisions at $\sqrt{s} = 2.76$ TeV", *Phys. Lett. B* **722** (2013) 262–272, arXiv:1301.3475 [nucl-ex].
- [123] M. Dasgupta, F. Dreyer, G. P. Salam, and G. Soyez, "Small-radius jets to all orders in QCD", JHEP 04 (2015) 039, arXiv:1411.5182 [hep-ph].
- [124] **CMS** Collaboration, S. Chatrchyan *et al.*, "Measurement of the Ratio of Inclusive Jet Cross Sections using the Anti- k_T Algorithm with Radius Parameters R = 0.5 and 0.7 in pp Collisions at $\sqrt{s} = 7$ TeV", *Phys. Rev. D* **90** (2014) 072006, arXiv:1406.0324 [hep-ex].
- [125] M. Dasgupta, F. A. Dreyer, G. P. Salam, and G. Soyez, "Inclusive jet spectrum for small-radius jets", JHEP 06 (2016) 057, arXiv:1602.01110 [hep-ph].
- [126] ALICE Collaboration, S. Acharya *et al.*, "Multiplicity dependence of charged-particle jet production in pp collisions at $\sqrt{s} = 13$ TeV", *Eur. Phys. J. C* 82 (2022) 514, arXiv:2202.01548 [nucl-ex].
- [127] J. Casalderrey-Solana, G. Milhano, D. Pablos, and K. Rajagopal, "Modification of Jet Substructure in Heavy Ion Collisions as a Probe of the Resolution Length of Quark-Gluon Plasma", JHEP 01 (2020) 044, arXiv:1907.11248 [hep-ph].

A The ALICE Collaboration

S. Acharya 126, D. Adamová 186, G. Aglieri Rinella 133, M. Agnello 130, N. Agrawal 151, Z. Ahammed 134, S. Ahmad¹⁶, S.U. Ahn ⁶ ⁷¹, I. Ahuja ⁶ ³⁸, A. Akindinov ⁶ ¹⁴², M. Al-Turany ⁶ ⁹⁷, D. Aleksandrov ⁶ ¹⁴², B. Alessandro ⁶ ⁵⁶, H.M. Alfanda ⁶ ⁶, R. Alfaro Molina ⁶ ⁶⁷, B. Ali ⁶ ¹⁶, A. Alici ⁶ ²⁶, N. Alizadehvandchali 0115 , A. Alkin 33 , J. Alme 021 , G. Alocco 52 , T. Alt 64 , A.R. Altamura 50 , I. Altsybeev 95 , M.N. Anaam 6 , C. Andrei 646 , N. Andreou 114 , A. Andronic 137 , V. Anguelov 94 , F. Antinori 6⁵⁴, P. Antonioli ⁵¹, N. Apadula ⁷⁴, L. Aphecetche ¹⁰³, H. Appelshäuser ⁶⁴, C. Arata ⁷³, S. Arcelli 10²⁶, M. Aresti 10²³, R. Arnaldi 10⁵⁶, J.G.M.C.A. Arneiro 110, I.C. Arsene 10²⁰, M. Arslandok 139, A. Augustinus ³³, R. Averbeck ⁹⁷, M.D. Azmi¹⁶, H. Baba¹²³, A. Badalà ⁵³, J. Bae ¹⁰⁴, Y.W. Baek ⁴¹, X. Bai 119 , R. Bailhache 64 , Y. Bailung 48 , A. Balbino 30 , A. Baldisseri 129 , B. Balis 2 , D. Banerjee 64 , Z. Banoo (9⁹¹, R. Barbera (9²⁷, F. Barile (9³², L. Barioglio (9⁹⁵, M. Barlou⁷⁸, B. Barman⁴², G.G. Barnaföldi (9¹³⁸, L.S. Barnby 6⁸⁵, V. Barret 6¹²⁶, L. Barreto 6¹¹⁰, C. Bartels 6¹¹⁸, K. Barth 6³³, E. Bartsch 6⁶⁴, N. Bastid 6¹²⁶, L.S. Barloy & T., V. Barlet & T., L. Barleto & T., C. Barleto & T., K. Barlo & S., E. Barlsch & T., N. Bastid & T., S. Basulo ⁷⁵, G. Batigne ¹⁰³, D. Battistini ⁹⁵, B. Batyunya ¹⁴³, D. Bauri⁴⁷, J.L. Bazo Alba ¹⁰¹, I.G. Bearden ⁸³, C. Beattie ¹³⁹, P. Becht ⁹⁷, D. Behera ⁴⁸, I. Belikov ¹²⁸, A.D.C. Bell Hechavarria ¹³⁷, F. Bellini ²⁶, R. Bellwied ¹¹⁵, S. Belokurova ¹⁴², Y.A.V. Beltran ⁴⁵, G. Bencedi ¹³⁸, S. Beole ²⁵, Y. Berdnikov ¹⁴², A. Berdnikova ⁹⁴, L. Bergmann ⁹⁴, M.G. Besoiu ⁶³, L. Betev ³³, P.P. Bhaduri ⁹¹³⁴, Y. Berdnikov (142), A. Berdnikova (94), L. Bergmann (94), M.G. Besoiu (953), L. Betev (953), P.P. Bhaduri (154), A. Bhasin (91), M.A. Bhat (4, B. Bhattacharjee (12), L. Bianchi (12), N. Bianchi (13), J. Bielčík (13), J. Bielčíková (14), M.B. Bliatacharjee (12), A. Bilandzic (15), G. Biro (13), S. Biswas (14), N. Bize (10), J.T. Blair (10), D. Blau (142), M.B. Blidaru (12), N. Bluhme³⁹, C. Blume (14), G. Boca (12), F. Bock (10), T. Bodova (14), A. Bogdanov¹⁴², S. Boi (12), J. Bok (15), L. Boldizsár (13), M. Bombara (13), F. Bock (14), S. Boi (12), J. Bok (14), S. Borissov (14), A.G. Borquez Carcamo (14), M. Brost (13), E. Botta (12), Y.E.M. Bouziani (14), L. Bratrud (14), P. Braun-Munzinger (14), M. Bregant (11), M. Broz (13), F. Botta (12), Y.E.M. Bouziani (14), M.D. Buckland (14), D. Budnikov (14), H. Buesching (14), S. Bufalino (10), P. Buhler (10), P. Buhler (10), P. Buhler (10), P. Buhler (14), P. Buhler N. Burmasov (142, Z. Buthelezi (68,122, A. Bylinkin (21, S.A. Bysiak¹⁰⁷, M. Cai (6, H. Caines (139, 139)) A. Caliva ²⁹, E. Calvo Villar ¹⁰¹, J.M.M. Camacho ¹⁰⁹, P. Camerini ²⁴, F.D.M. Canedo ¹¹⁰, M. Carabas ()¹²⁵, A.A. Carballo ()³³, F. Carnesecchi ()³³, R. Caron ()¹²⁷, L.A.D. Carvalho ()¹¹⁰, J. Castillo D.D. Chinellato (111, E.S. Chizzali (1,95, J. Cho (58, S. Cho (58, P. Chochula (33, D. Choudhury)), J. Choudhury), J. Choudhury, P. Christakoglou ⁶⁸⁴, C.H. Christensen ⁸³, P. Christiansen ⁶⁷⁵, T. Chujo ⁶¹²⁴, M. Ciacco ⁶³⁰, C. Cicalo ⁵², F. Cindolo ⁵¹, M.R. Ciupek⁹⁷, G. Clai^{II,51}, F. Colamaria ⁵⁰, J.S. Colburn¹⁰⁰, D. Colella ^{96,32}, M. Colocci ^{© 26}, M. Concas ^{© III,33}, G. Conesa Balbastre ^{© 73}, Z. Conesa del Valle ^{© 130}, G. Contin ^{© 24}, J.G. Contreras ³⁶, M.L. Coquet ¹²⁹, P. Cortese ^{132,56}, M.R. Cosentino ¹¹², F. Costa ³³, S. Costanza ^{22,55}, C. Cot ¹³⁰, J. Crkovská ⁹⁴, P. Crochet ¹²⁶, R. Cruz-Torres ⁷⁴, P. Cui ⁶, A. Dainese ⁵⁴, M.C. Danisch ⁹⁴, A. Danu ⁶³, P. Das ⁸⁰, P. Das ⁶⁴, S. Das ⁶⁴, A.R. Dash ⁶¹³⁷, S. Dash ⁶⁴⁷, R.M.H. David⁴⁵, A. De Caro ²⁹, G. de Cataldo ⁵⁰, J. de Cuveland³⁹, A. De Falco ²³, D. De Gruttola ²⁹, J. D. M. J. Chenge, ¹²⁰, C. Contest ¹²⁰, C. Contest ¹²¹, S. Dash ⁶⁴⁷, R.M.H. David⁴⁵, A. De Caro ²⁹, G. de Cataldo ⁵⁰, J. de Cuveland³⁹, A. De Falco ²³, D. De Gruttola ²⁹, J. D. M. J. Chenge, ¹²⁰, C. Contest ¹²⁰, C. Contest ¹²¹, C. Contest ¹²², C. Contest ¹²², S. Dash ⁶⁴⁷, R.M.H. David⁴⁵, A. De Caro ²⁹, G. de Cataldo ⁵⁰, J. de Cuveland³⁹, A. De Falco ²³, D. De Gruttola ²⁹, ²⁰, C. Contest ¹²³, C. Contest ¹²³, C. Contest ¹²³, C. Contest ²⁰, C. Contest ¹²⁰, C. Contest ¹²⁰, C. Contest ¹²⁰, C. Contest ¹²⁰, C. Contest ¹²¹, C. Contest ¹²¹, C. Contest ¹²², C. Contest ¹²², C. Contest ¹²², C. Contest ¹²³, C. Contest ¹²³, C. Contest ¹²³, C. Contest ¹²⁴, C. Contest ¹²⁵, C. Contest ¹²⁶, C. Contest ¹²⁷, C. Contest ¹²⁸, C. Contest ¹²⁸, C. Contest ¹²⁸, C. Contest ¹²⁸, C. Contest ¹²⁹, C. Contest ¹ N. De Marco 10⁵⁶, C. De Martin 10²⁴, S. De Pasquale 10²⁹, R. Deb 10¹³³, R. Del Grande 10⁹⁵, L. Dello Stritto 10²⁹, W. Deng ⁶, P. Dhankher ¹⁹, D. Di Bari ³², A. Di Mauro ³³, B. Diab ¹²⁹, R.A. Diaz ^{143,7}, T. Dietel ¹¹³, Y. Ding 6, J. Ditzel 64, R. Divià 33, D.U. Dixit 19, Ø. Djuvsland²¹, U. Dmitrieva 142, A. Dobrin 63, B. Dönigus ⁶⁶⁴, J.M. Dubinski ¹³⁵, A. Dubla ⁹⁷, S. Dudi ⁹⁹, P. Dupieux ¹²⁶, M. Durkac¹⁰⁶, N. Dzalaiova¹³, T.M. Eder (137), R.J. Ehlers (174), F. Eisenhut (16), R. Ejima⁹², D. Elia (157), B. Erazmus (100), F. Ercolessi © ²⁶, B. Espagnon © ¹³⁰, G. Eulisse © ³³, D. Evans © ¹⁰⁰, S. Evdokimov © ¹⁴², L. Fabbietti © ⁹⁵, M. Faggin © ²⁸, J. Faivre © ⁷³, F. Fan © ⁶, W. Fan © ⁷⁴, A. Fantoni © ⁴⁹, M. Fasel © ⁸⁷, A. Feliciello © ⁵⁶, G. Feofilov © ¹⁴², A. Fernández Téllez © ⁴⁵, L. Ferrandi © ¹¹⁰, M.B. Ferrer © ³³, A. Ferrero © ¹²⁹, C. Ferrero © ⁵⁶, A. Ferretti [©] ²⁵, V.J.G. Feuillard [©] ⁹⁴, V. Filova [©] ³⁶, D. Finogeev [©] ¹⁴², F.M. Fionda [©] ⁵², E. Flatland ³³, F. Flor [©] ¹¹⁵, A.N. Flores [©] ¹⁰⁸, S. Foertsch [©] ⁶⁸, I. Fokin [©] ⁹⁴, S. Fokin [©] ¹⁴², E. Fragiacomo [©] ⁵⁷, E. Frajna [©] ¹³⁸, U. Fuchs [©] ³³, N. Funicello [©] ²⁹, C. Furget [©] ⁷³, A. Furs [©] ¹⁴², T. Fusayasu [©] ⁹⁸, J.J. Gaardhøje [©] ⁸³, M. Gagliardi ^{© 25}, A.M. Gago ^{© 101}, T. Gahlaut⁴⁷, C.D. Galvan ^{© 109}, D.R. Gangadharan ^{© 115}, P. Ganoti ^{© 78}, C. Garabatos 97 , A.T. Garcia 130 , J.R.A. Garcia 945 , E. Garcia-Solis 99 , C. Gargiulo 33 , P. Gasik 97 , A. Gautam 117 , M.B. Gay Ducati 66 , M. Germain 103 , A. Ghimouz¹²⁴, C. Ghosh¹³⁴, M. Giacalone 51 , G. Gioachin 30 , P. Giubellino 97,56 , P. Giubilato 28 , A.M.C. Glaenzer 129 , P. Glässel 94 , E. Glimos 121 , D.J.Q. Goh⁷⁶, V. Gonzalez ¹³⁶, P. Gordeev¹⁴², M. Gorgon ², K. Goswami ⁴⁸, S. Gotovac³⁴, V. Grabski ⁶⁷, L.K. Graczykowski 135, E. Grecka 16, A. Grelli 159, C. Grigoras 133, V. Grigoriev 142, S. Grigoryan 143,1, F. Grosa ³³, J.F. Grosse-Oetringhaus ³³, R. Grosso ⁹⁷, D. Grund ³⁶, N.A. Grunwald⁹⁴, G.G. Guardiano 111, R. Guernane 73, M. Guilbaud 103, K. Gulbrandsen 83, T. Gündem 64, T. Gunji 123,

W. Guo ⁶, A. Gupta ⁹¹, R. Gupta ⁹¹, R. Gupta ⁴⁸, S.P. Guzman ⁴⁵, K. Gwizdziel ¹³⁵, L. Gyulai ¹³⁸, C. Hadjidakis ()¹³⁰, F.U. Haider ()⁹¹, S. Haidlova ()³⁶, H. Hamagaki ()⁷⁶, A. Hamdi ()⁷⁴, Y. Han ()¹⁴⁰, B.G. Hanley (136, R. Hannigan (108, J. Hansen (175, M.R. Haque (135, J.W. Harris (139, A. Harton (199) H. Hassan ¹¹⁶, D. Hatzifotiadou ⁵¹, P. Hauer ⁴³, L.B. Havener ¹³⁹, S.T. Heckel ⁹⁵, E. Hellbär ⁹⁷, H. Helstrup ⁽⁶⁾ ³⁵, M. Hemmer ⁽⁶⁾ ⁶⁴, T. Herman ⁽⁶⁾ ³⁶, G. Herrera Corral ⁽⁶⁾ ⁸, F. Herrmann ⁽¹⁾ ¹²⁷, S. Herrmann ⁽⁶⁾ ¹²⁷, K.F. Hetland ³⁵, B. Heybeck ⁶⁴, H. Hillemanns ³³, B. Hippolyte ¹²⁸, F.W. Hoffmann ⁷⁰, B. Hofman ⁵⁹, G.H. Hong ¹⁴⁰, M. Horst ⁹⁵, A. Horzyk², Y. Hou ⁶, P. Hristov ³³, C. Hughes ¹²¹, P. Huhn⁶⁴, G.H. Hong ¹⁰, M. Horst ¹⁰, A. Horzyk⁻, Y. Hold ¹, P. Hilstov ¹⁰, C. Hugnes ¹⁰, P. Hunn⁻¹, L.M. Huhta ¹¹⁶, T.J. Humanic ⁸⁸, A. Hutson ¹¹⁵, D. Hutter ³⁹, R. Ilkaev¹⁴², H. Ilyas ¹⁴, M. Inaba ¹²⁴, G.M. Innocenti ³³, M. Ippolitov ¹⁴², A. Isakov ^{84,86}, T. Isidori ¹¹⁷, M.S. Islam ⁹⁹, M. Ivanov ⁹⁷, M. Ivanov¹³, V. Ivanov ¹⁴², K.E. Iversen ⁷⁵, M. Jablonski ², B. Jacak ⁷⁴, N. Jacazio ²⁶, P.M. Jacobs ⁷⁴, S. Jadlovska¹⁰⁶, J. Jadlovsky¹⁰⁶, S. Jaelani ⁸², C. Jahnke ¹¹⁰, M.J. Jakubowska ¹³⁵, M.A. Janik ¹³⁵, T. Janson⁷⁰, S. Ji ⁶ ¹⁷, S. Jia ⁶ ¹⁰, A.A.P. Jimenez ⁶⁵, F. Jonas ⁶⁸⁷, D.M. Jones ⁶¹¹⁸, J.M. Jowett ^{633,97}, J. Jung ⁶⁶⁴, M. Jung ⁶⁶⁴, A. Junique ⁶³³, A. Jusko ⁶¹⁰⁰, M.J. Kabus ^{633,135}, J. Kaewjai¹⁰⁵, P. Kalinak ⁶⁶⁰, A.S. Kalteyer ¹⁹⁷, A. Kalweit ³³, V. Kaplin ¹⁴², A. Karasu Uysal ⁷², D. Karatovic ⁸⁹, O. Karavichev ¹⁴², A.S. Kaiteyer 6⁷⁷, A. Kaiweit 6¹⁰, V. Kapin 6¹¹², A. Karasu Uysal 6¹², D. Karatovic 6¹⁰, O. Karavichev 6 T. Karavicheva 6¹⁴², P. Karczmarczyk 6¹³⁵, E. Karpechev 6¹⁴², U. Kebschull 6⁷⁰, R. Keidel 6¹⁴¹, D.L.D. Keijdener⁵⁹, M. Keil 6³³, B. Ketzer 6⁴³, S.S. Khade 6⁴⁸, A.M. Khan 6¹¹⁹, S. Khan 6¹⁶, A. Khanzadeev 6¹⁴², Y. Kharlov 6¹⁴², A. Khatun 6¹¹⁷, A. Khuntia 6³⁶, B. Kileng 6³⁵, B. Kim 6¹⁰⁴, C. Kim 6¹⁷, D.J. Kim 6¹¹⁶, E.J. Kim 6⁶⁹, J. Kim 6¹⁴⁰, J.S. Kim 6⁴¹, J. Kim 6⁵⁸, J. Kim 6⁶⁹, M. Kim 6¹⁹, S. Kim 6¹⁸, T. Kim 6¹⁴⁰, K. Kimura 6⁹², S. Kirsch 6⁶⁴, I. Kisel 6³⁹, S. Kiselev 6¹⁴², A. Kisiel 6¹³⁵, J.P. Kitowski ¹, J.L. Klay ¹, J. Klein ³³, S. Klein ¹⁷⁴, C. Klein-Bösing ¹³⁷, M. Kleiner ⁶⁴, T. Klemenz ⁹⁵, A. Kluge ³³, A.G. Knospe ¹¹⁵, C. Kobdaj ¹⁰⁵, T. Kollegger⁹⁷, A. Kondratyev ¹⁴³, N. Kondratyeva ¹⁴², E. Kondratyuk ¹⁴², J. Konig ⁶⁴, S.A. Konigstorfer ⁹⁵, P.J. Konopka ³³, G. Kornakov (135, S.D. Koryciak (2, A. Kotliarov (187, V. Kovalenko (142, M. Kowalski (10)), M. Kowalski (10), V. Kozhuharov (* 7, 3.D. Koryciak (* 7, A. Kornarov (* 7, V. Kovatchkov (* 7, M. Kowalski (* 7, 7) V. Kozhuharov (* 7, 1. Králik (* 60, A. Kravčáková (* 38, L. Krcal (* 33,39, M. Krivda (* 100,60, F. Krizek (* 86, K. Krizkova Gajdosova (* 33, M. Kroesen (* 94, M. Krüger (* 64, D.M. Krupova (* 36, E. Kryshen (* 142, V. Kučera (* 58, C. Kuhn (* 128, P.G. Kuijer (* 84, T. Kumaoka¹²⁴, D. Kumar¹³⁴, L. Kumar (* 90, N. Kumar⁹⁰, N. Ku S. Kumar ³², S. Kundu ³³, P. Kurashvili ⁷⁹, A. Kurepin ¹⁴², A.B. Kurepin ¹⁴², A. Kuryakin ¹⁴², S. Kushpil 6 V. Kuskov¹⁴², M.J. Kweon 58 , Y. Kwon 140 , S.L. La Pointe 39 , P. La Rocca 927 , A. Lakrathok¹⁰⁵, M. Lamanna ¹⁰³³, R. Langoy ¹²⁰, P. Larionov ¹³³, E. Laudi ¹³³, L. Lautner ^{133,95}, R. Lavicka 102, R. Lea 133,55, H. Lee 114, I. Legrand 146, G. Legras 137, J. Lehrbach 139, T.M. Lelek², R. Lavicka \bullet , R. Lea \bullet , P. I. Lee \bullet , R. Legrand \bullet , O. Legras \bullet , J. Lembach \bullet , R.M. Leek , R.C. Lemmon \bullet ⁸⁵, I. León Monzón \bullet ¹⁰⁹, M.M. Lesch \bullet ⁹⁵, E.D. Lesser \bullet ¹⁹, P. Lévai \bullet ¹³⁸, X. Li¹⁰, J. Lien \bullet ¹²⁰, R. Lietava \bullet ¹⁰⁰, I. Likmeta \bullet ¹¹⁵, B. Lim \bullet ²⁵, S.H. Lim \bullet ¹⁷, V. Lindenstruth \bullet ³⁹, A. Lindner⁴⁶, C. Lippmann \bullet ⁹⁷, D.H. Liu \bullet ⁶, J. Liu \bullet ¹¹⁸, G.S.S. Liveraro \bullet ¹¹¹, I.M. Lofnes \bullet ²¹, C. Loizides \bullet ⁸⁷, S. Lokos ¹⁰⁷, J. Lomker ⁵⁹, P. Loncar ³⁴, X. Lopez ¹²⁶, E. López Torres ⁷, P. Lu ^{97,119}, F.V. Lugo ⁶⁷, J.R. Luhder (a) ¹³⁷, M. Lunardon (a) ²⁸, G. Luparello (b) ⁵⁷, Y.G. Ma (b) ⁴⁰, M. Mager (b) ³³, A. Maire (b) ¹²⁸. M.V. Makariev ⁽³⁷⁾, M. Malaev ⁽³¹⁴²⁾, G. Malfattore ⁽³²⁶⁾, N.M. Malik ⁽³⁹¹⁾, Q.W. Malik²⁰, S.K. Malik ⁽³⁹¹⁾, L. Malinina ¹⁰ VI,143, D. Mallick ^{130,80}, N. Mallick ¹⁴⁸, G. Mandaglio ^{31,53}, S.K. Mandal ¹⁷⁹, V. Manko ¹⁴², F. Manso 126, V. Manzari 50, Y. Mao 6, R.W. Marcjan 2, G.V. Margagliotti 24, A. Margotti 51, A. Marín © ⁹⁷, C. Markert © ¹⁰⁸, P. Martinengo © ³³, M.I. Martínez © ⁴⁵, G. Martínez García © ¹⁰³, M.P.P. Martins © ¹¹⁰, S. Masciocchi © ⁹⁷, M. Masera © ²⁵, A. Masoni © ⁵², L. Massacrier © ¹³⁰, O. Massen © ⁵⁹, A. Mastroserio © ^{131,50}, O. Matonoha © ⁷⁵, S. Mattiazzo © ²⁸, A. Matyja © ¹⁰⁷, C. Mayer © ¹⁰⁷, A.L. Mazuecos 133, F. Mazzaschi 125, M. Mazzilli 133, J.E. Mdhluli 122, Y. Melikyan 144, A. Menchaca-Rocha 67 , J.E.M. Mendez 65 , E. Meninno 102,29 , A.S. Menon 115 , M. Meres 13 , S. Mhlanga^{113,68}, Y. Miake¹²⁴, L. Micheletti $^{\circ}$ ³³, D.L. Mihaylov $^{\circ}$ ⁹⁵, K. Mikhaylov $^{\circ}$ ^{143,142}, A.N. Mishra $^{\circ}$ ¹³⁸, D. Miśkowiec 097 , A. Modak 04 , B. Mohanty⁸⁰, M. Mohisin Khan^{IV,16}, M.A. Molander 044 , S. Monira 0135 , C. Mordasini 116 , D.A. Moreira De Godoy 137 , I. Morozov 142 , A. Morsch 33 , T. Mrnjavac 33 , V. Muccifora 49 , S. Muhuri 134 , J.D. Mulligan 74 , A. Mulliri 23 , M.G. Munhoz 110 , R.H. Munzer 64 , H. Murakami 123 , S. Murray 113 , L. Musa 33 , J. Musinsky 60 , J.W. Myrcha 135 , B. Naik 122 , A.I. Nambrath () 19, B.K. Nandi () 47, R. Nania () 51, E. Nappi () 50, A.F. Nassirpour () 18, A. Nath () 94, C. Nattrass ^(b)¹²¹, M.N. Naydenov ^(b)³⁷, A. Neagu²⁰, A. Negru¹²⁵, E. Nekrasova¹⁴², L. Nellen ^(b)⁶⁵, R. Nepeivoda ⁶⁷⁵, S. Nese ⁶²⁰, G. Neskovic ³⁹, N. Nicassio ⁵⁰, B.S. Nielsen ⁸³, E.G. Nielsen ⁸³, S. Nikolaev $^{\circ}$ ¹⁴², S. Nikulin $^{\circ}$ ¹⁴², V. Nikulin $^{\circ}$ ¹⁴², F. Noferini $^{\circ}$ ⁵¹, S. Noh $^{\circ}$ ¹², P. Nomokonov $^{\circ}$ ¹⁴³, J. Norman $^{\circ}$ ¹¹⁸, N. Novitzky $^{\circ}$ ⁸⁷, P. Nowakowski $^{\circ}$ ¹³⁵, A. Nyanin $^{\circ}$ ¹⁴², J. Nystrand $^{\circ}$ ²¹, M. Ogino $^{\circ}$ ⁷⁶, S. Oh (b ¹⁸, A. Ohlson (b ⁷⁵, V.A. Okorokov (b ¹⁴², J. Oleniacz (b ¹³⁵, A.C. Oliveira Da Silva (b ¹²¹, A. Onnerstad (b ¹¹⁶, C. Oppedisano (b ⁵⁶, A. Ortiz Velasquez (b ⁶⁵, J. Otwinowski (b ¹⁰⁷, M. Oya⁹², K. Oyama (b ⁷⁶, Y. Pachmayer (b ⁹⁴, S. Padhan (b ⁴⁷, D. Pagano (b ^{133,55}, G. Paić (b ⁶⁵, A. Palasciano (b ⁵⁰, S. Panebianco (b ¹²⁹,

H. Park ¹²⁴, H. Park ¹⁰⁴, J. Park ⁵⁸, J.E. Parkkila ³³, Y. Patley ⁴⁷, R.N. Patra⁹¹, B. Paul ²³, H. Pei ⁶, T. Peitzmann ⁵⁹, X. Peng ¹¹, M. Pennisi ²⁵, S. Perciballi ²⁵, D. Peresunko ¹⁴², G.M. Perez ⁷, Y. Pestov¹⁴², V. Petrov © ¹⁴², M. Petrovici © ⁴⁶, R.P. Pezzi © ^{103,66}, S. Piano © ⁵⁷, M. Pikna © ¹³, P. Pillot © ¹⁰³, O. Pinazza (51,33, L. Pinsky¹¹⁵, C. Pinto (59, S. Pisano (54), M. Płoskoń (574, M. Planinic⁸⁹, F. Pliquett⁶⁴, M.G. Poghosyan ⁶⁸⁷, B. Polichtchouk ⁶¹⁴², S. Politano ⁶³⁰, N. Poljak ⁶⁸⁹, A. Pop ⁶⁴⁶, S. Porteboeuf-Houssais ¹²⁶, V. Pozdniakov ¹⁴³, I.Y. Pozos ⁴⁵, K.K. Pradhan ⁴⁸, S.K. Prasad ⁴, S. Proteocent-floussais , v. Pozulitakov , i. f. Pozos , K.K. Pradnan , S.K. Prasad , S.K. Prasad , S. Prasad , S. Prasad , K.K. Pradnan , S.K. Prasad , S. Prasad , S. Prasad , R. Preghenella , F. Prino , S. C.A. Pruneau , I. S. Pucillo , S. Pucillo , M. Puccio , S. Pucillo , S. Qiu , K. L. Quaglia , S. Pucillo , A. Rai , M. Puccio , S. Qiu , K. K. Prasad , K. Prasad , K. Prasad , N. Puccio , S. Pucillo , S. Qiu , K. K. Prasad , S. Pucillo , A. Rai , N. Puccio , S. Pucillo , S. Qiu , K. K. Prasad , K. Prasad , K. Prasad , N. Puccio , S. Pucillo , N. Puccio , S. Pucillo , S. Qiu , K. Ramello , S. Qiu , K. Ramello , S. Qiu , K. K. Prasad , K. Prasad , N. Puccio , S. Pucillo , S. Qiu , K. Ramello , S. Qiu , S. Rasan , K. Ramie, S. A. Ramello , S. Qiu , K. Ramello , S. Qiu , S. Rasan , K. Ramello , S. Qiu , K. Ramello , S. Qiu , K. Ramello , S. Qiu , K. Ramello , S. Rasan , K. Ramello , S. Qiu , S. Rasan , K. Ramello , S. Qiu , S. Rasan , S. Pucillo , S. Qiu , S. Rasan , S. Pucillo , S. Qiu , S. Rasan , S. Pucillo , S. Qiu , S. Rasan , S. Pucillo , S. Qiu , S. Rasan , S. Pucillo , S. Qiu , S. Rasan , S. Pucillo , S. Qiu , S. Rasan , S. Pucillo , S. Qiu , S. Pucillo , S. Qiu , S. Rasan , S. Pucillo , S. Qiu , S. Pucillo , S. Qiu , S. Rasan , S. Pucillo , S. Qiu , S. Rasan , S. Pucillo , S. Qiu , S. Rasan , S. Pucillo , S. Qiu , S. Rasan , S. Pucillo , S. Qiu , Z. Rescakova³⁸, K. Reygers ¹⁴², A. Riabov ¹⁴², V. Riabov ¹⁴², R. Ricci ²⁹, M. Richter ²⁰, A.A. Riedel ⁹⁵, W. Riegler ³³, A.G. Riffero ²⁵, C. Ristea ⁶³, M.V. Rodriguez ³³, M. Rodríguez Cahuantzi 45 , K. Røed 20 , R. Rogalev 142 , E. Rogochaya 143 , T.S. Rogoschinski 64 , D. Rohr 33 , Candanizi © ¹, K. Kogalev © ¹, E. Kogachaya © ¹, I.S. Kogoschinski © ¹, D. Kohr © ², D. Röhrich © ²¹, P.F. Rojas⁴⁵, S. Rojas Torres © ³⁶, P.S. Rokita © ¹³⁵, G. Romanenko © ²⁶, F. Ronchetti © ⁴⁹, A. Rosano © ^{31,53}, E.D. Rosas⁶⁵, K. Roslon © ¹³⁵, A. Rossi © ⁵⁴, A. Roy © ⁴⁸, S. Roy © ⁴⁷, N. Rubini © ²⁶, D. Ruggiano © ¹³⁵, R. Rui © ²⁴, P.G. Russek © ², R. Russo © ⁸⁴, A. Rustamov © ⁸¹, E. Ryabinkin © ¹⁴², Y. Ryabov © ¹⁴², A. Rybicki © ¹⁰⁷, H. Rytkonen © ¹¹⁶, J. Ryu © ¹⁷, W. Rzesa © ¹³⁵, O.A.M. Saarimaki © ⁴⁴, S. Sadhu © ³², S. Sadovsky © ¹⁴², J. Saetre © ²¹, K. Šafařík © ³⁶, P. Saha⁴², S.K. Saha © ⁴, S. Saha © ⁸⁰, B. Sahoo (a 47, B. Sahoo (a 48, R. Sahoo (a 48, S. Sahoo (a 48, D. Sahu (a 48, P.K. Sahu (a 61, J. Saini (a 134, b 134)))) K. Sajdakova³⁸, S. Sakai ¹²⁴, M.P. Salvan ⁹⁷, S. Sambyal ⁹¹, D. Samitz ¹⁰², I. Sanna ^{33,95}, T.B. Saramela¹¹⁰, P. Sarma ⁶ ⁴², V. Sarritzu ⁶ ²³, V.M. Sarti ⁶ ⁹⁵, M.H.P. Sas ⁶ ³³, S. Sawan⁸⁰, J. Schambach ⁶ ⁸⁷, H.S. Scheid ⁶⁴, C. Schiaua ⁶⁴, R. Schicker ⁹⁴, F. Schlepper ⁹⁴, A. Schmah⁹⁷, C. Schmidt ⁹⁷, H.R. Schmidt⁹³, M.O. Schmidt ⁹³, M. Schmidt⁹³, N.V. Schmidt ⁹⁸⁷, A.R. Schmier ⁹¹²¹, R. Schotter ¹²⁸, A. Schröter ⁹³⁹, J. Schukraft ⁹³³, K. Schweda ⁹⁷, G. Scioli ⁹²⁶, E. Scomparin ⁵⁶, J.E. Seger ⁹¹⁵, Y. Sekiguchi¹²³, D. Sekihata ⁹¹²³, M. Selina ⁸⁴, I. Selyuzhenkov ⁹⁷, S. Senyukov ⁹¹²⁸, J.J. Seo ^{94,58}, D. Serebryakov ⁹¹⁴², L. Šerkšnytė ⁹⁵, A. Sevcenco ⁶³, T.J. Shaba ⁶⁸, A. Shabetai ⁹¹⁰³, R. Shahoyan³³, A. Shangaraev $^{\circ}$ ¹⁴², A. Sharma 90 , B. Sharma $^{\circ}$ ⁹¹, D. Sharma $^{\circ}$ ⁴⁷, H. Sharma $^{\circ}$ ⁵⁴, M. Sharma $^{\circ}$ ⁹¹, S. Sharma 6 ⁷⁶, S. Sharma 6 ⁹¹, U. Sharma 6 ⁹¹, A. Shatat 6 ¹³⁰, O. Sheibani¹¹⁵, K. Shigaki 6 ⁹², M. Shimomura⁷⁷, J. Shin¹², S. Shirinkin ¹⁴², Q. Shou ⁴⁰, Y. Sibiriak ¹⁴², S. Siddhanta ⁵², T. Siemiarczuk © ⁷⁹, T.F. Silva © ¹¹⁰, D. Silvermyr © ⁷⁵, T. Simantathammakul¹⁰⁵, R. Simeonov © ³⁷, B. Singh⁹¹, B. Singh © ⁹⁵, K. Singh © ⁴⁸, R. Singh © ⁸⁰, R. Singh © ⁹¹, R. Singh © ⁴⁸, S. Singh © ¹⁶, V.K. Singh © ¹³⁴, V. Singhal © ¹³⁴, T. Sinha © ⁹⁹, B. Sitar © ¹³, M. Sitta © ^{132,56}, T.B. Skaali²⁰, G. Skorodumovs © ⁹⁴, M. Slupecki ⁶⁴⁴, N. Smirnov ⁶¹³⁹, R.J.M. Snellings ⁶⁵⁹, E.H. Solheim ⁶²⁰, J. Song ⁶¹⁷, C. Sonnabend ⁶^{33,97}, F. Soramel ²⁸, A.B. Soto-hernandez ⁸⁸, R. Spijkers ⁸⁴, I. Sputowska ¹⁰⁷, J. Staa ⁷⁵, J. Stachel ⁹⁴, I. Stan 663 , P.J. Steffanic 121 , S.F. Stiefelmaier 994 , D. Stocco 103 , I. Storehaug 20 , P. Stratmann 137 , S. Strazzi ©²⁶, A. Sturniolo ©^{31,53}, C.P. Stylianidis⁸⁴, A.A.P. Suaide ©¹¹⁰, C. Suire ©¹³⁰, M. Sukhanov ©¹⁴², S. Strazzi e ¹⁰, A. Sturniolo ¹¹², C.P. Styliandis¹⁵, A.A.P. Staide ¹⁰⁰, C. Suire ¹⁰⁰, M. Sukhanov ¹¹², M. Suljic ³³, R. Sultanov ¹⁴², V. Sumberia ⁹¹, S. Sumowidagdo ⁸², S. Swain⁶¹, I. Szarka ¹³, M. Szymkowski ¹³⁵, S.F. Taghavi ⁹⁵, G. Taillepied ⁹⁷, J. Takahashi ⁹¹¹, G.J. Tambave ⁸⁰, S. Tang ⁶, Z. Tang ⁹¹¹⁹, J.D. Tapia Takaki ⁹¹¹⁷, N. Tapus¹²⁵, L.A. Tarasovicova ⁹¹³⁷, M.G. Tarzila ⁶⁴⁶, G.F. Tassielli ⁶³², A. Tauro ⁹³³, G. Tejeda Muñoz ⁶⁴⁵, A. Telesca ⁹³³, L. Terlizzi ⁹²⁵, C. Terrevoli ⁹¹¹⁵, S. Thakur ⁶⁴, D. Thomas ⁹¹⁰⁸, A. Tikhonov ⁹¹⁴², N. Tiltmann ^{933,137}, A.R. Timmins ⁹¹¹⁵, M. Tkacik¹⁰⁶, T. Tkacik ⁹¹⁰⁶, A. Toia ⁶⁴, R. Tokumoto⁹², K. Tomohiro⁹², N. Topilskaya ⁶¹⁴², M. Toppi ⁴⁹, T. Tork ¹³⁰, P.V. Torres⁶⁵, V.V. Torres (10) 103, A.G. Torres Ramos (10) 32, A. Trifiró (10) 31,53, A.S. Triolo (10) 33,31,53, S. Tripathy (10) 51, T. Tripathy ⁶⁴⁷, S. Trogolo ⁶³³, V. Trubnikov ⁶³, W.H. Trzaska ⁶¹¹⁶, T.P. Trzcinski ⁶¹³⁵, A. Tumkin ⁶¹⁴², R. Turrisi ⁶⁵⁴, T.S. Tveter ⁶²⁰, K. Ullaland ⁶²¹, B. Ulukutlu ⁶⁹⁵, A. Uras ⁶¹²⁷, G.L. Usai ⁶²³, M. Vala³⁸, N. Valle ⁶²², L.V.R. van Doremalen⁵⁹, M. van Leeuwen ⁶⁸⁴, C.A. van Veen ⁶⁹⁴, R.J.G. van Weelden ⁶⁸⁴, P. Vande Vyvre ⁶³³, D. Varga ⁶¹³⁸, Z. Varga ⁶¹³⁸, M. Vasileiou ⁶⁷⁸, A. Vasiliev ⁶¹⁴², O. Vázquez Doce ⁶⁴⁹ O. Vazquez Rueda 115, V. Vechernin 142, E. Vercellin 25, S. Vergara Limón45, R. Verma47, L. Vermunt 97, R. Vértesi 138, M. Verweij 59, L. Vickovic³⁴, Z. Vilakazi¹²², O. Villalobos Baillie ¹⁰⁰, A. Villani ²⁴, A. Vinogradov ^[6] ¹⁴², T. Virgili ^[6] ²⁹, M.M.O. Virta ^[6] ¹¹⁶, V. Vislavicius⁷⁵, A. Vodopyanov ^[6] ¹⁴³, B. Volkel ^[6] ³³, M.A. Völkl ⁹⁴, K. Voloshin¹⁴², S.A. Voloshin ⁹¹³⁶, G. Volpe ⁹³², B. von Haller ⁹³³, I. Vorobyev ⁹⁵, N. Vozniuk ¹⁴², J. Vrláková ³⁸, J. Wan⁴⁰, C. Wang ⁴⁰, D. Wang⁴⁰, Y. Wang ⁴⁰, Y. Wang ⁶, A. Wegrzynek \textcircled{O}^{33} , F.T. Weiglhofer³⁹, S.C. Wenzel \textcircled{O}^{33} , J.P. Wessels \textcircled{O}^{137} , S.L. Weyhmiller \textcircled{O}^{139} , J. Wiechula \textcircled{O}^{64} , J. Wikne \textcircled{O}^{20} , G. Wilk \textcircled{O}^{79} , J. Wilkinson \textcircled{O}^{97} , G.A. Willems \textcircled{O}^{137} , B. Windelband \textcircled{O}^{94} , M. Winn \textcircled{O}^{129} , J.R. Wright \textcircled{O}^{108} , W. Wu⁴⁰, Y. Wu \textcircled{O}^{119} , R. Xu \textcircled{O}^{6} , A. Yadav \textcircled{O}^{43} , A.K. Yadav \textcircled{O}^{134} ,

S. Yalcin ©⁷², Y. Yamaguchi ©⁹², S. Yang²¹, S. Yano ©⁹², Z. Yin ©⁶, I.-K. Yoo ©¹⁷, J.H. Yoon ©⁵⁸, H. Yu¹², S. Yuan²¹, A. Yuncu ©⁹⁴, V. Zaccolo ©²⁴, C. Zampolli ©³³, F. Zanone ©⁹⁴, N. Zardoshti ©³³, A. Zarochentsev ©¹⁴², P. Závada ©⁶², N. Zaviyalov¹⁴², M. Zhalov ©¹⁴², B. Zhang ©⁶, C. Zhang ©¹²⁹,

L. Zhang ^{© 40}, S. Zhang ^{© 40}, X. Zhang ^{© 6}, Y. Zhang ¹¹⁹, Z. Zhang ^{© 6}, M. Zhao ^{© 10}, V. Zherebchevskii ^{© 142}, Y. Zhi¹⁰, D. Zhou ^{© 6}, Y. Zhou ^{© 83}, J. Zhu ^{© 97,6}, Y. Zhu⁶, S.C. Zugravel ^{© 56}, N. Zurlo ^{© 133,55}

Affiliation Notes

^I Also at: Max-Planck-Institut für Physik, Munich, Germany

^{II} Also at: Italian National Agency for New Technologies, Energy and Sustainable Economic Development (ENEA), Bologna, Italy

^{III} Also at: Dipartimento DET del Politecnico di Torino, Turin, Italy

^{IV} Also at: Department of Applied Physics, Aligarh Muslim University, Aligarh, India

^V Also at: Institute of Theoretical Physics, University of Wroclaw, Poland

^{VI} Also at: An institution covered by a cooperation agreement with CERN

Collaboration Institutes

¹ A.I. Alikhanyan National Science Laboratory (Yerevan Physics Institute) Foundation, Yerevan, Armenia

² AGH University of Krakow, Cracow, Poland

³ Bogolyubov Institute for Theoretical Physics, National Academy of Sciences of Ukraine, Kiev, Ukraine

⁴ Bose Institute, Department of Physics and Centre for Astroparticle Physics and Space Science (CAPSS), Kolkata, India

⁵ California Polytechnic State University, San Luis Obispo, California, United States

⁶ Central China Normal University, Wuhan, China

⁷ Centro de Aplicaciones Tecnológicas y Desarrollo Nuclear (CEADEN), Havana, Cuba

⁸ Centro de Investigación y de Estudios Avanzados (CINVESTAV), Mexico City and Mérida, Mexico

⁹ Chicago State University, Chicago, Illinois, United States

¹⁰ China Institute of Atomic Energy, Beijing, China

¹¹ China University of Geosciences, Wuhan, China

¹² Chungbuk National University, Cheongju, Republic of Korea

¹³ Comenius University Bratislava, Faculty of Mathematics, Physics and Informatics, Bratislava, Slovak Republic

¹⁴ COMSATS University Islamabad, Islamabad, Pakistan

¹⁵ Creighton University, Omaha, Nebraska, United States

¹⁶ Department of Physics, Aligarh Muslim University, Aligarh, India

¹⁷ Department of Physics, Pusan National University, Pusan, Republic of Korea

¹⁸ Department of Physics, Sejong University, Seoul, Republic of Korea

¹⁹ Department of Physics, University of California, Berkeley, California, United States

²⁰ Department of Physics, University of Oslo, Oslo, Norway

²¹ Department of Physics and Technology, University of Bergen, Bergen, Norway

²² Dipartimento di Fisica, Università di Pavia, Pavia, Italy

²³ Dipartimento di Fisica dell'Università and Sezione INFN, Cagliari, Italy

²⁴ Dipartimento di Fisica dell'Università and Sezione INFN, Trieste, Italy

²⁵ Dipartimento di Fisica dell'Università and Sezione INFN, Turin, Italy

²⁶ Dipartimento di Fisica e Astronomia dell'Università and Sezione INFN, Bologna, Italy

²⁷ Dipartimento di Fisica e Astronomia dell'Università and Sezione INFN, Catania, Italy

²⁸ Dipartimento di Fisica e Astronomia dell'Università and Sezione INFN, Padova, Italy

²⁹ Dipartimento di Fisica 'E.R. Caianiello' dell'Università and Gruppo Collegato INFN, Salerno, Italy

³⁰ Dipartimento DISAT del Politecnico and Sezione INFN, Turin, Italy

³¹ Dipartimento di Scienze MIFT, Università di Messina, Messina, Italy

³² Dipartimento Interateneo di Fisica 'M. Merlin' and Sezione INFN, Bari, Italy

³³ European Organization for Nuclear Research (CERN), Geneva, Switzerland

³⁴ Faculty of Electrical Engineering, Mechanical Engineering and Naval Architecture, University of Split, Split, Croatia

³⁵ Faculty of Engineering and Science, Western Norway University of Applied Sciences, Bergen, Norway

³⁶ Faculty of Nuclear Sciences and Physical Engineering, Czech Technical University in Prague, Prague, Czech Republic

- ³⁷ Faculty of Physics, Sofia University, Sofia, Bulgaria
- ³⁸ Faculty of Science, P.J. Šafárik University, Košice, Slovak Republic
- ³⁹ Frankfurt Institute for Advanced Studies, Johann Wolfgang Goethe-Universität Frankfurt, Frankfurt, Germany
- ⁴⁰ Fudan University, Shanghai, China
- ⁴¹ Gangneung-Wonju National University, Gangneung, Republic of Korea
- ⁴² Gauhati University, Department of Physics, Guwahati, India

⁴³ Helmholtz-Institut für Strahlen- und Kernphysik, Rheinische Friedrich-Wilhelms-Universität Bonn, Bonn, Germany

- ⁴⁴ Helsinki Institute of Physics (HIP), Helsinki, Finland
- ⁴⁵ High Energy Physics Group, Universidad Autónoma de Puebla, Puebla, Mexico
- ⁴⁶ Horia Hulubei National Institute of Physics and Nuclear Engineering, Bucharest, Romania

⁴⁷ Indian Institute of Technology Bombay (IIT), Mumbai, India

- ⁴⁸ Indian Institute of Technology Indore, Indore, India
- ⁴⁹ INFN, Laboratori Nazionali di Frascati, Frascati, Italy
- ⁵⁰ INFN, Sezione di Bari, Bari, Italy
- ⁵¹ INFN, Sezione di Bologna, Bologna, Italy
- ⁵² INFN, Sezione di Cagliari, Cagliari, Italy
- ⁵³ INFN, Sezione di Catania, Catania, Italy
- ⁵⁴ INFN, Sezione di Padova, Padova, Italy
- ⁵⁵ INFN, Sezione di Pavia, Pavia, Italy
- ⁵⁶ INFN, Sezione di Torino, Turin, Italy
- ⁵⁷ INFN, Sezione di Trieste, Trieste, Italy
- ⁵⁸ Inha University, Incheon, Republic of Korea
- ⁵⁹ Institute for Gravitational and Subatomic Physics (GRASP), Utrecht University/Nikhef, Utrecht, Netherlands
- ⁶⁰ Institute of Experimental Physics, Slovak Academy of Sciences, Košice, Slovak Republic
- ⁶¹ Institute of Physics, Homi Bhabha National Institute, Bhubaneswar, India
- ⁶² Institute of Physics of the Czech Academy of Sciences, Prague, Czech Republic
- ⁶³ Institute of Space Science (ISS), Bucharest, Romania
- ⁶⁴ Institut für Kernphysik, Johann Wolfgang Goethe-Universität Frankfurt, Frankfurt, Germany
- ⁶⁵ Instituto de Ciencias Nucleares, Universidad Nacional Autónoma de México, Mexico City, Mexico
- ⁶⁶ Instituto de Física, Universidade Federal do Rio Grande do Sul (UFRGS), Porto Alegre, Brazil
- ⁶⁷ Instituto de Física, Universidad Nacional Autónoma de México, Mexico City, Mexico
- ⁶⁸ iThemba LABS, National Research Foundation, Somerset West, South Africa
- ⁶⁹ Jeonbuk National University, Jeonju, Republic of Korea
- ⁷⁰ Johann-Wolfgang-Goethe Universität Frankfurt Institut für Informatik, Fachbereich Informatik und

Mathematik, Frankfurt, Germany

- ⁷¹ Korea Institute of Science and Technology Information, Daejeon, Republic of Korea
- ⁷² KTO Karatay University, Konya, Turkey
- ⁷³ Laboratoire de Physique Subatomique et de Cosmologie, Université Grenoble-Alpes, CNRS-IN2P3, Grenoble,
 France
- ⁷⁴ Lawrence Berkeley National Laboratory, Berkeley, California, United States
- ⁷⁵ Lund University Department of Physics, Division of Particle Physics, Lund, Sweden
- ⁷⁶ Nagasaki Institute of Applied Science, Nagasaki, Japan
- ⁷⁷ Nara Women's University (NWU), Nara, Japan
- ⁷⁸ National and Kapodistrian University of Athens, School of Science, Department of Physics, Athens, Greece
- ⁷⁹ National Centre for Nuclear Research, Warsaw, Poland
- ⁸⁰ National Institute of Science Education and Research, Homi Bhabha National Institute, Jatni, India
- ⁸¹ National Nuclear Research Center, Baku, Azerbaijan
- ⁸² National Research and Innovation Agency BRIN, Jakarta, Indonesia
- ⁸³ Niels Bohr Institute, University of Copenhagen, Copenhagen, Denmark
- ⁸⁴ Nikhef, National institute for subatomic physics, Amsterdam, Netherlands
- ⁸⁵ Nuclear Physics Group, STFC Daresbury Laboratory, Daresbury, United Kingdom
- ⁸⁶ Nuclear Physics Institute of the Czech Academy of Sciences, Husinec-Řež, Czech Republic
- ⁸⁷ Oak Ridge National Laboratory, Oak Ridge, Tennessee, United States

⁸⁸ Ohio State University, Columbus, Ohio, United States ⁸⁹ Physics department, Faculty of science, University of Zagreb, Zagreb, Croatia ⁹⁰ Physics Department, Panjab University, Chandigarh, India ⁹¹ Physics Department, University of Jammu, Jammu, India ⁹² Physics Program and International Institute for Sustainability with Knotted Chiral Meta Matter (SKCM2), Hiroshima University, Hiroshima, Japan ⁹³ Physikalisches Institut, Eberhard-Karls-Universität Tübingen, Tübingen, Germany ⁹⁴ Physikalisches Institut, Ruprecht-Karls-Universität Heidelberg, Heidelberg, Germany ⁹⁵ Physik Department, Technische Universität München, Munich, Germany ⁹⁶ Politecnico di Bari and Sezione INFN, Bari, Italy ⁹⁷ Research Division and ExtreMe Matter Institute EMMI, GSI Helmholtzzentrum für Schwerionenforschung GmbH, Darmstadt, Germany ⁹⁸ Saga University, Saga, Japan ⁹⁹ Saha Institute of Nuclear Physics, Homi Bhabha National Institute, Kolkata, India ¹⁰⁰ School of Physics and Astronomy, University of Birmingham, Birmingham, United Kingdom ¹⁰¹ Sección Física, Departamento de Ciencias, Pontificia Universidad Católica del Perú, Lima, Peru ¹⁰² Stefan Meyer Institut für Subatomare Physik (SMI), Vienna, Austria ¹⁰³ SUBATECH, IMT Atlantique, Nantes Université, CNRS-IN2P3, Nantes, France ¹⁰⁴ Sungkyunkwan University, Suwon City, Republic of Korea ¹⁰⁵ Suranaree University of Technology, Nakhon Ratchasima, Thailand ¹⁰⁶ Technical University of Košice, Košice, Slovak Republic ¹⁰⁷ The Henryk Niewodniczanski Institute of Nuclear Physics, Polish Academy of Sciences, Cracow, Poland ¹⁰⁸ The University of Texas at Austin, Austin, Texas, United States ¹⁰⁹ Universidad Autónoma de Sinaloa, Culiacán, Mexico ¹¹⁰ Universidade de São Paulo (USP), São Paulo, Brazil ¹¹¹ Universidade Estadual de Campinas (UNICAMP), Campinas, Brazil ¹¹² Universidade Federal do ABC, Santo Andre, Brazil ¹¹³ University of Cape Town, Cape Town, South Africa ¹¹⁴ University of Derby, Derby, United Kingdom ¹¹⁵ University of Houston, Houston, Texas, United States ¹¹⁶ University of Jyväskylä, Jyväskylä, Finland ¹¹⁷ University of Kansas, Lawrence, Kansas, United States

¹¹⁸ University of Liverpool, Liverpool, United Kingdom

¹¹⁹ University of Science and Technology of China, Hefei, China

¹²⁰ University of South-Eastern Norway, Kongsberg, Norway

¹²¹ University of Tennessee, Knoxville, Tennessee, United States

¹²² University of the Witwatersrand, Johannesburg, South Africa

¹²³ University of Tokyo, Tokyo, Japan

¹²⁴ University of Tsukuba, Tsukuba, Japan

¹²⁵ University Politehnica of Bucharest, Bucharest, Romania

¹²⁶ Université Clermont Auvergne, CNRS/IN2P3, LPC, Clermont-Ferrand, France

¹²⁷ Université de Lyon, CNRS/IN2P3, Institut de Physique des 2 Infinis de Lyon, Lyon, France

¹²⁸ Université de Strasbourg, CNRS, IPHC UMR 7178, F-67000 Strasbourg, France, Strasbourg, France

¹²⁹ Université Paris-Saclay, Centre d'Etudes de Saclay (CEA), IRFU, Départment de Physique Nucléaire (DPhN), Saclay, France

¹³⁰ Université Paris-Saclay, CNRS/IN2P3, IJCLab, Orsay, France

¹³¹ Università degli Studi di Foggia, Foggia, Italy

¹³² Università del Piemonte Orientale, Vercelli, Italy

¹³³ Università di Brescia, Brescia, Italy

¹³⁴ Variable Energy Cyclotron Centre, Homi Bhabha National Institute, Kolkata, India

¹³⁵ Warsaw University of Technology, Warsaw, Poland

¹³⁶ Wayne State University, Detroit, Michigan, United States

¹³⁷ Westfälische Wilhelms-Universität Münster, Institut für Kernphysik, Münster, Germany

¹³⁸ Wigner Research Centre for Physics, Budapest, Hungary

¹³⁹ Yale University, New Haven, Connecticut, United States

¹⁴⁰ Yonsei University, Seoul, Republic of Korea

- ¹⁴¹ Zentrum für Technologie und Transfer (ZTT), Worms, Germany
 ¹⁴² Affiliated with an institute covered by a cooperation agreement with CERN
 ¹⁴³ Affiliated with an international laboratory covered by a cooperation agreement with CERN.